

Key Performance Indicator

Revenue

92.31M✓

vs Last Year: 26.42M (+249.46%)

Profit

13.02M✓

vs Last Year: 3.88M (+235.58%)

Profit Margin

14.1%!

vs Last Year: 14.7% (-3.97%)

Orders

861.13K✓

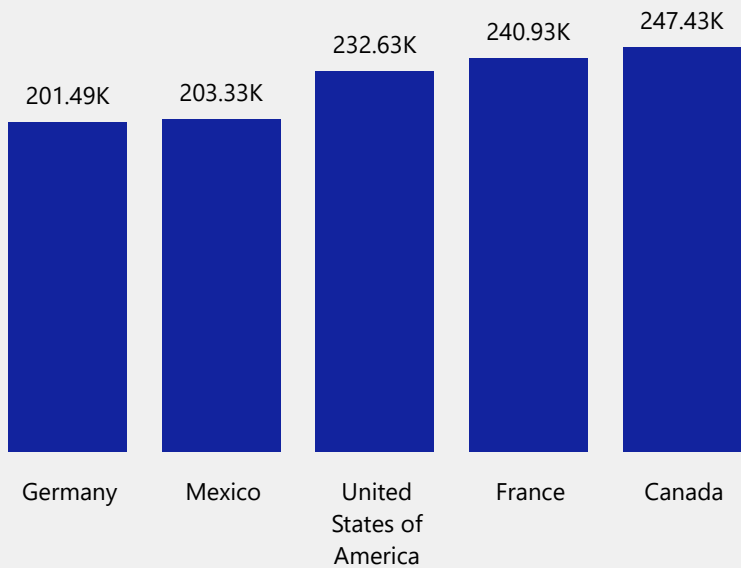
vs Last Year: 264.67K (+225.36%)

Discount Offered

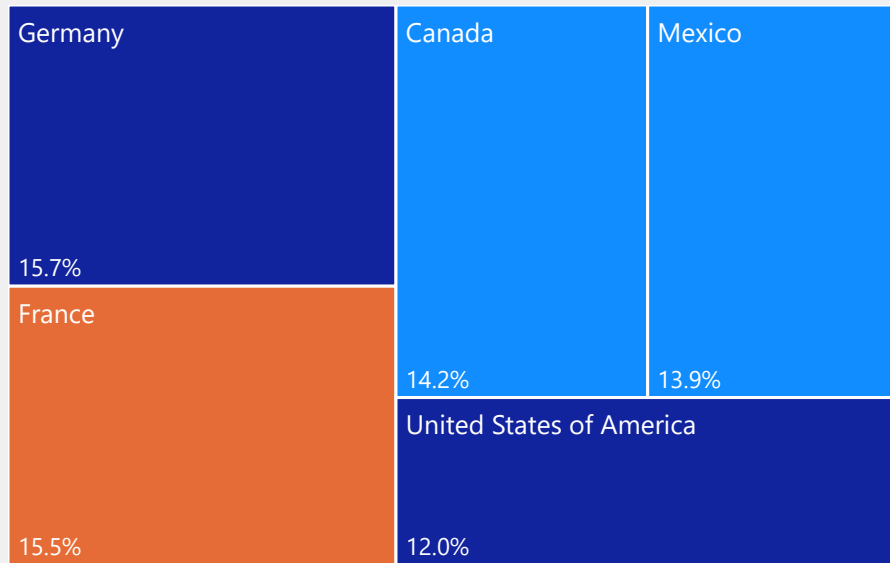
7.06M✓

vs Last Year: 2.15M (+229.04%)

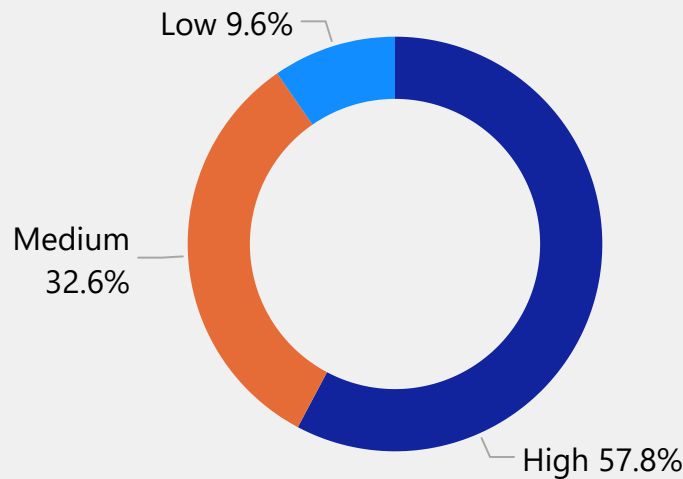
Orders by Country



Profit Margin by Country



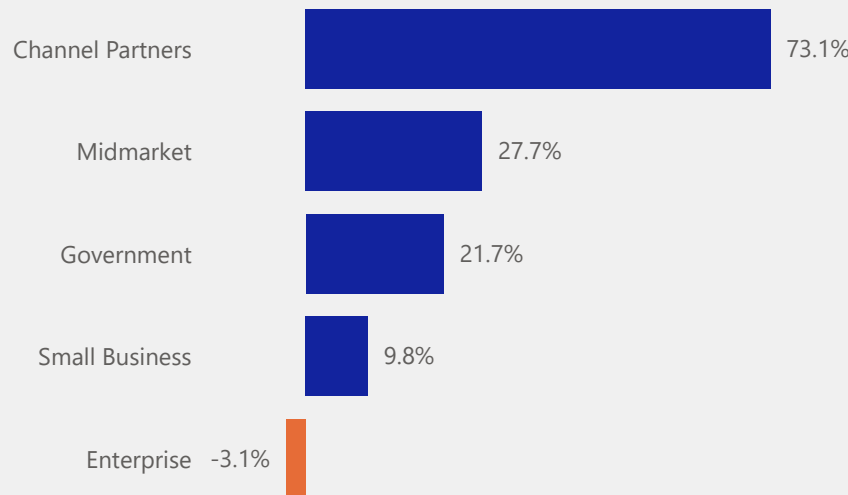
Discount Distributed



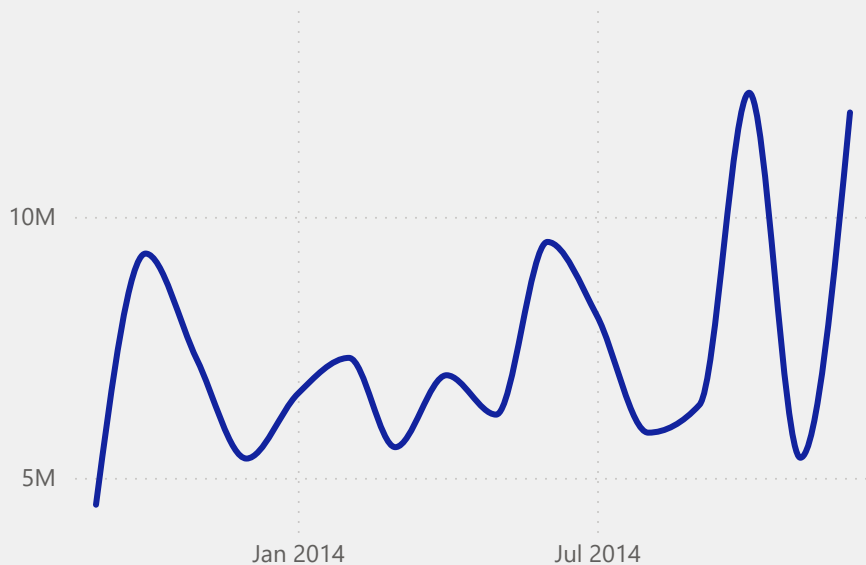
Profit Margin by Segment

Segment	Profit Margin
Channel Partners	73.1%
Amarilla	72.4%
Carretera	73.7%
Montana	73.5%
Paseo	73.0%
Velo	73.4%
VTT	73.1%
Enterprise	-3.1%
Amarilla	-3.6%
Carretera	-7.0%
Montana	-1.2%
Paseo	-1.6%
Velo	-2.4%
VTT	-4.3%
Government	21.7%
Amarilla	22.2%
Carretera	23.0%
Total	14.2%

Profit Margin by Segment



Revenue by Year & Month



Top 3 Product by Revenue

