

Myles Amos

Professor Richard Tillies

March 2, 2025

CSC-118-001A

Lab: UIKit Survey

Settings



1) **Label:** Displays text for information.

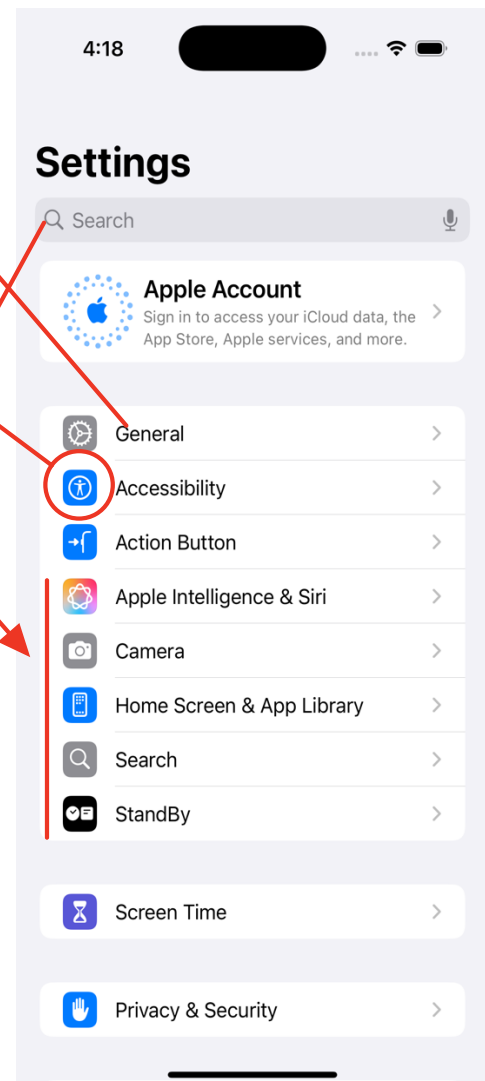

2) **Image View:** Displays static images/icons.

3) **Table View:** Lists data in rows.

4) **Navigation Bar:** Contains navigation controls.



5) **Tab Bar:** Provides quick access to sections.



Settings Controls



- 1) **Button:** The Sign In button allows you to sign in to your account.

a) 

- 2) **Segmented Control:** This control allows users to choose between a set of options by tapping one of the segments.

a) **Example:** In Display & Brightness, there is a segmented control for choosing between Light and Dark mode.

- 3) **Text Field:** A text field allows users to input text or data.

a) **Example:** In **Wi-Fi**, when you select a network and need to enter a password, the password field is a text field.

- 4) **Slider:** A slider allows users to adjust a value within a defined range.

a) **Example:** In Display & Brightness, the Brightness slider lets you adjust the screen's brightness.

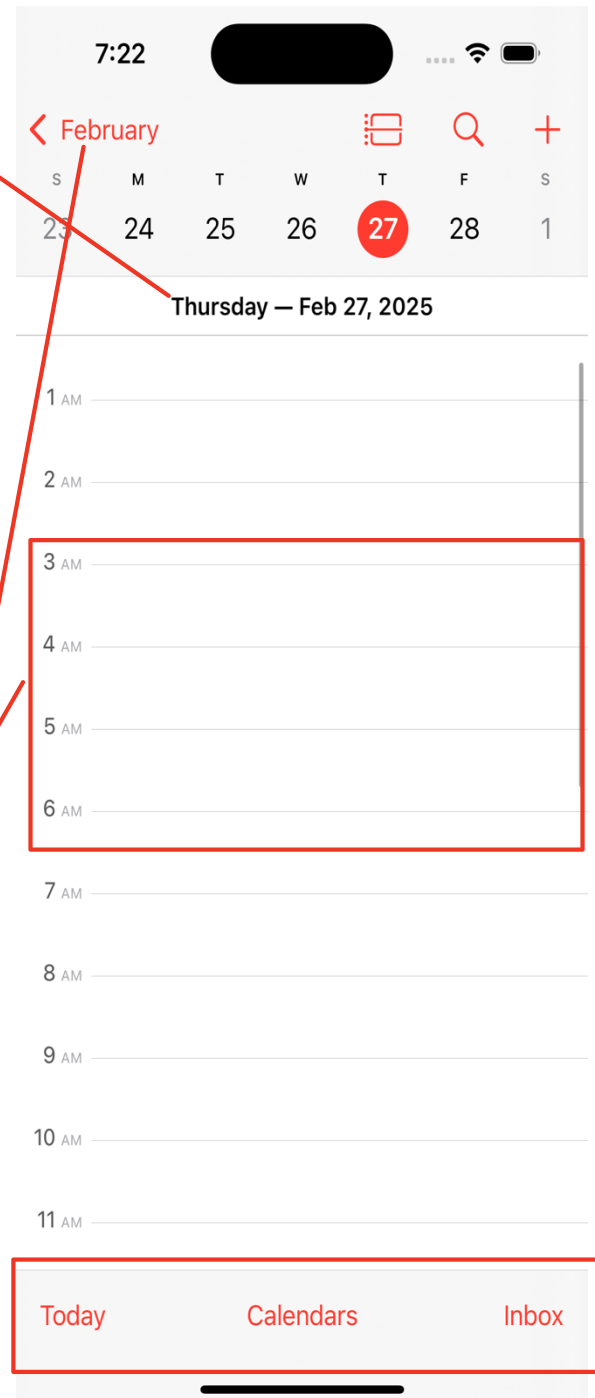


- 5) **Switch:** A switch control is a toggle that can either be on or off.

a) 

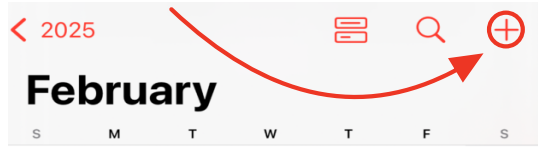
Calendar

- 1) **Label:** In the Calendar app, the title at the top of the screen that shows the current month (e.g., "February 2025") is a Label.
- 2) **Image View:** Example: The "Today" button at the bottom, or any holiday/event icon that appears on specific days, could be considered an Image View.
- 3) **Text View:** The "Search" bar where you can search for events, reminders, or contacts.
- 4) **Table View:** In the List view of events (accessible through the menu), you'll see a list of upcoming events.
- 5) **Navigation Bar:** When you open the Calendar app, the navigation bar shows the current month and year (e.g., "February") and may include a "<" button if you navigate into a specific event or year.



Calendar Controls

- 1) **Button:** The "Add" button to create a new event.




a)

- 2) **Segmented Control:** In the **View Options**, you can toggle between **Day**, **Week**, **Month**, or **Year** views. This is typically a segmented control.




a)

- 3) **Text Field:** The "Search" bar where you can search for events, reminders, or contacts.



a)



- 4) **Switch:** The "Show All Day Events" toggle or similar switches for enabling/disabling calendar features.

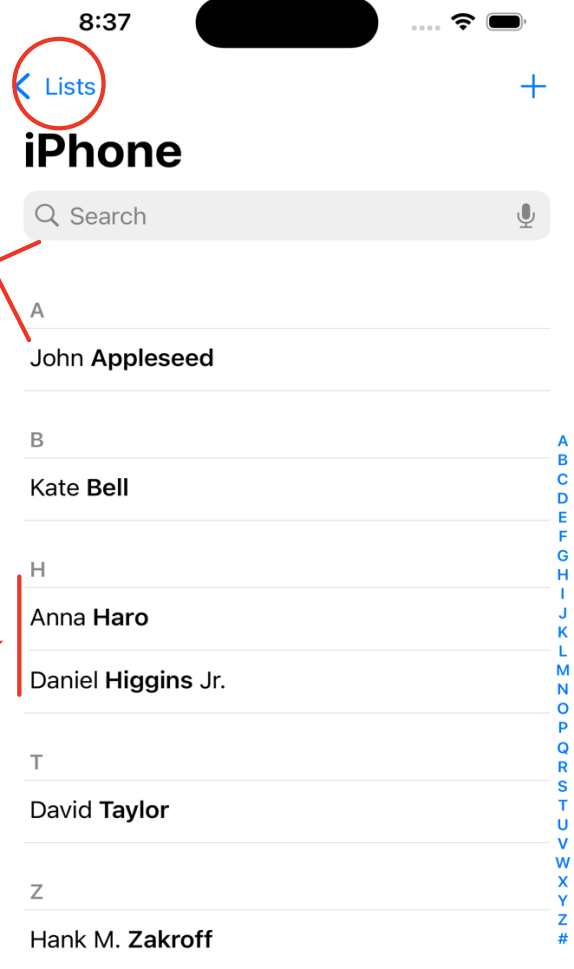


a)

Contacts



- 1) **Label:** The contact name at the top of a contact's profile page
- 2) **Image View:** The **profile picture** of a contact.
 - a) 
- 3) **Text View:** The "Search" bar where you can search for people's name.
- 4) **Table View:** The list of contacts you see when you open the Contacts app is a Table View.
- 5) **Navigation Bar:** The navigation bar at the top of the screen when you're viewing the contact list. 




Contacts Controls



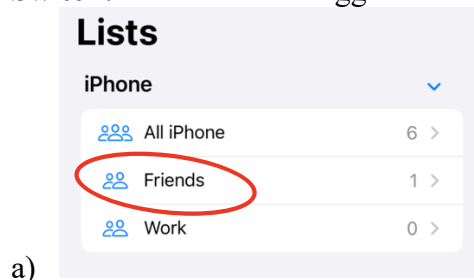
- 1) **Button:** The "Add Contact" button at the top of the Contacts screen



- 2) **Text Field:** The "Search" field at the top of the Contacts app where you can search for contacts.




- 3) **Switch:** The "Friends" toggle in the Contacts app is a Switch.




News

- 1) **Label**- The headline of a news article
- 2) **Image View**- The **image thumbnail** for each article.
- 3) **Text View**- The Search Bar ("Channels, Topics, & Stories")
- 4) **Table View**- The **list of articles** in the News app
- 5) **Navigation Bar**- The **navigation bar** shows the title of the current section you're in (e.g., "Today, News+, etc.").

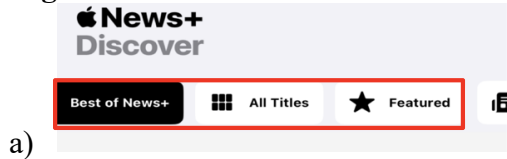


News Control

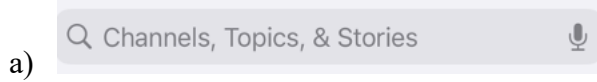
- 1) **Button:** The **Edit** button is considered a Button.



- 2) **Segmented Control:** The "Tabs" at the top of the app



- 3) **Text Field:** The "Search" field in the News app where you can search for articles.



- 4) **Switch:** The "Apple News Today" toggle in the **Settings**

