

541K

111K

17K

13K

81K

48K

28K

4035

2937

1118

727

Totale tamponi

Totale contagiati

Totale guariti

Totale deceduti

Contagi attuali

Isolamento

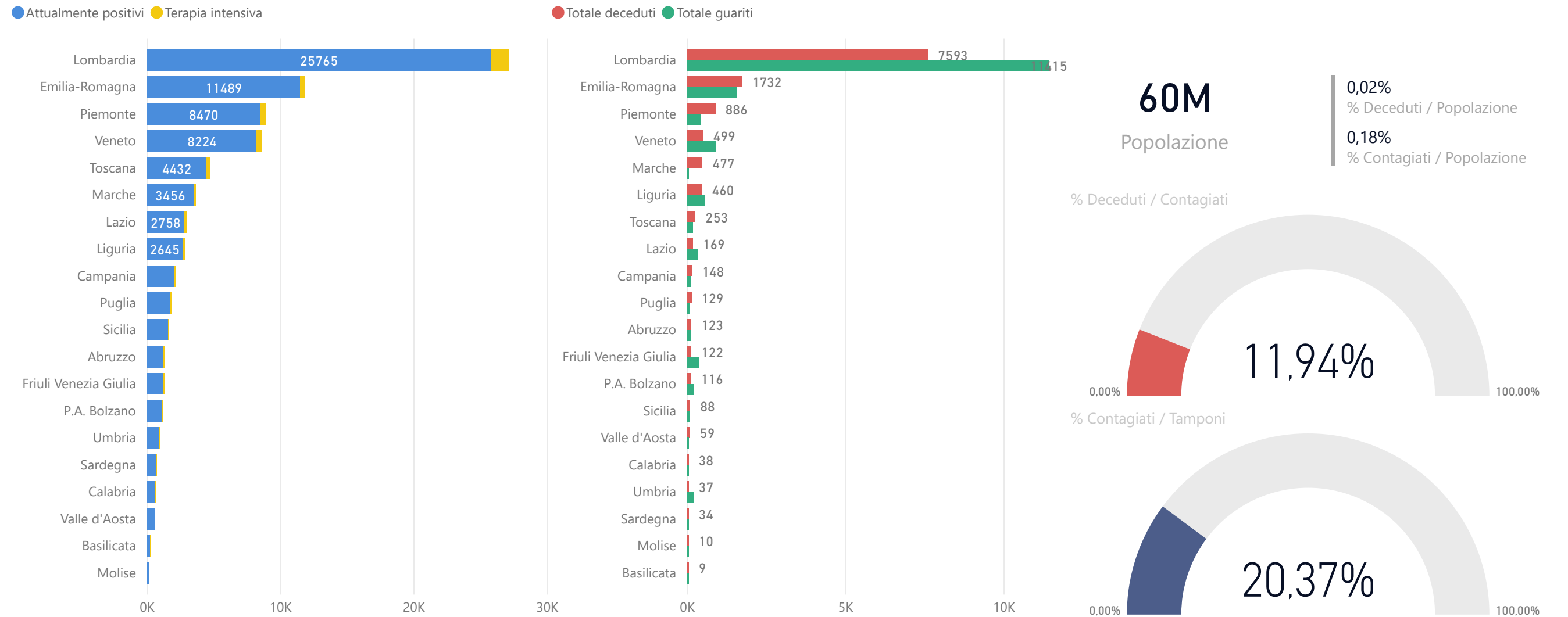
Ricoverati

Terapia intensiva

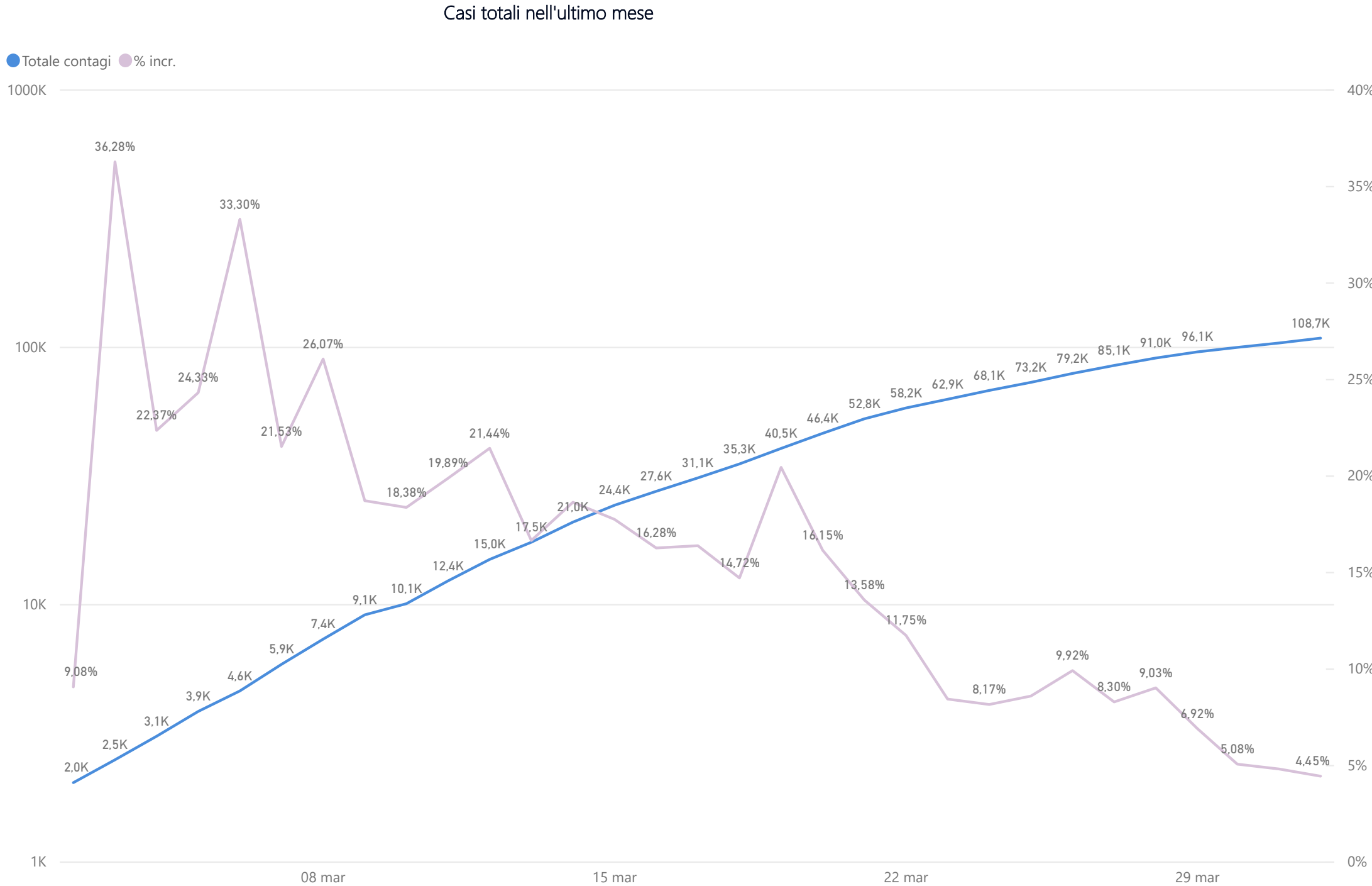
Contagi oggi

Guariti oggi

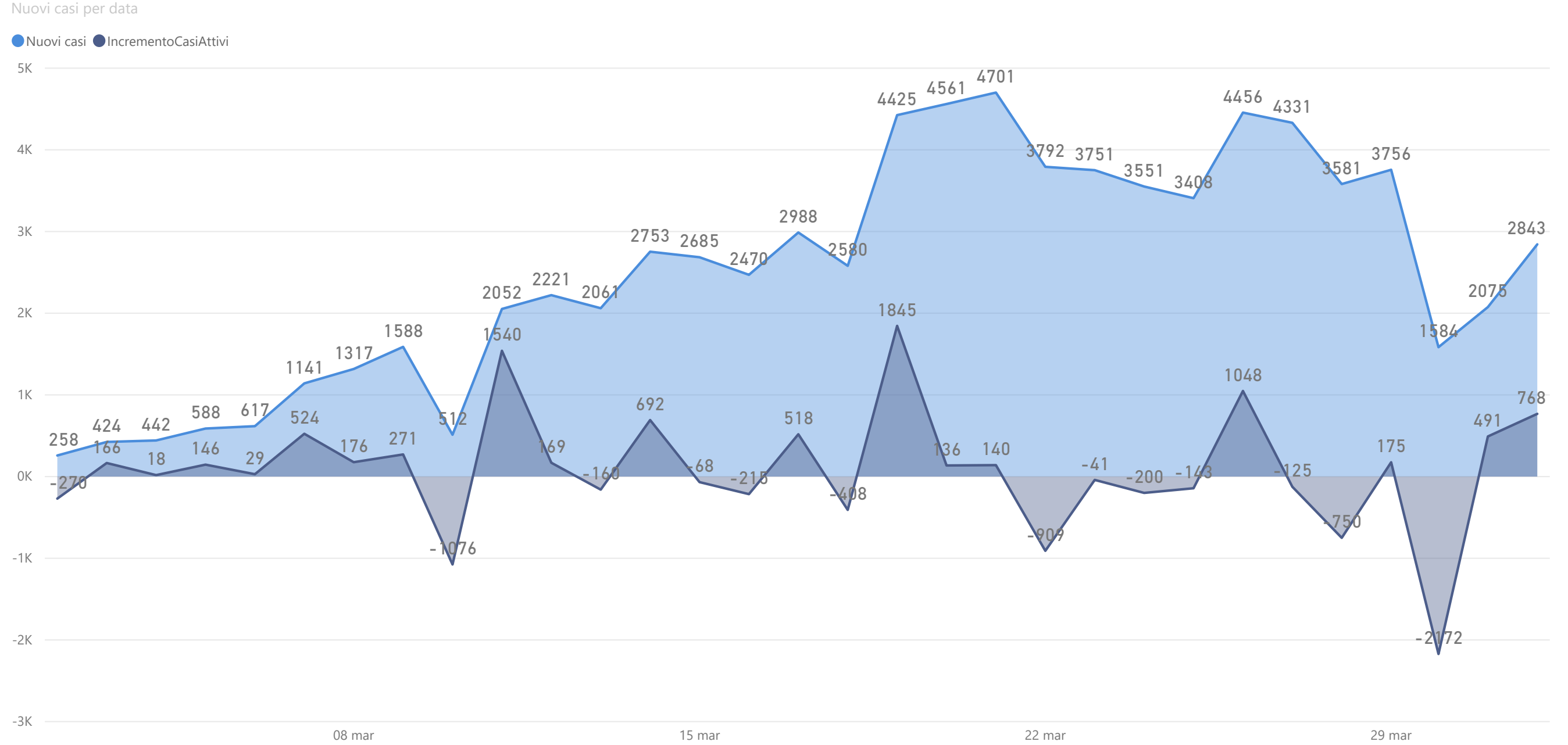
Deceduti oggi



Date	% incr.	incr.	Totale
02/03/2020	9,08%	347	2036
03/03/2020	36,28%	462	2498
04/03/2020	22,37%	586	3084
05/03/2020	24,33%	767	3851
06/03/2020	33,30%	775	4626
07/03/2020	21,53%	1243	5869
08/03/2020	26,07%	1483	7352
09/03/2020	18,72%	1797	9139
10/03/2020	18,38%	958	10097
11/03/2020	19,89%	2288	12385
12/03/2020	21,44%	2621	15006
13/03/2020	16,66%	2491	17497
14/03/2020	18,65%	3454	20951
15/03/2020	17,76%	3418	24369
16/03/2020	16,28%	3233	27602
17/03/2020	16,39%	3519	31121
18/03/2020	14,72%	4137	35258
19/03/2020	20,45%	5254	40512
20/03/2020	16,15%	5867	46379
21/03/2020	13,58%	6417	52796
22/03/2020	11,75%	5388	58184
23/03/2020	8,45%	4720	62904
24/03/2020	8,17%	5162	68066
25/03/2020	8,60%	5098	73164
26/03/2020	9,92%	6078	79242
27/03/2020	8,30%	5865	85107
28/03/2020	9,03%	5860	90967
29/03/2020	6,92%	5128	96095
30/03/2020	5,08%	3962	100057
31/03/2020	4,83%	3989	104046
01/04/2020	4,45%	4658	108704



02/03/2020 - 01/04/2020



Date

Last

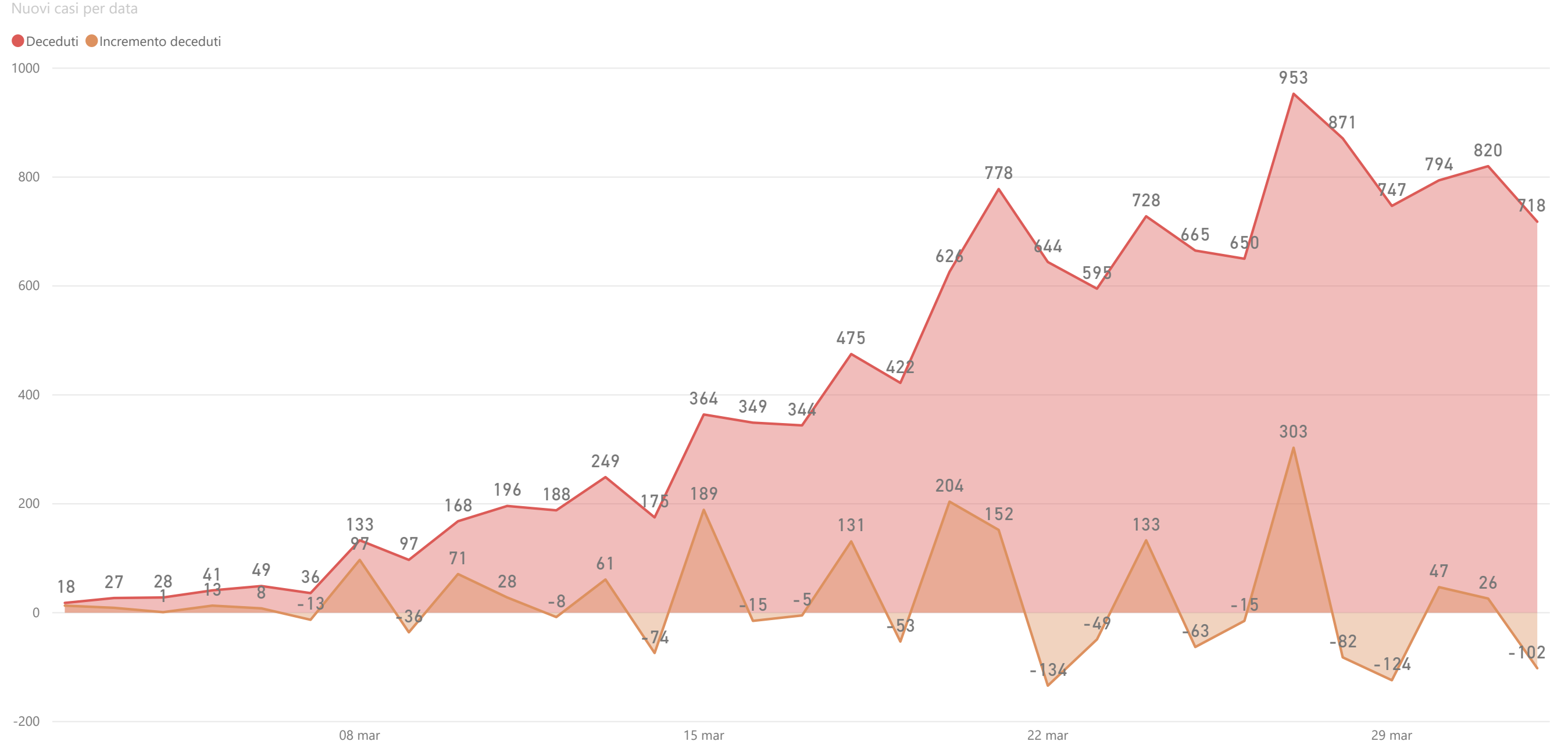
1

Months

Regione

All

02/03/2020 - 01/04/2020



Date

Last

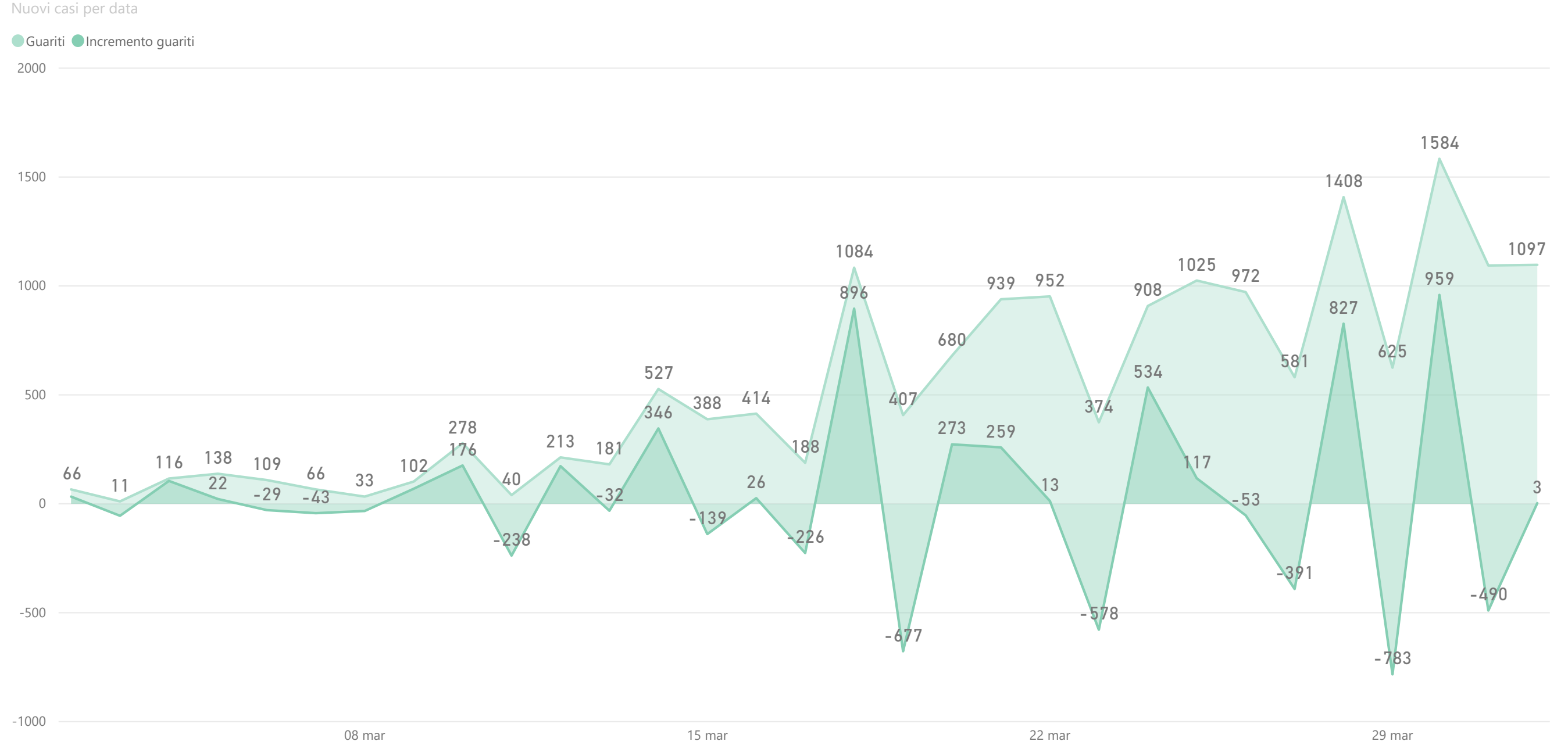
1

Months

Regione

All

02/03/2020 - 01/04/2020



2937

Contagi oggi

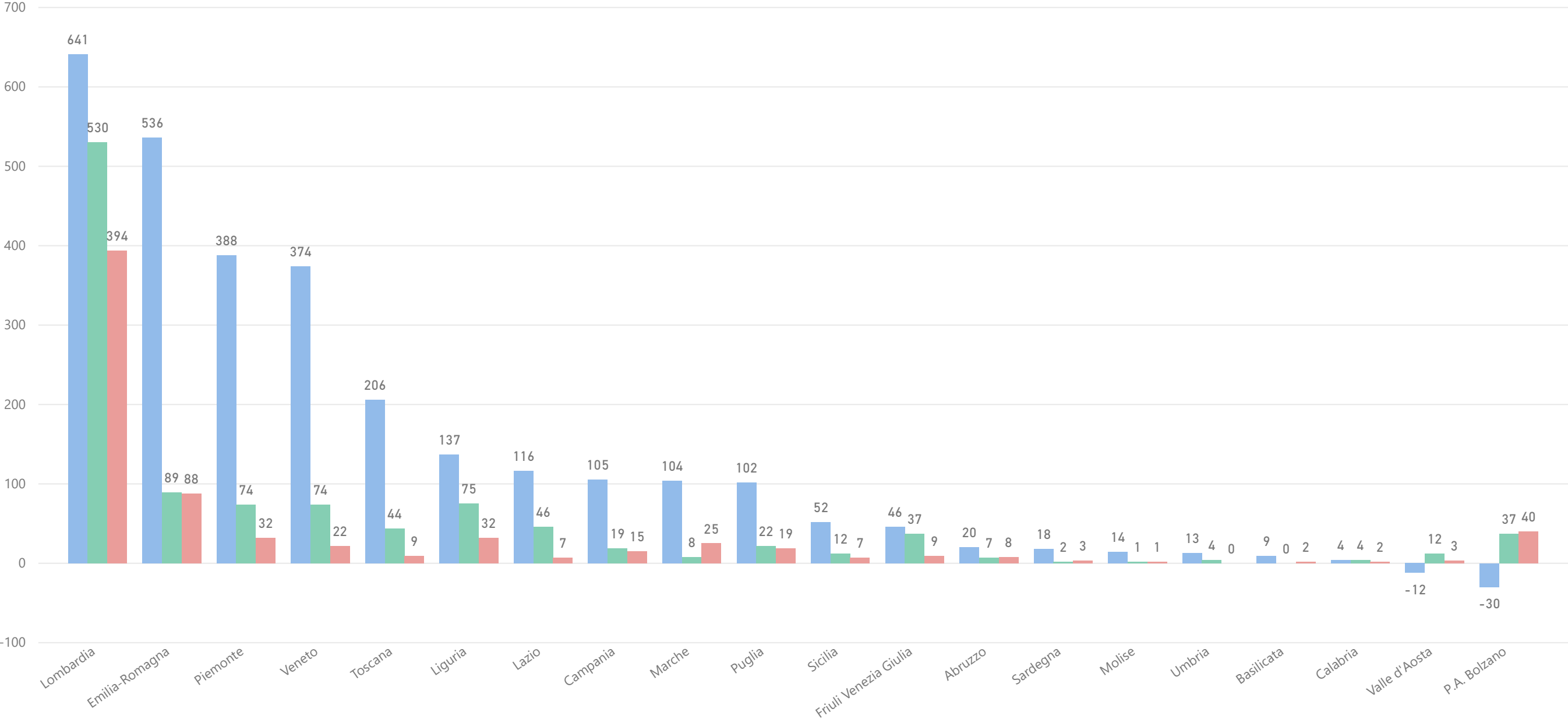
1118

Guariti oggi

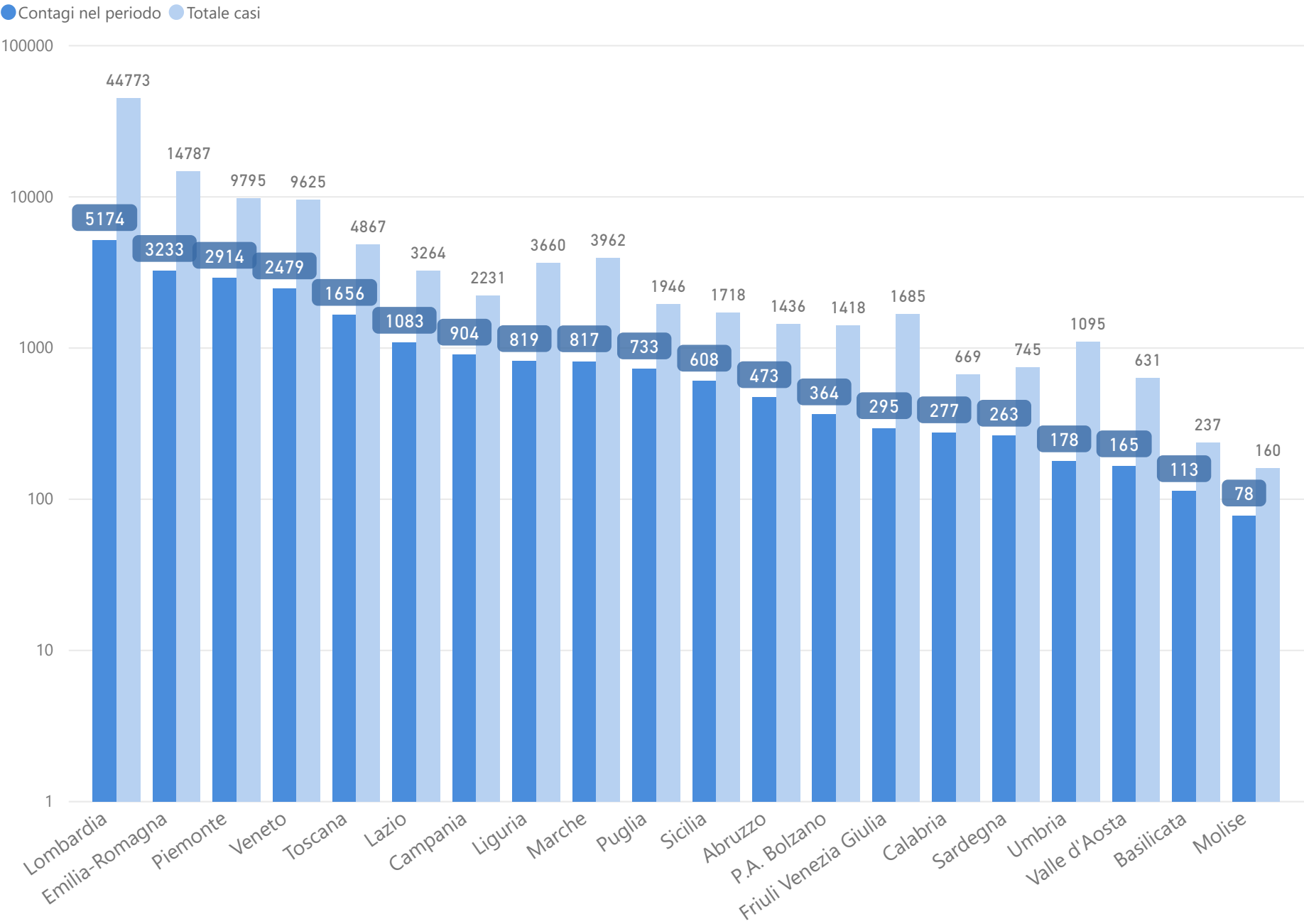
727

Deceduti oggi

Nuovi contagi Guariti Deceduti



Regioni - numero di contagi dell'ultima settimana



Valore mediano giornaliero della % di incr. dei contagi nel periodo

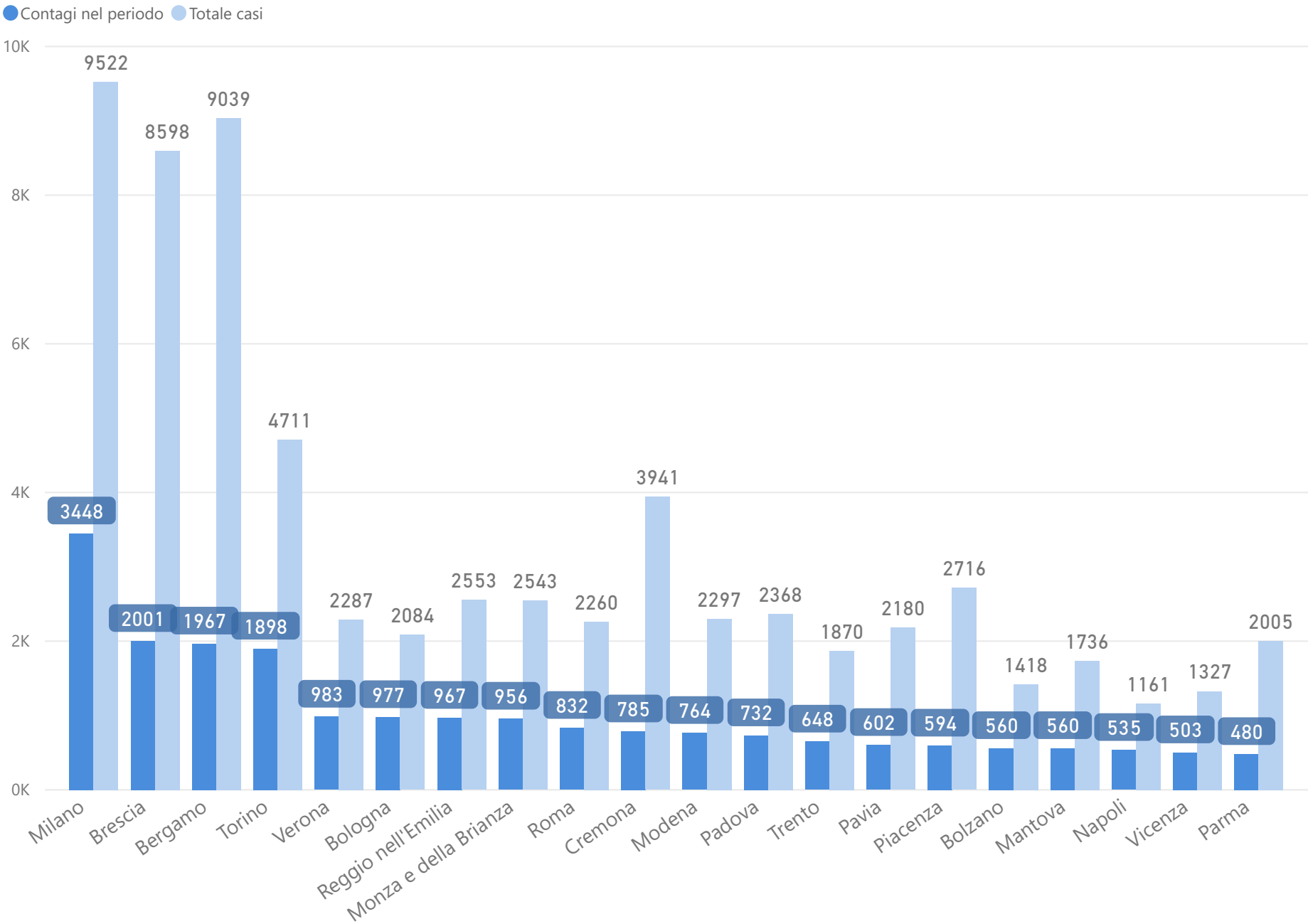
Regione	% incr.	Settimana	Totale	CPM
<div></div> Basilicata	9,90%	113	237	201
<div></div> Calabria	9,61%	277	669	142
<div></div> Campania	8,67%	904	2231	156
<div></div> P.A. Bolzano	8,38%	364	1418	339
<div></div> Puglia	7,53%	733	1946	182
<div></div> Lazio	7,43%	1083	3264	184
<div></div> Valle d'Aosta	7,01%	165	631	1313
<div></div> Abruzzo	6,98%	473	1436	361
<div></div> Molise	6,94%	78	160	255
<div></div> Sicilia	6,88%	608	1718	122
<div></div> Toscana	6,57%	1656	4867	444
<div></div> Piemonte	6,52%	2914	9795	669
<div></div> Sardegna	6,45%	263	745	160
<div></div> Liguria	5,83%	819	3660	528
<div></div> Friuli Venezia Giulia	5,78%	295	1685	243
<div></div> Emilia-Romagna	5,61%	3233	14787	725
<div></div> Umbria	5,28%	178	1095	202
<div></div> Veneto	5,12%	2479	9625	505
<div></div> Lombardia	3,88%	5174	44773	514
<div></div> Marche	3,69%	817	3962	536

Regioni - top 12 per numero di contagi nelle ultime 4 settimane (% incremento contagi rispetto al totale del giorno)

Regione	Abruzzo		Campania		Emilia-Romagna		Lazio		Liguria		Lombardia		Marche		Piemonte		Puglia		Sicilia		Toscana		Veneto	
Date	% incr.	Casi	% incr.	Casi	% incr.	Casi	% incr.	Casi	% incr.	Casi	% incr.	Casi	% incr.	Casi	% incr.	Casi	% incr.	Casi	% incr.	Casi	% incr.	Casi	% incr.	Casi
05/03/2020	12,50%	8	31,11%	45	22,06%	698	31,82%	44	7,14%	28	19,15%	2251	32,26%	124	24,07%	108	35,71%	14	0,00%	18	37,70%	61	11,55%	407
06/03/2020	11,11%	9	21,05%	57	19,77%	870	18,52%	54	12,50%	32	13,82%	2612	22,01%	159	24,48%	143	17,65%	17	25,00%	24	22,78%	79	16,60%	488
07/03/2020	18,18%	11	6,56%	61	13,86%	1010	28,95%	76	37,25%	51	23,63%	3420	23,19%	207	30,92%	207	34,62%	26	31,43%	35	30,09%	113	10,13%	543
08/03/2020	35,29%	17	39,60%	101	14,41%	1180	12,64%	87	34,62%	78	18,36%	4189	23,90%	272	42,50%	360	35,00%	40	33,96%	53	31,93%	166	18,96%	670
09/03/2020	43,33%	30	15,83%	120	14,86%	1386	14,71%	102	28,44%	109	23,40%	5469	15,79%	323	0,00%	350	20,00%	50	1,85%	54	20,19%	208	9,95%	744
10/03/2020	21,05%	38	5,51%	127	9,59%	1533	12,07%	116	22,70%	141	5,56%	5791	18,02%	394	22,74%	453	15,25%	59	12,90%	62	21,21%	264	13,08%	856
11/03/2020	0,00%	38	17,53%	154	11,85%	1739	22,67%	150	27,32%	194	20,45%	7280	17,75%	479	9,58%	501	23,38%	77	25,30%	83	17,50%	320	16,32%	1023
12/03/2020	54,76%	84	13,97%	179	10,68%	1947	25,00%	200	29,20%	274	16,56%	8725	19,09%	592	13,62%	580	25,96%	104	27,83%	115	12,09%	364	26,08%	1384
13/03/2020	5,62%	89	18,64%	220	13,96%	2263	27,80%	277	20,58%	345	11,15%	9820	18,34%	725	30,95%	840	19,38%	129	11,54%	130	22,55%	470	13,23%	1595
14/03/2020	20,54%	112	19,12%	272	14,41%	2644	22,41%	357	25,49%	463	15,96%	11685	19,35%	899	3,78%	873	22,29%	166	16,67%	156	25,40%	630	17,66%	1937
15/03/2020	18,25%	137	18,32%	333	14,52%	3093	18,12%	436	17,17%	559	11,96%	13272	20,65%	1133	21,42%	1111	27,83%	230	17,02%	188	19,33%	781	10,82%	2172
16/03/2020	22,16%	176	16,75%	400	12,18%	3522	16,63%	523	16,19%	667	9,40%	14649	8,78%	1242	26,72%	1516	0,00%	230	11,74%	213	9,82%	866	12,17%	2473
17/03/2020	23,14%	229	13,04%	460	10,40%	3931	13,84%	607	14,27%	778	9,69%	16220	9,41%	1371	20,08%	1897	32,35%	340	10,13%	237	17,76%	1053	8,54%	2704
18/03/2020	12,93%	263	0,00%	460	13,13%	4525	16,16%	724	12,29%	887	8,43%	17713	12,56%	1568	18,97%	2341	11,23%	383	15,96%	282	20,83%	1330	15,87%	3214
19/03/2020	31,69%	385	29,45%	652	13,21%	5214	12,03%	823	16,24%	1059	10,92%	19884	9,73%	1737	20,16%	2932	19,87%	478	17,06%	340	10,26%	1482	7,75%	3484
20/03/2020	14,25%	449	12,95%	749	12,63%	5968	18,35%	1008	13,27%	1221	10,69%	22264	12,32%	1981	15,28%	3461	17,73%	581	16,67%	408	17,35%	1793	13,57%	4031
21/03/2020	15,12%	529	11,26%	844	10,99%	6705	15,29%	1190	14,97%	1436	12,74%	25515	7,99%	2153	7,76%	3752	13,93%	675	16,73%	490	10,88%	2012	12,69%	4617
22/03/2020	9,88%	587	9,83%	936	11,25%	7555	13,96%	1383	13,75%	1665	6,22%	27206	11,07%	2421	15,11%	4420	14,12%	786	22,22%	630	11,64%	2277	9,86%	5122
23/03/2020	11,46%	663	8,77%	1026	11,48%	8535	10,19%	1540	13,46%	1924	5,41%	28761	5,76%	2569	9,07%	4861	13,25%	906	12,62%	721	7,48%	2461	6,96%	5505
24/03/2020	3,77%	689	6,81%	1101	7,77%	9254	10,88%	1728	9,07%	2116	6,33%	30703	6,10%	2736	11,86%	5515	9,85%	1005	14,78%	846	8,82%	2699	7,45%	5948
25/03/2020	15,25%	813	8,17%	1199	7,96%	10054	9,10%	1901	8,20%	2305	5,08%	32346	6,75%	2934	8,45%	6024	8,05%	1093	14,89%	994	9,19%	2972	7,67%	6442
26/03/2020	14,06%	946	8,47%	1310	7,05%	10816	9,30%	2096	10,21%	2567	7,29%	34889	5,78%	3114	7,81%	6534	7,53%	1182	14,60%	1164	7,87%	3226	7,11%	6935
27/03/2020	6,98%	1017	9,90%	1454	6,66%	11588	8,67%	2295	4,78%	2696	6,46%	37298	2,57%	3196	7,87%	7092	11,39%	1334	6,88%	1250	6,49%	3450	7,50%	7497
28/03/2020	10,24%	1133	8,67%	1592	6,42%	12383	8,38%	2505	4,46%	2822	5,37%	39415	5,25%	3373	7,55%	7671	8,50%	1458	8,02%	1359	9,61%	3817	5,46%	7930
29/03/2020	12,37%	1293	9,49%	1759	5,61%	13119	7,43%	2706	8,26%	3076	3,88%	41007	5,20%	3558	6,52%	8206	5,87%	1549	6,92%	1460	7,40%	4122	5,12%	8358
30/03/2020	3,87%	1345	9,89%	1952	3,04%	13531	7,14%	2914	4,38%	3217	2,74%	42161	3,42%	3684	5,81%	8712	9,52%	1712	6,11%	1555	6,57%	4412	4,20%	8724
31/03/2020	4,00%	1401	6,69%	2092	3,86%	14074	5,85%	3095	5,83%	3416	2,42%	43208	3,69%	3825	6,33%	9301	5,05%	1803	5,59%	1647	4,25%	4608	4,71%	9155
01/04/2020	2,44%	1436	6,23%	2231	4,82%	14787	5,18%	3264	6,67%	3660	3,50%	44773	3,46%	3962	5,04%	9795	7,35%	1946	4,13%	1718	5,32%	4867	4,88%	9625



Provinces - top 20 per numero di contagi nella settimana



Valore mediano giornaliero della % di incr. dei contagi nel periodo

Provincia	% incr.	Settimana	Totale
<div></div> Napoli	9,30%	535	1161
<div></div> Bologna	9,01%	977	2084
<div></div> Bolzano	8,38%	560	1418
<div></div> Torino	6,99%	1898	4711
<div></div> Reggio nell'Emilia	6,76%	967	2553
<div></div> Monza e della Brianza	6,62%	956	2543
<div></div> Verona	6,50%	983	2287
<div></div> Milano	6,42%	3448	9522
<div></div> Vicenza	6,41%	503	1327
<div></div> Roma	5,95%	832	2260
<div></div> Trento	5,78%	648	1870
<div></div> Modena	5,42%	764	2297
<div></div> Padova	5,41%	732	2368
<div></div> Pavia	4,55%	602	2180
<div></div> Mantova	4,26%	560	1736
<div></div> Brescia	4,18%	2001	8598
<div></div> Parma	3,59%	480	2005
<div></div> Piacenza	3,43%	594	2716
<div></div> Cremona	3,02%	785	3941
<div></div> Bergamo	2,61%	1967	9039

## Province - top 12 per numero di contagi nelle ultime 4 settimane (% incremento contagi rispetto al totale del giorno)

Provincia	Bergamo		Brescia		Cremona		Milano		Modena		Monza e dell...		Padova		Piacenza		Reggio nell'E...		Roma		Torino		Verona	
Date ▲	% incr.	Casi	% incr.	Casi	% incr.	Casi	% incr.	Casi	% incr.	Casi	% incr.	Casi	% incr.	Casi	% incr.	Casi	% incr.	Casi	% incr.	Casi	% incr.	Casi	% incr.	Casi
05/03/2020	21,23%	537	18,06%	155	17,98%	406	26,40%	197	8,89%	45	42,11%	19	7,43%	175	15,61%	378	35,48%	31	30,95%	42	42,11%	19	16,00%	25
06/03/2020	13,80%	623	14,84%	182	10,18%	452	26,22%	267	38,36%	73	5,00%	20	11,62%	198	11,27%	426	29,55%	44	14,29%	49	44,12%	34	40,48%	42
07/03/2020	18,13%	761	55,93%	413	19,57%	562	26,04%	361	10,98%	82	67,21%	61	8,33%	216	11,06%	479	8,33%	48	30,99%	71	38,18%	55	19,23%	52
08/03/2020	23,67%	997	17,56%	501	15,49%	665	11,08%	406	15,46%	97	0,00%	59	15,29%	255	9,28%	528	31,43%	70	7,79%	77	38,20%	89	17,46%	63
09/03/2020	19,92%	1245	32,21%	739	27,40%	916	19,76%	506	16,38%	116	7,81%	64	6,59%	273	12,29%	602	32,04%	103	15,38%	91	0,00%	87	13,70%	73
10/03/2020	15,42%	1472	6,46%	790	4,28%	957	14,53%	592	8,66%	127	1,54%	65	7,77%	296	4,90%	633	0,96%	104	0,00%	76	21,62%	111	23,96%	96
11/03/2020	18,90%	1815	41,52%	1351	9,80%	1061	36,00%	925	22,09%	163	23,53%	85	20,64%	373	4,67%	664	8,77%	114	23,23%	99	30,19%	159	12,73%	110
12/03/2020	15,03%	2136	15,46%	1598	18,51%	1302	19,28%	1146	14,21%	190	34,62%	130	15,03%	439	2,21%	679	7,32%	123	38,89%	162	14,97%	187	26,67%	150
13/03/2020	9,80%	2368	10,43%	1784	3,13%	1344	12,32%	1307	24,30%	251	9,09%	143	16,06%	523	4,37%	710	10,87%	138	25,69%	218	38,69%	305	28,57%	210
14/03/2020	17,32%	2864	15,93%	2122	14,12%	1565	15,73%	1551	17,97%	306	36,16%	224	14,40%	611	16,76%	853	9,80%	153	24,31%	288	0,00%	305	23,64%	275
15/03/2020	16,16%	3416	14,19%	2473	12,67%	1792	11,37%	1750	16,62%	367	31,50%	327	7,14%	658	15,71%	1012	17,30%	185	18,64%	354	15,04%	359	17,91%	335
16/03/2020	9,15%	3760	15,25%	2918	4,73%	1881	11,75%	1983	16,59%	440	5,49%	346	7,97%	715	5,68%	1073	23,24%	241	14,08%	412	33,76%	542	21,18%	425
17/03/2020	5,84%	3993	11,58%	3300	9,26%	2073	14,75%	2326	4,35%	460	7,98%	376	8,45%	781	10,88%	1204	19,40%	299	15,23%	486	27,64%	749	11,64%	481
18/03/2020	7,25%	4305	12,79%	3784	4,34%	2167	12,03%	2644	20,00%	575	6,23%	401	11,45%	882	10,15%	1340	27,78%	414	17,63%	590	28,12%	1042	23,16%	626
19/03/2020	7,32%	4645	10,90%	4247	5,21%	2286	19,34%	3278	13,27%	663	18,99%	495	4,55%	924	6,16%	1428	31,91%	608	12,98%	678	0,00%	1042	8,75%	686
20/03/2020	9,88%	5154	8,63%	4648	4,43%	2392	13,83%	3804	13,56%	767	39,34%	816	9,94%	1026	9,33%	1575	21,35%	773	10,20%	755	33,03%	1556	12,50%	784
21/03/2020	12,18%	5869	7,56%	5028	12,48%	2733	18,58%	4672	15,34%	906	24,72%	1084	11,17%	1155	6,97%	1693	20,88%	977	15,45%	893	7,38%	1680	17,82%	954
22/03/2020	5,58%	6216	5,44%	5317	5,60%	2895	8,32%	5096	10,30%	1010	2,17%	1108	9,55%	1277	4,08%	1765	16,28%	1167	14,87%	1049	15,54%	1989	8,80%	1046
23/03/2020	3,94%	6471	9,96%	5905	1,03%	2925	4,32%	5326	12,55%	1155	1,95%	1130	6,86%	1371	6,37%	1885	14,76%	1369	10,42%	1171	9,51%	2198	4,82%	1099
24/03/2020	3,82%	6728	6,24%	6298	4,44%	3061	6,58%	5701	14,70%	1354	22,28%	1454	6,35%	1464	4,85%	1981	4,73%	1437	9,01%	1287	11,94%	2496	10,50%	1228
25/03/2020	4,86%	7072	4,53%	6597	3,01%	3156	6,14%	6074	11,68%	1533	8,38%	1587	10,51%	1636	6,64%	2122	9,39%	1586	9,87%	1428	11,27%	2813	5,83%	1304
26/03/2020	5,18%	7458	4,82%	6931	6,35%	3370	12,25%	6922	8,53%	1676	9,31%	1750	7,93%	1777	4,11%	2213	6,60%	1698	8,87%	1567	9,49%	3108	6,99%	1402
27/03/2020	7,47%	8060	5,12%	7305	3,60%	3496	7,32%	7469	5,42%	1772	10,16%	1948	6,03%	1891	2,77%	2276	8,76%	1861	7,99%	1703	7,53%	3361	14,77%	1645
28/03/2020	3,46%	8349	4,86%	7678	3,02%	3605	4,03%	7783	7,80%	1922	6,62%	2086	5,87%	2009	4,77%	2390	6,76%	1996	7,40%	1839	8,12%	3658	6,21%	1754
29/03/2020	2,09%	8527	4,18%	8013	4,17%	3762	6,56%	8329	8,21%	2094	7,90%	2265	5,41%	2124	3,43%	2475	6,99%	2146	5,45%	1945	6,99%	3933	6,50%	1876
30/03/2020	1,58%	8664	2,44%	8213	0,69%	3788	4,00%	8676	2,01%	2137	4,11%	2362	2,93%	2188	1,63%	2516	2,81%	2208	5,95%	2068	5,23%	4150	5,35%	1982
31/03/2020	1,58%	8803	1,84%	8367	2,09%	3869	2,64%	8911	3,83%	2222	4,06%	2462	3,36%	2264	4,52%	2635	4,29%	2307	5,40%	2186	6,85%	4455	6,16%	2112
01/04/2020	2,61%	9039	2,69%	8598	1,83%	3941	6,42%	9522	3,27%	2297	3,19%	2543	4,39%	2368	2,98%	2716	9,64%	2553	3,27%	2260	5,43%	4711	7,65%	2287