

# Kimia Farma Sales Performance 2020 -2023



Total Net Profit by Province



Select date range

City

Province

Branch Name

	Branch Name	City	Province	Net Profit
1.	Kimia Farma - Klinik-Aptek-Laboratorium	Subang	Jawa Barat	Rp1,049,409,689
2.	Kimia Farma - Aptek	Subang	Jawa Barat	Rp1,003,733,396
3.	Kimia Farma - Klinik-Aptek-Laboratorium	Garut	Jawa Barat	Rp941,377,935
4.	Kimia Farma - Klinik & Aptek	Sukabumi	Jawa Barat	Rp834,711,082
5.	Kimia Farma - Aptek	Garut	Jawa Barat	Rp822,464,127
6.	Kimia Farma - Klinik-Aptek-Laboratorium	Semarang	Jawa Tengah	Rp806,605,967
7.	Kimia Farma - Aptek	Ciamis	Jawa Barat	Rp772,886,387
8.	Kimia Farma - Klinik & Aptek	Purwakarta	Jawa Barat	Rp759,708,923
9.	Kimia Farma - Aptek	Tasikmalaya	Jawa Barat	Rp735,900,135
10.	Kimia Farma - Klinik-Aptek-Laboratorium	Purwakarta	Jawa Barat	Rp714,784,481
11.	Kimia Farma - Aptek	Semarang	Jawa Tengah	Rp713,170,470
12.	Kimia Farma - Aptek	Purwakarta	Jawa Barat	Rp665,778,702
13.	Kimia Farma - Aptek	Sukabumi	Jawa Barat	Rp635,890,840
14.	Kimia Farma - Klinik-Aptek-Laboratorium	Ciamis	Jawa Barat	Rp617,008,130

Total Net Profit  
Rp72.56B

Average Net Profit  
Rp107.91K

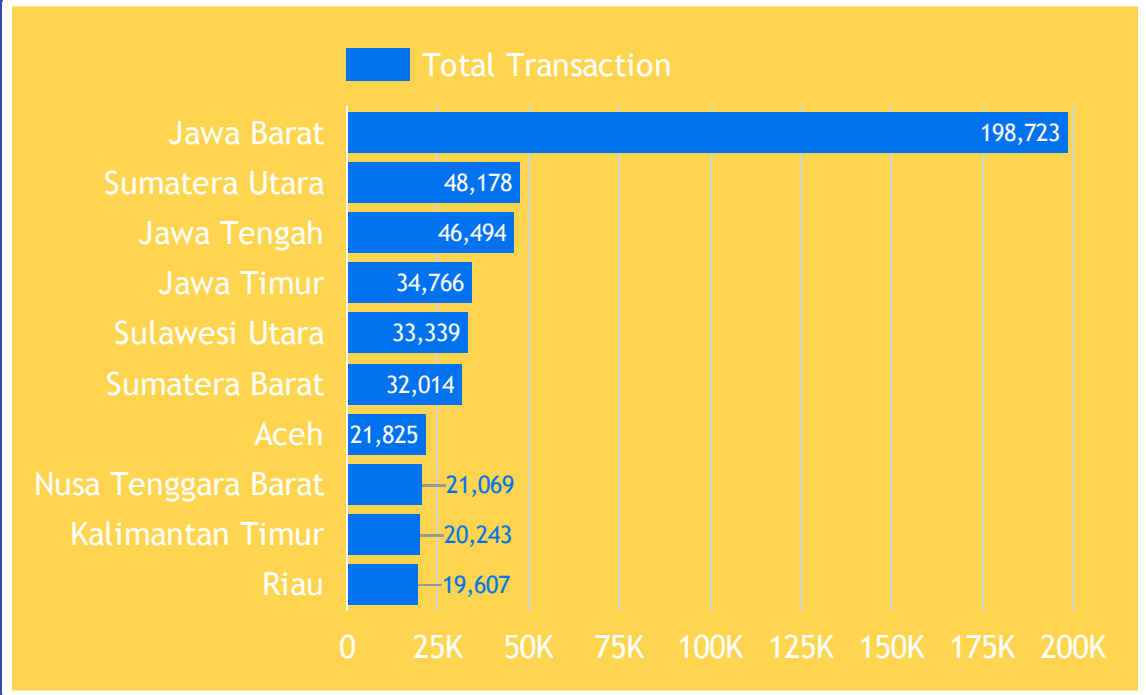
Total Net Sales  
Rp321.17B

Average Net Sales  
Rp477.61K

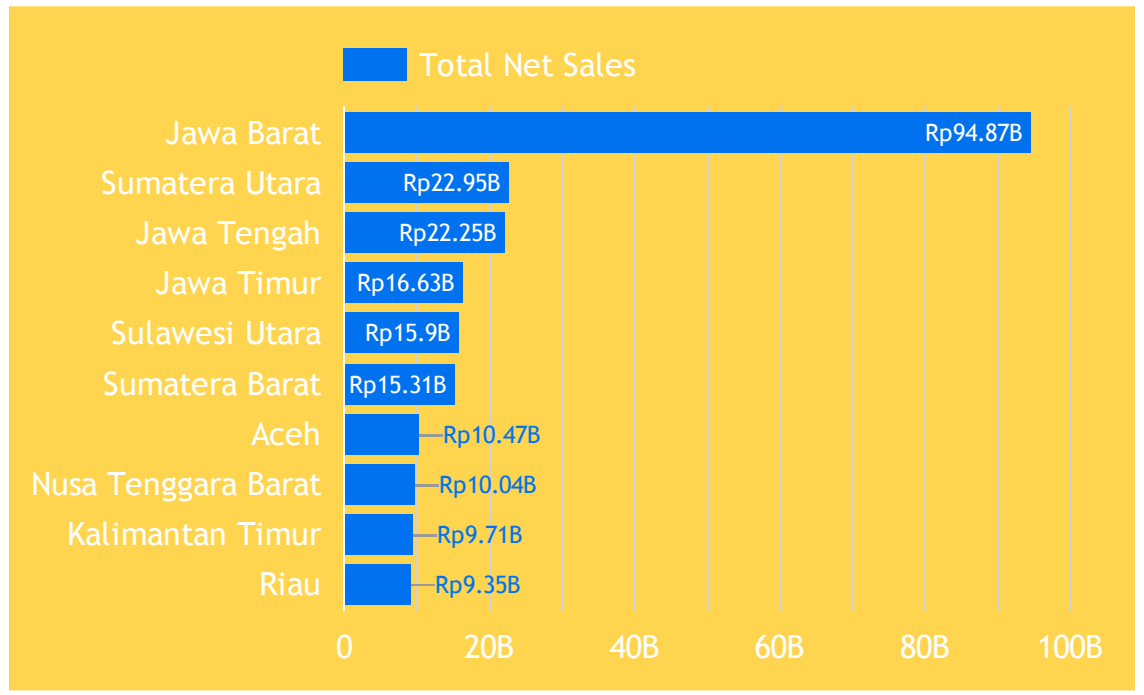
Total Sold  
672.5K

Total Transaction  
672.5K

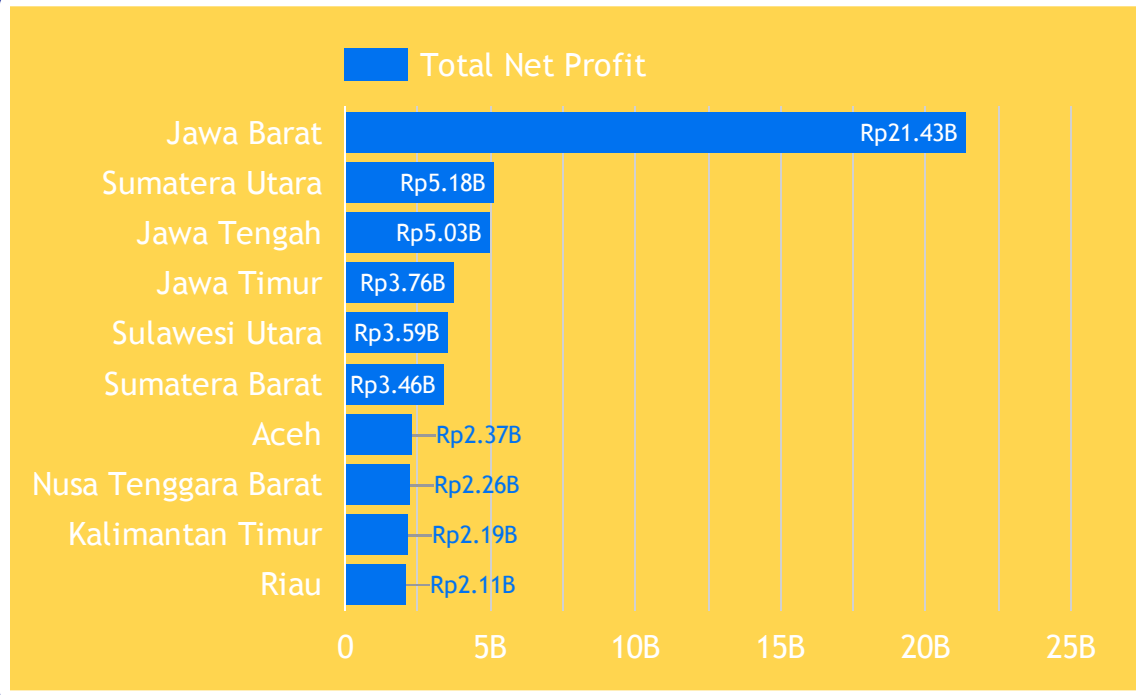
Top 10 Total Transaction by Province



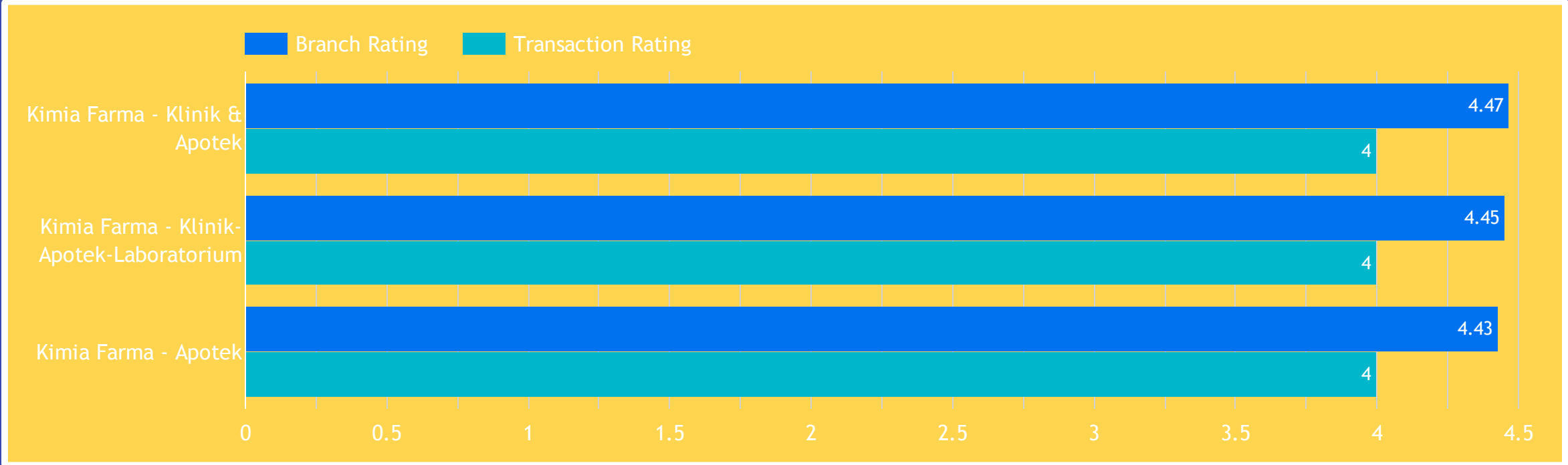
Top 10 Total Net Sales by Province



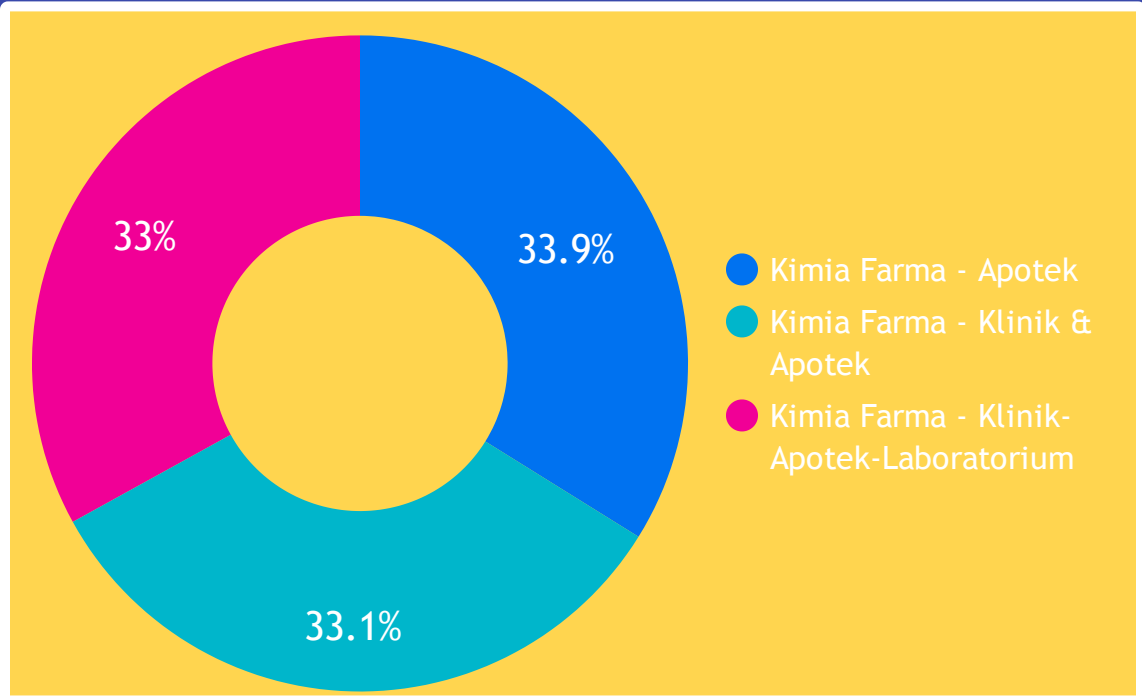
Top 10 Total Net Profit by Province



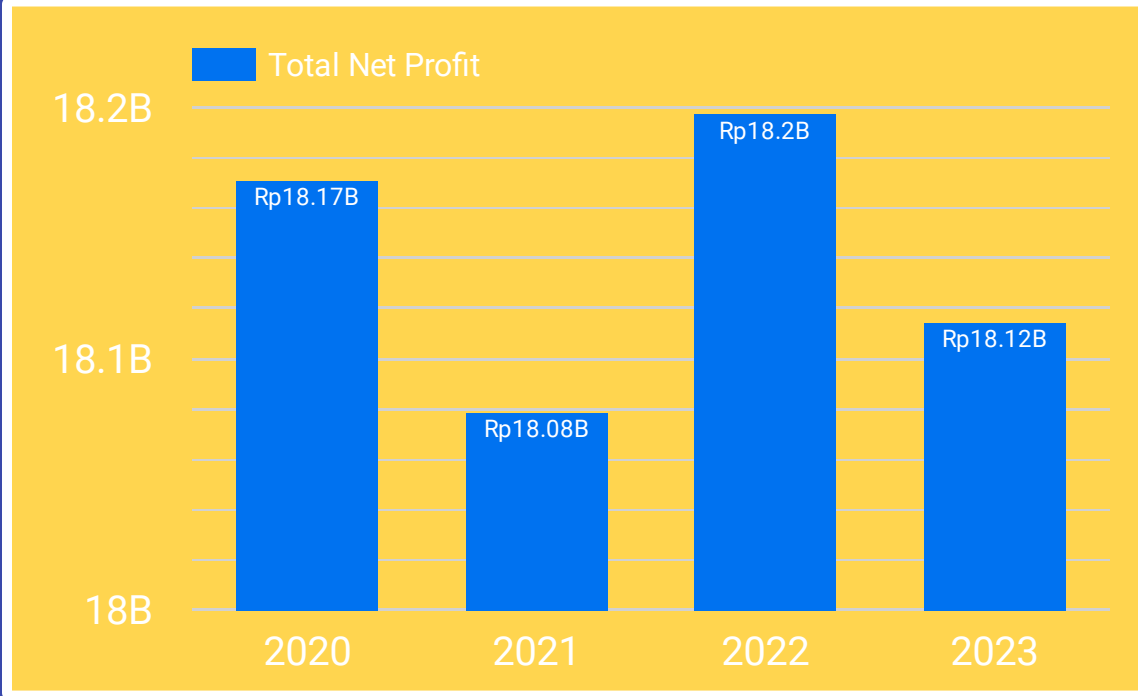
Top 3 Largest Branch Rating with Lowest Transaction Rating



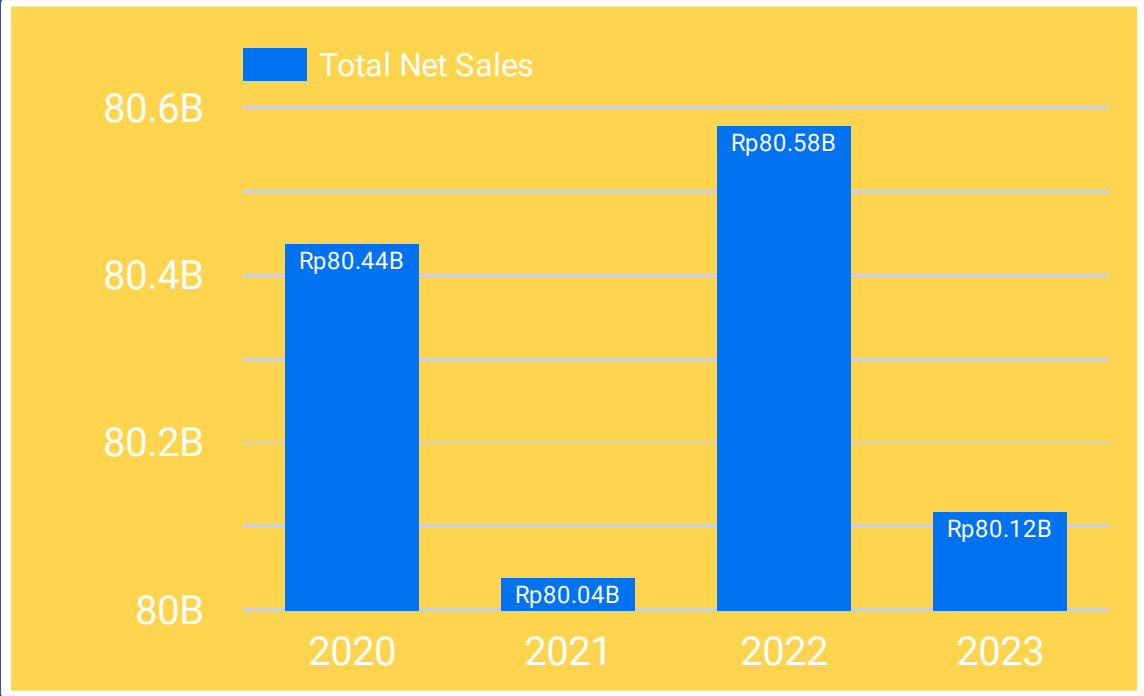
Total Transaction by Branch



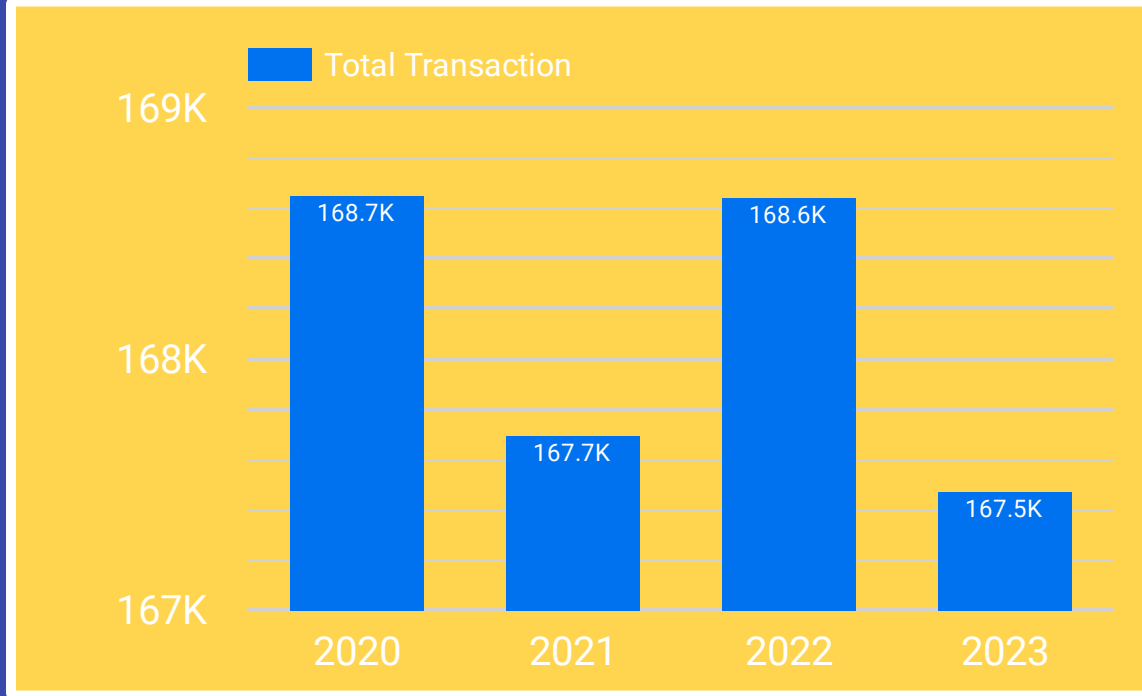
Total Net Profit by Year



Total Net Sales by Year



Total Transaction by Year



Total Quantity of Each Product

Product Name	Sold
1. Psycholeptics drugs, Hypnotics and sedatives drugs	134,849
2. Psycholeptics drugs, Anxiolytic drugs	107,207
3. Drugs for obstructive airway diseases	89,918
4. Other analgesics and antipyretics, Salicylic acid and derivatives	85,070
5. Antihistamines for systemic use	71,787
6. Anti-inflammatory and antirheumatic products, non-steroids, Acetic acid derivatives and related subs...	67,370
7. Anti-inflammatory and antirheumatic products, non-steroids, Propionic acid derivatives	58,228
8. Other analgesics and antipyretics, Pyrazolones and Anilides	58,029

Total Net Profit per Product

Product Name	Net Profit
1. Psycholeptics drugs, Hypnotics and sedatives drugs	Rp12,189,186,737
2. Psycholeptics drugs, Anxiolytic drugs	Rp12,036,678,635
3. Other analgesics and antipyretics, Salicylic acid and derivatives	Rp9,843,494,515
4. Drugs for obstructive airway diseases	Rp9,345,103,381
5. Antihistamines for systemic use	Rp9,250,384,069
6. Other analgesics and antipyretics, Pyrazolones and Anilides	Rp7,953,310,294
7. Anti-inflammatory and antirheumatic products, non-steroids, Propionic acid deriva...	Rp6,541,010,886
8. Anti-inflammatory and antirheumatic products, non-steroids, Acetic acid derivativ...	Rp5,403,609,292