



# HR ATTRITION DASHBOARD

Select all

Human Resources

Research &  
Development

Sales

Count Of Employee

1470

Total Attrition

237

Attrition Rate

16%

Average Age

37

Average Salary

6.5K

Average Years

7.0

Gender

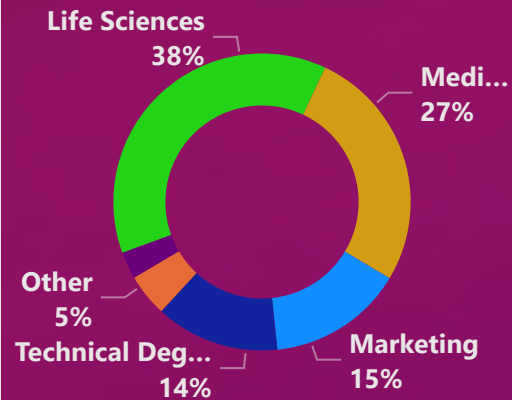
Male

123

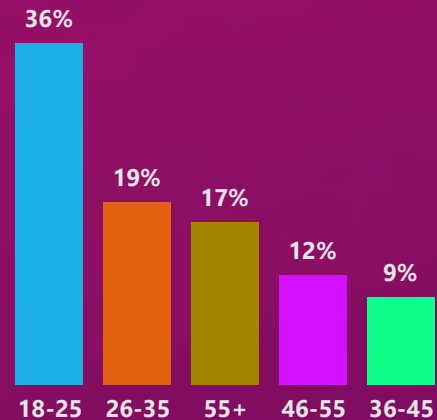
Female

66

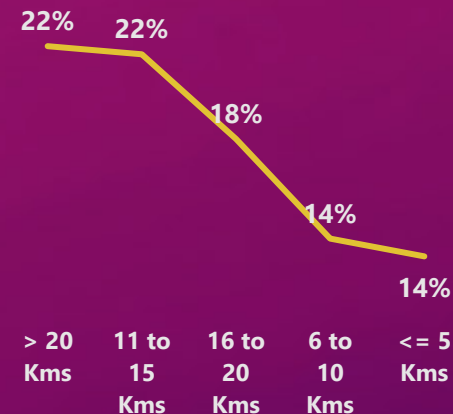
Attrition by Education



Attrition by Age



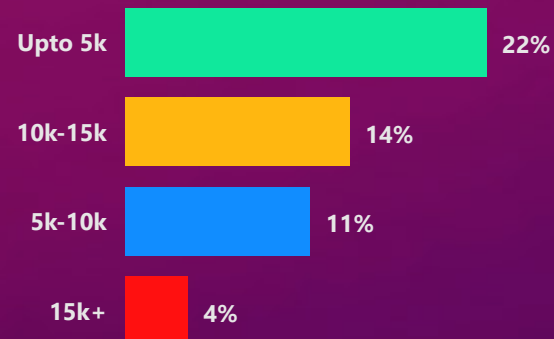
Attrition by Distance from Home (Km)



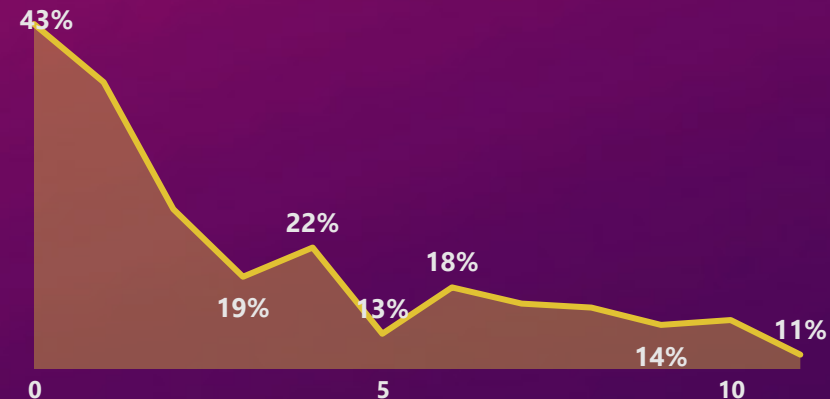
Attrition by Job Satisfaction Rating

JobRole	1	2	3	4	Total
Healthcare Representative	2.00	2.00	1.00	4.00	9.00
Human Resources	5.00	2.00	3.00	2.00	12.00
Laboratory Technician	20.00	8.00	21.00	13.00	62.00
Manager	1.00	2.00	1.00	1.00	5.00
Manufacturing Director	2.00	2.00	4.00	2.00	10.00
Research Director	0.00	1.00	1.00	0.00	2.00
Research Scientist	13.00	10.00	15.00	9.00	47.00
Sales Executive	16.00	9.00	18.00	14.00	57.00
Sales Representative	7.00	10.00	9.00	7.00	33.00
Total	66.00	46.00	73.00	52.00	237.00

Attrition by Salary



Attrition by Years in Company



Attrition by Job Role

