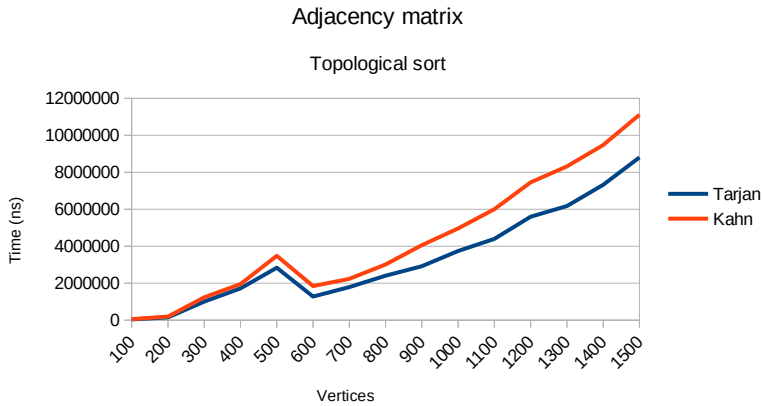


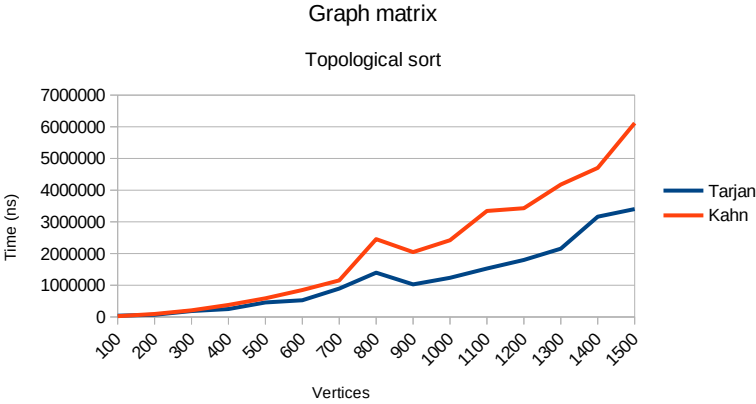
Adjacency

N	Tarjan	Kahn
100	43080	56900
200	151499	194990
300	1005426	1237467
400	1719215	1954323
500	2837531	3482419
600	1278536	1844674
700	1788824	2236363
800	2404842	3013001
900	2918691	4057347
1000	3741198	4960304
1100	4395306	6000691
1200	5594443	7455896
1300	6173021	8319964
1400	7323497	9472540
1500	8804982	11111715

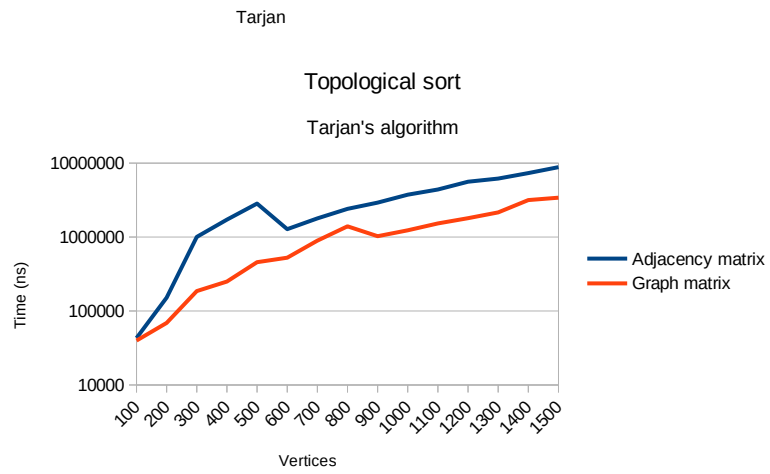


Graph

N	Tarjan	Kahn
100	39780	24130
200	68980	92859
300	185849	209220
400	249820	378888
500	456949	587038
600	526118	849698
700	894707	1152227
800	1396456	2453582
900	1027316	2045514
1000	1233836	2419942
1100	1527355	3343910
1200	1798585	3429899
1300	2153604	4176967
1400	3162410	4703365
1500	3403529	6115581



N	Adjacency matrix	Graph matrix
100	43080	39780
200	151499	68980
300	1005426	185849
400	1719215	249820
500	2837531	456949
600	1278536	526118
700	1788824	894707
800	2404842	1396456
900	2918691	1027316
1000	3741198	1233836
1100	4395306	1527355
1200	5594443	1798585
1300	6173021	2153604
1400	7323497	3162410
1500	8804982	3403529



N	Adjacency matrix	Graph matrix
100	56900	24130
200	194990	92859
300	1237467	209220
400	1954323	378888
500	3482419	587038
600	1844674	849698
700	2236363	1152227
800	3013001	2453582
900	4057347	2045514
1000	4960304	2419942
1100	6000691	3343910
1200	7455896	3429899
1300	8319964	4176967
1400	9472540	4703365
1500	11111715	6115581

