

Postman collection: TFG REST

Report exported on: Sep 9, 2024, 11:41:29 (GMT+2)

Test setup

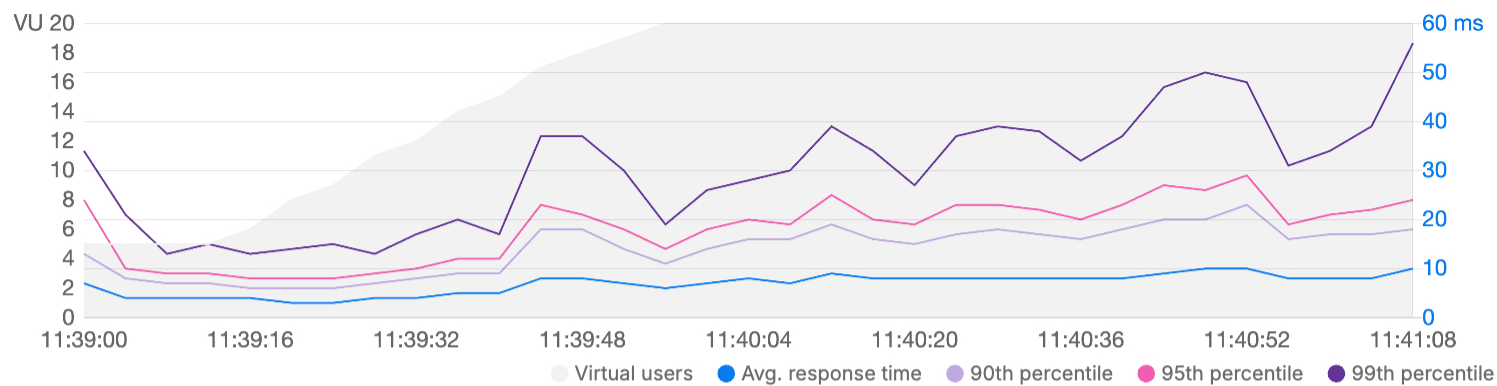
Virtual users	Start time	Load profile
20 VU	Sep 9, 11:39:02 (GMT+2)	Ramp up (40 seconds)
Duration	End time	Environment
2 minutes	Sep 9, 11:41:08 (GMT+2)	-

1. Summary

Total requests sent	Throughput	Average response time	Error rate
48,193	381.05 requests/second	7 ms	16.93 %

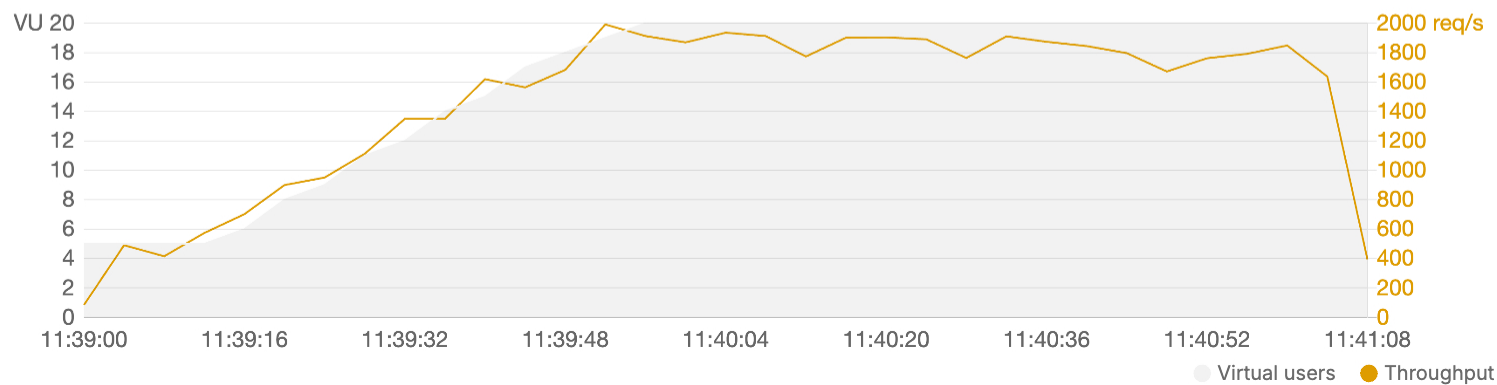
1.1 Response time

Response time trends during the test duration.



1.2 Throughput

Rate of requests sent per second during the test duration.



### 1.3 Requests with slowest response times

Top 5 slowest requests based on their average response times.

Request	Resp. time (Avg ms)	90th (ms)	95th (ms)	99th (ms)	Min (ms)	Max (ms)
<b>GET</b> List {{restUrl}}/chats?eager=true	18	34	41	66	3	115
<b>PUT</b> Update {{restUrl}}/users/{{userId}}	12	22	27	46	3	64
<b>PUT</b> Update {{restUrl}}/posts/{{postId}}	12	23	28	40	3	68
<b>PUT</b> Update {{restUrl}}/comments/{{commentId}}	12	22	27	38	3	74
<b>PUT</b> Update {{restUrl}}/messages/{{messageId}}	12	21	26	41	3	110

## 1.4 Requests with most errors

Top 5 requests with the most errors, along with the most frequently occurring errors for each request.

Request	Total error count	Error 1	Error 2	Other errors
<b>POST</b> Create {{restUrl}}/users/	1,342	500 Internal Server Error (1342)	-	0
<b>GET</b> Get {{restUrl}}/chats/{{chatId}}?eager=true	1,335	404 Not Found (1335)	-	0
<b>POST</b> Add users {{restUrl}}/chats/{{chatId}}/users	1,335	500 Internal Server Error (1335)	-	0
<b>GET</b> GET {{restUrl}}/redis/{{redisKey}}	1,334	404 Not Found (1334)	-	0
<b>PATCH</b> Patch update {{restUrl}}/users/{{userId}}	1,158	500 Internal Server Error (1158)	-	0

## 2. Metrics for each request

The requests are shown in the order they were sent by virtual users.

Request	Total requests	Requests/s	Min (ms)	Avg (ms)	90th (ms)	Max (ms)	Error %
<b>POST</b> Create {{restUrl}}/users/	1,342	10.61	3	9	16	104	100
<b>GET</b> List {{restUrl}}/users	1,342	10.61	1	5	10	60	0
<b>GET</b> Get {{restUrl}}/users/{{userId}}	1,341	10.60	1	5	11	62	27.44
<b>GET</b> Get Chat Messages {{restUrl}}/users/{{userId}}/chat/{{chatId}}/messages	1,341	10.60	1	7	13	53	0

<b>GET</b> Get Messages	1,341	10.60	1	6	12	52	0
{{restUrl}}/users/{{userId}}/messages							
<b>GET</b> Get Comments	1,341	10.60	1	6	12	48	0
{{restUrl}}/users/{{userId}}/comments							
<b>GET</b> Get Posts	1,341	10.60	1	6	13	58	0
{{restUrl}}/users/{{userId}}/posts							
<b>DELETE</b> Delete	1,341	10.60	2	7	13	64	0
{{restUrl}}/users/{{userId}}							
<b>PATCH</b> Patch update	1,341	10.60	2	8	17	69	86.35
{{restUrl}}/users/{{userId}}							
<b>PUT</b> Update	1,340	10.60	3	12	22	64	1.57
{{restUrl}}/users/{{userId}}							
<b>POST</b> Create	1,340	10.60	3	9	18	68	0
{{restUrl}}/posts/							
<b>GET</b> List	1,340	10.60	2	7	14	59	0
{{restUrl}}/posts							
<b>GET</b> Get	1,340	10.60	1	4	10	41	16.12
{{restUrl}}/posts/{{postId}}							
<b>DELETE</b> Delete	1,340	10.60	2	7	14	63	0
{{restUrl}}/posts/{{postId}}							
<b>PUT</b> Update	1,340	10.60	3	12	23	68	1.42
{{restUrl}}/posts/{{postId}}							
<b>PATCH</b> Patch update	1,340	10.60	3	9	17	59	13.58
{{restUrl}}/posts/{{postId}}							
<b>POST</b> Create	1,340	10.60	2	9	18	65	0
{{restUrl}}/comments/							
<b>GET</b> List	1,339	10.59	2	7	14	63	0
{{restUrl}}/comments							

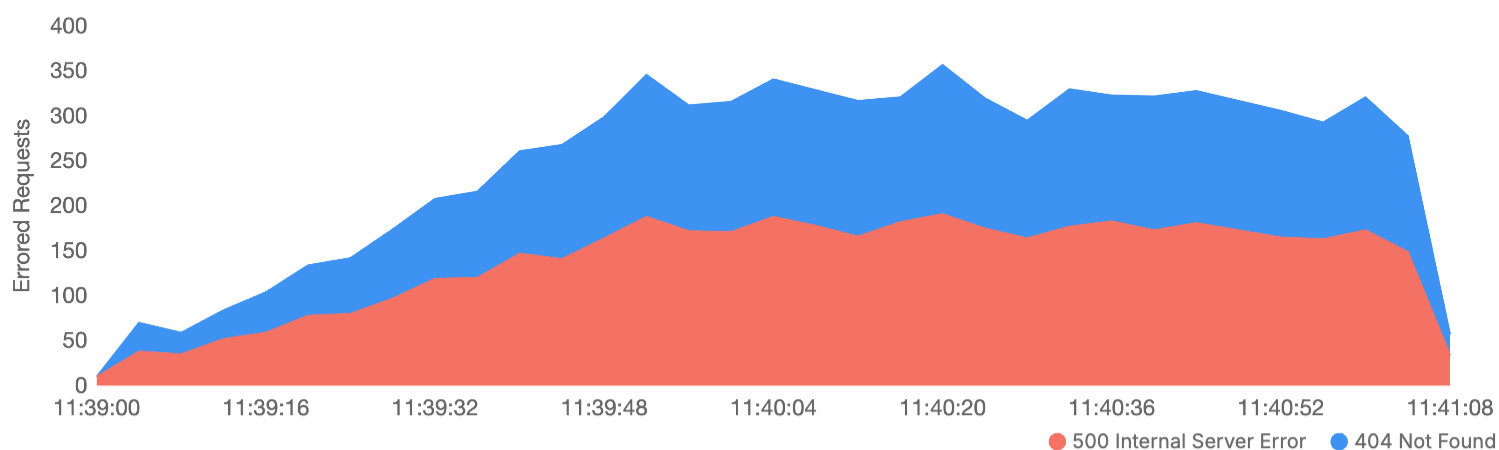
<b>GET</b> Get {{restUrl}}/comments/{{commentId}}	1,339	10.59	1	4	10	62	15.61
<b>DELETE</b> Delete {{restUrl}}/comments/{{commentId}}	1,339	10.59	2	7	13	92	0
<b>PUT</b> Update {{restUrl}}/comments/{{commentId}}	1,339	10.59	3	12	22	74	0.97
<b>PATCH</b> Patch update {{restUrl}}/comments/{{commentId}}	1,339	10.59	2	9	17	64	14.71
<b>POST</b> Create {{restUrl}}/messages/	1,339	10.59	3	9	18	119	0
<b>GET</b> List {{restUrl}}/messages	1,339	10.59	1	6	12	61	0
<b>GET</b> Get {{restUrl}}/messages/{{messageId}}	1,339	10.59	1	4	10	55	15.68
<b>DELETE</b> Delete {{restUrl}}/messages/{{messageId}}	1,337	10.57	2	7	13	61	0
<b>PUT</b> Update {{restUrl}}/messages/{{messageId}}	1,337	10.57	3	12	21	110	0.97
<b>PATCH</b> Patch update {{restUrl}}/messages/{{messageId}}	1,337	10.57	2	9	17	114	15.41
<b>POST</b> Create {{restUrl}}/chats/	1,336	10.56	2	9	17	80	0
<b>GET</b> List {{restUrl}}/chats?eager=true	1,335	10.56	3	18	34	115	0
<b>GET</b> Get {{restUrl}}/chats/{{chatId}}?eager=true	1,335	10.56	1	4	10	87	100
<b>DELETE</b> Delete {{restUrl}}/chats/{{chatId}}	1,335	10.56	2	6	12	57	0

<b>POST</b> Add users	1,335	10.56	1	4	10	43	100
{{restUrl}}/chats/{{chatId}}/users							
<b>GET</b> PING	1,335	10.56	1	2	3	39	0
{{restUrl}}/redis							
<b>GET</b> GET	1,334	10.55	1	2	3	36	100
{{restUrl}}/redis/{{redisKey}}							
<b>POST</b> SET	1,334	10.55	1	2	3	36	0
{{restUrl}}/redis/							

### 3. Errors

#### 3.1 Error distribution over time

Top 5 error classes observed during the test duration.



## 3.2 Error distribution for requests

Errored requests grouped by error class, along with the error count for each class.

Error class	Total counts
500 Internal Server Error	4486
<span>POST</span> Create	1,342
PATCH Patch update	1,158
<span>PUT</span> Update	21
<span>PUT</span> Update	19
PATCH Patch update	182
<span>PUT</span> Update	13
PATCH Patch update	197
<span>PUT</span> Update	13
PATCH Patch update	206
<span>POST</span> Add users	1,335
404 Not Found	3672
<span>GET</span> Get	368
<span>GET</span> Get	216
<span>GET</span> Get	209
<span>GET</span> Get	210
<span>GET</span> Get	1,335
<span>GET</span> GET	1,334



### Testing API performance on Postman

Postman enables you to simulate user traffic and observe how your API behaves under load. It also helps you identify any issues or bottlenecks that affect performance.

Learn more about [testing API performance](#).