

Retail investors are set up to fail

- Portfolio-optimization Tools Are Expensive And Complex
- Lack of User-Friendly Platforms
- Limited Access to Impact Investing Opportunities
- Difficulty in Measuring & Tracking Impact



QUANTISATION

Past performance

The historical performance of your portfolio

Past 6 months

Portfolio value
• 690 420 €

29 August 2024
673 124.05 €
+7.2%

04/06/2024 04/07/2024 04/08/2024 04/09/2024 04/10/2024

Portfolio overview

Portfolio metrics

Name	Amount	Average price	% Today	Value	Profit
Amazon	265	163.24 €	0.64 %	48395.5 €	11.87 %
Philip Morris International	408	130.54 €	0.42 %	48395.5 €	-9.13 %
Chevron	274	156.29 €	-1.89 %	41482.2€	-3.13 %
Pfizer	2683	19.57 €	-0.93 %	76050.7 €	44.84 %
JPMorgan Chase & Co	437	165.51 €	0.40 %	89878.1 €	24.26 %
Visa	399	261.94 €	-2.43 %	110619.2 €	5.84 %
Alphabet Inc	833	115.73 €	0.49 %	138274 €	43.43 %
Netflix	48	744.68 €	-0.65 %	34568.5 €	-3.29 %
Exxon Mobil Corp	846	153.08 €	1.34 %	103705.5 €	-19.92 %

Total profit: 9.68 %

Current value: 691 369.20 €

Net Impact score

Portfolio's net impact

3.1

Your portfolio has positive net impact. This section visualizes the portfolio's current overall net impact quantitatively from our data provider sources.

Net impact breakdown

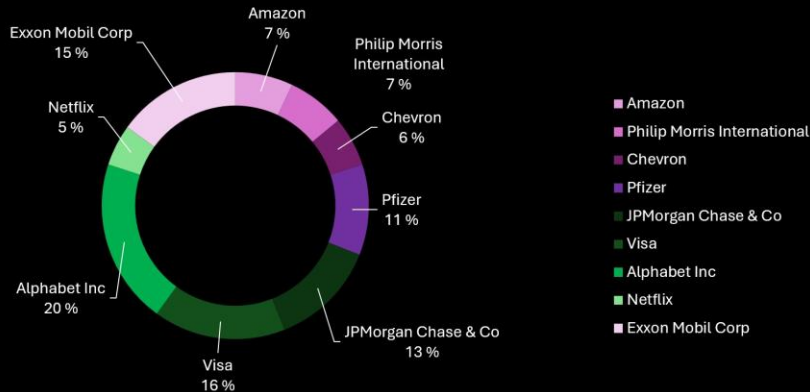
Impact quantified



This section visualizes the portfolio's current net impact quantitatively from our data provider sources.

Portfolio allocation

How asset allocations are distributed in the portfolio



Set optimization parameters

Tell us your investment preferences

Fill automatically

Run Analysis

Risk preference



Impact criteria

Society

Knowledge

Health

Environment


Investing time horizon



Weight on profit vs. impact

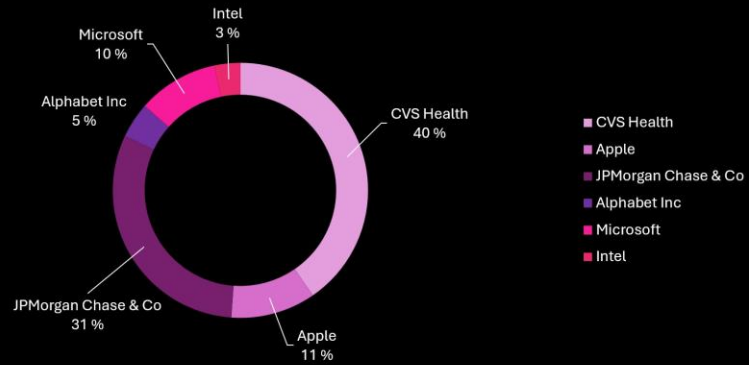
Profit

Impact



Portfolio allocation

How asset allocations are distributed in the portfolio



Net Impact score

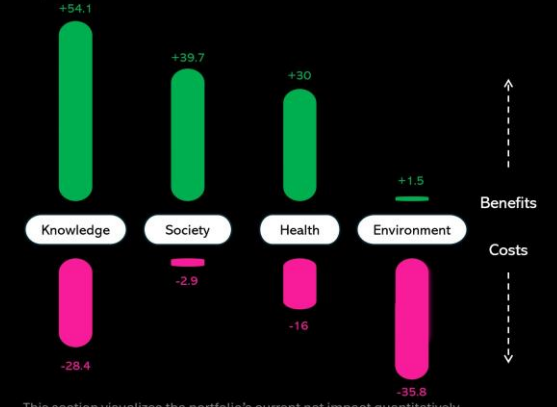
Portfolio's net impact



Your portfolio has positive net impact. This section visualizes the portfolio's current overall net impact quantitatively from our data provider sources.

Net impact breakdown

Impact quantified



This section visualizes the portfolio's current net impact quantitatively from our data provider sources.

Suggested actions

Key aspects to improve performance

- **Sell** your Philip Morris International position
- **Sell** your Chevron Position
- **Sell** your Exxon Mobile Corp position
- **Increase** your Amazon position by 7%
- **Buy** Tesla with 145187.5€

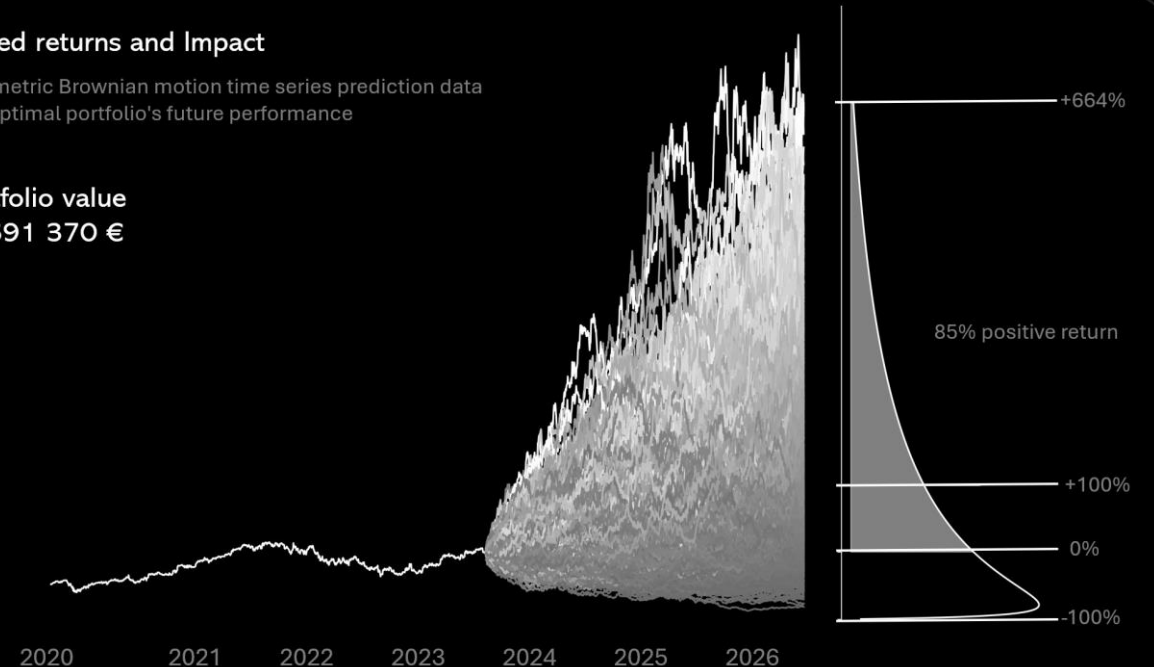
These actions will make your portfolio more aligned with your investing preferences. The net impact of the portfolio could be improved by +33% and the expected returns would increase by +5%

Predicted returns and Impact

Our Geometric Brownian motion time series prediction data on your optimal portfolio's future performance

Portfolio value

• 691 370 €



What we promise

Retail Investors

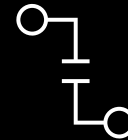
Intuitive tool for
portfolio
optimization



Seamlessly
integrate
sustainability
into your
portfolio




Integration into
your broker's
webservices




Brokers

Growing
trading volume
boosting profits



Market potential & Monetization Model



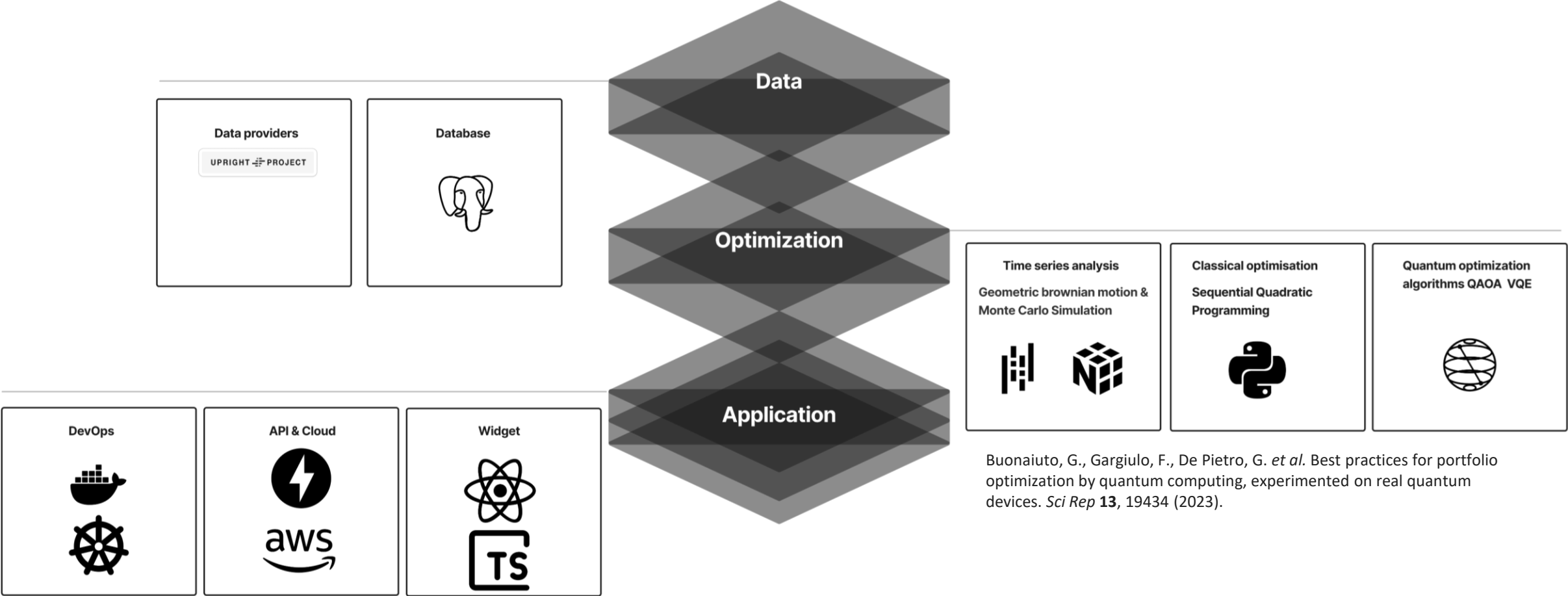
Quantum + business roadmap

- ✔ Enabled by Quantumisation
- 🎯 On Target

✔ Today	2025	2026	2027	2030+
QT optimization 6 assets 95 % accuracy. Classical optimization on 120 assets.				
Business model				
<ul style="list-style-type: none">• Classical Optimization for Scale• Predictive analytics• User Experience & Platform Expansion• Provider Integration• Scalable solution• Refined QT algorithms• AI-enhanced Analytics• Seamless QT-Hybrid solution• Retail Acceleration to QT Era• Enhanced Predictive Models				
Quantum systems				
5k gates 133 qubits	5k gates 156 qubits	7.5k gates 300 qubits	10k gates 1000 qubits	1B gates 2000 qubits

Full Quantum Solution & Market Leadership

Quantimisation Tech Stack



Buonaiuto, G., Gargiulo, F., De Pietro, G. *et al.* Best practices for portfolio optimization by quantum computing, experimented on real quantum devices. *Sci Rep* **13**, 19434 (2023).

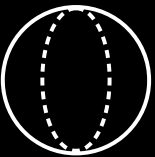
Pre – event

During the event

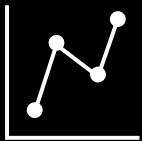
Early
business idea



Quantum
Optimization
algorithm based on
recent Nature article.



Time series
analysis on
real stock data.



Efficient
classical
optimization
algorithm.



Quantisation

The team

