

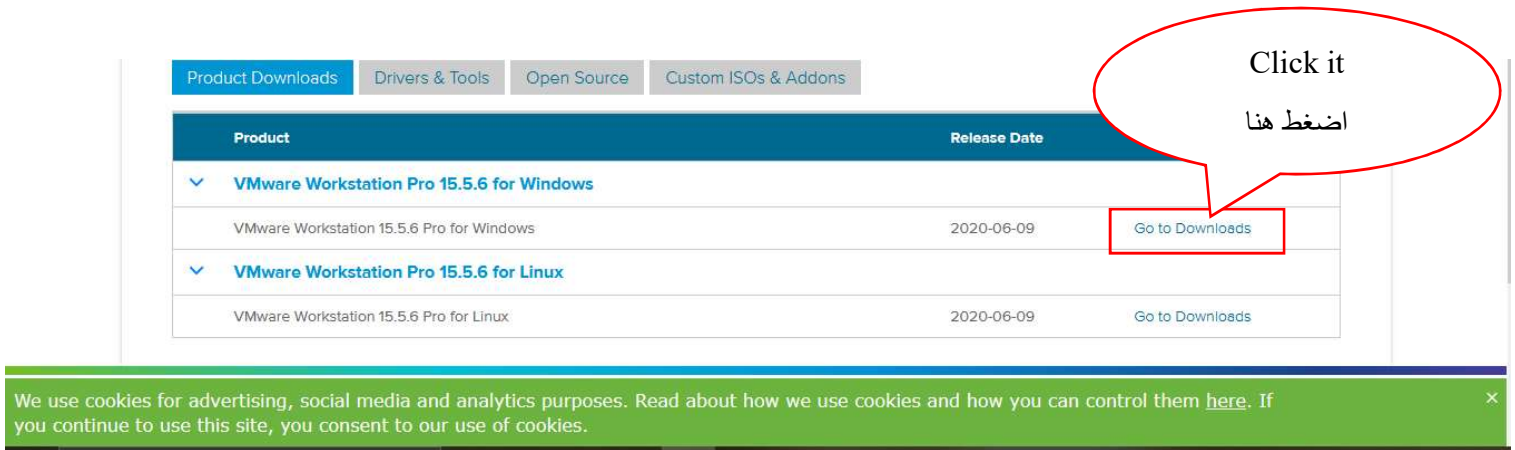
How to download a virtual machine in windows 10

طريقة تحميل جهاز افتراضي على ويندوز 10

First, download VMware Workstation Pro through this link

VMware Workstation Pro بالبداية يجب عليك عن طريق هذا الرابط تحميل

https://my.vmware.com/en/web/vmware/info/slug/desktop_end_user_computing/vmware_workstation_pro/15_0

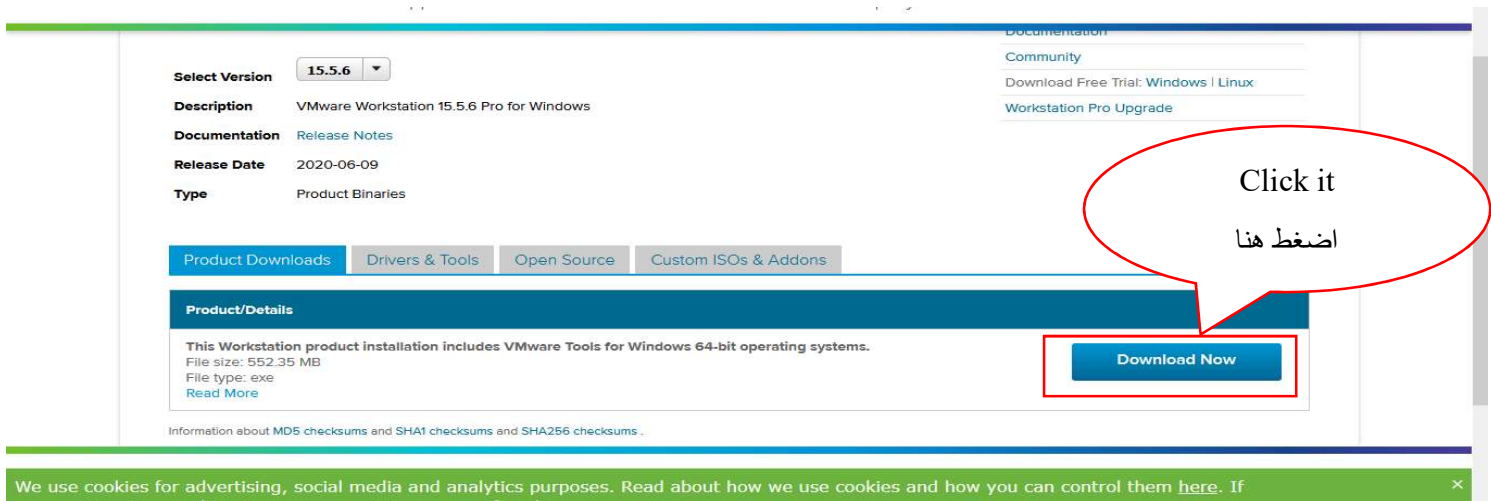


Product Downloads Drivers & Tools Open Source Custom ISOs & Addons

| Product | Release Date | |
|---|--------------|-----------------|
| ▼ VMware Workstation Pro 15.5.6 for Windows | | |
| VMware Workstation 15.5.6 Pro for Windows | 2020-06-09 | Go to Downloads |
| ▼ VMware Workstation Pro 15.5.6 for Linux | | |
| VMware Workstation 15.5.6 Pro for Linux | 2020-06-09 | Go to Downloads |

We use cookies for advertising, social media and analytics purposes. Read about how we use cookies and how you can control them [here](#). If you continue to use this site, you consent to our use of cookies.

ثانيًا،



Select Version 15.5.6

Description VMware Workstation 15.5.6 Pro for Windows

Documentation Release Notes

Release Date 2020-06-09

Type Product Binaries

Product Downloads Drivers & Tools Open Source Custom ISOs & Addons

Product/Details

This Workstation product installation includes VMware Tools for Windows 64-bit operating systems.
File size: 552.35 MB
File type: exe
[Read More](#)

Download Now

We use cookies for advertising, social media and analytics purposes. Read about how we use cookies and how you can control them [here](#). If you continue to use this site, you consent to our use of cookies.

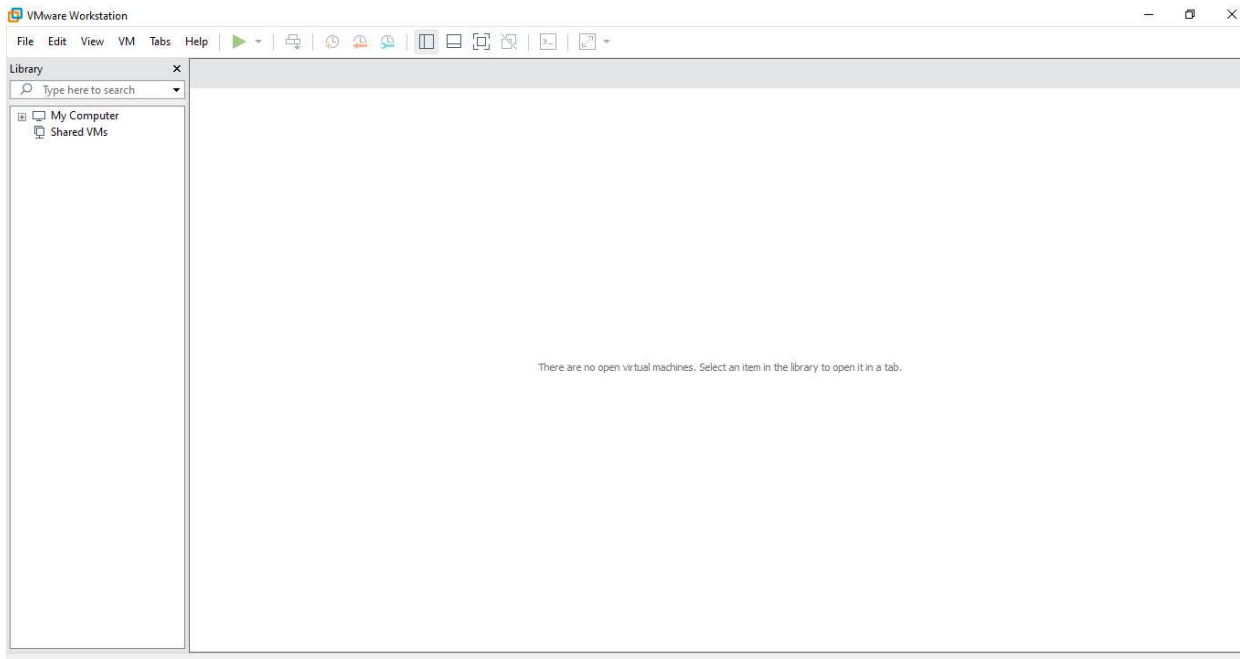
Install it on your device

قم بتنصيبه على جهازك



تم تنصيب الجهاز الافتراضي على جهازك

The virtual machine is installed on your device



How to download Linux operating system in the virtual machine

Download the linux operating through this link you can use EagleGet program to make downloading faster

قم بتحميل نظام لينكس من خلال هذا الرابط يمكنك استخدام برنامج

EagleGet لجعل التحميل أسرع

<https://cdimage.kali.org/kali-2020.2/kali-linux-2020.2-installer-amd64.iso>

then add the operating system into the virtual machine as you can see File → New Virtual Machine...

... اصف نظام لينكس الذي قمت بتحميله بالجهاز الافتراضي كما بالصورة ملف -- آلة افتراضية جديدة

