


A decorative graphic on the left side of the slide consisting of two overlapping parallelograms. The front one is blue and the back one is a light green color. They are positioned diagonally, with the blue one in front of the green one.

Car Crash Severity Capstone Project

Desiana Nurchalifah



Detecting Car Crash Severity is Important for AI Companies

- Growth interest in AI systems, especially Autonomous Driving
- Prediction by governments to automate driving systems (BCG, 2015)
- Safety is still intricate issue, therefore
 - Observe variables that took part in car crash severity from real-life data
 - Comparison of best machine learning methods to classify severity
- Model is also attractive to build an alert system for city infrastructure workers (paramedics, police, firefighter, etc)



Data

- Seattle GeoData. The data is an open data from the Seattle government.¹
- Data is collected from the year 2004 until present time. (2020)
- The data includes all types of collisions.
- The data consists of 40 independent variables as potential features and 221,144 collection of accidents.
- The dependent variable, **SEVERITYCODE**, contains numbers that correspond to different levels of severity caused by an accident from 0 to 3.
- Among 40 attributes, 10 are chosen to be features.

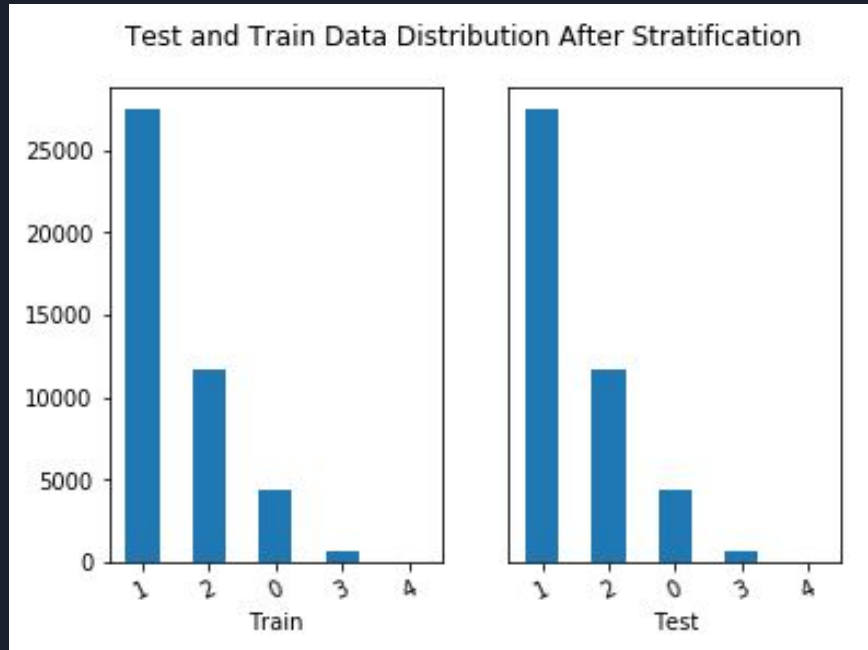
[1]https://data-seattlecitygis.opendata.arcgis.com/datasets/5b5c745e0f1f48e7a53acec63a0022ab_0?geometry=-124.788%2C47.371%2C-119.732%2C48.018

Correlation of Variables

	WEATHER	ROADCOND	LIGHTCOND	SDOT_COLCODE	PERSONCOUNT	JUNCTIONTYPE	INATTENTIONIND	UNDERINFL	ST_COLCODE	HITPARKEDCAR	SEVERITYCODE
WEATHER	1.000000	0.753836	0.402197	-0.216743	-0.266312	0.046981	-0.135467	-0.437176	-0.162846	0.153099	-0.359233
ROADCOND	0.753836	1.000000	0.398352	-0.201234	-0.253983	0.037065	-0.140868	-0.406846	-0.126328	0.147534	-0.344153
LIGHTCOND	0.402197	0.398352	1.000000	-0.109151	-0.180574	-0.000760	-0.107440	-0.231185	-0.044780	0.115166	-0.232345
SDOT_COLCODE	-0.216743	-0.201234	-0.109151	1.000000	0.008329	-0.179427	0.055662	0.260576	0.332841	-0.158419	0.311607
PERSONCOUNT	-0.266312	-0.253983	-0.180574	0.008329	1.000000	-0.032403	0.125188	0.383361	0.051884	-0.118883	0.370583
JUNCTIONTYPE	0.046981	0.037065	-0.000760	-0.179427	-0.032403	1.000000	-0.013960	-0.079725	-0.098306	-0.009349	-0.030647
INATTENTIONIND	-0.135467	-0.140868	-0.107440	0.055662	0.125188	-0.013960	1.000000	0.110958	0.033164	-0.021403	0.107670
UNDERINFL	-0.437176	-0.406846	-0.231185	0.260576	0.383361	-0.079725	0.110958	1.000000	0.461730	-0.174861	0.519399
ST_COLCODE	-0.162846	-0.126328	-0.044780	0.332841	0.051884	-0.098306	0.033164	0.461730	1.000000	-0.021584	0.180003
HITPARKEDCAR	0.153099	0.147534	0.115166	-0.158419	-0.118883	-0.009349	-0.021403	-0.174861	-0.021584	1.000000	-0.201342
SEVERITYCODE	-0.359233	-0.344153	-0.232345	0.311607	0.370583	-0.030647	0.107670	0.519399	0.180003	-0.201342	1.000000

Handling Imbalanced Data

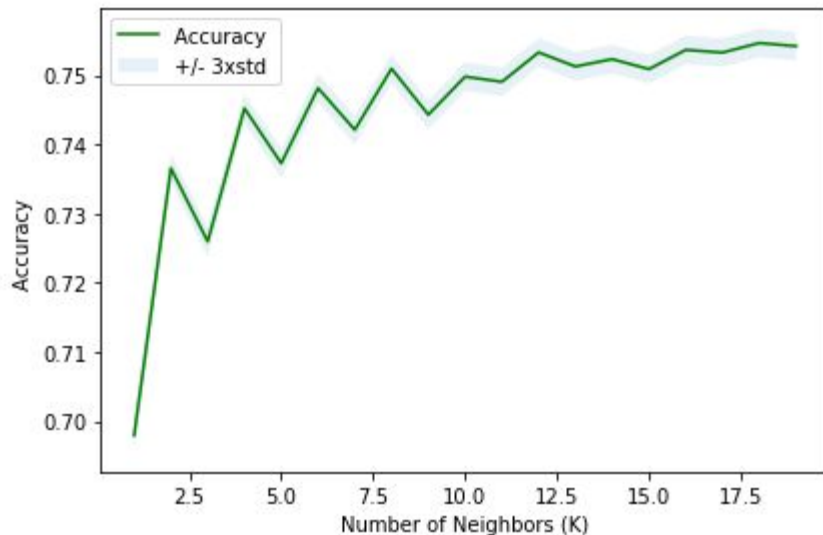
As there are 4 classes of severity type, the sum of each classes are imbalanced, hence to balance the data distributions, stratification is used



Building Models

All models are previously searched in the space of $[1,20]$ for k , $[1,15]$ for depth and $[0.001,0.01,0.1,1,10,100]$ for regression in logistic regression.

Best accuracy for KNN: 0.7546632300074612 k: 18



Best accuracy for Decision Tree: 0.7621922268195076 depth: 2
Logistic Regression's best acc: 0.7376834203802934 Regularization Values: 1



Results

In the results, it shows that among three machine learning methods, KNN excels other methods with only a small difference in precision. Although KNN provides the best performance evaluation, parameter tuning in KNN is computationally exhaustive.

	Algorithm	Jaccard	F1-score	LogLoss	Precision	Recall
0	KNN	0.754663	0.447098	NA	0.46698	0.446579
1	Decision Tree	0.734948	0.393358	NA	0.496114	0.400744
2	Logistic Regression	0.737661	0.40684	0.604268	0.463635	0.417546



Conclusion

- Among 40 attributes which have a potential value in predicting car crash severity, human intoxication factor is still the highest feature importance that takes part in severity of car accidents.
- Among environment conditions, weather is imperative to contribute in car collisions, while location of the collision, such as junctions, are exceptionally insignificant.
- To predict whether collision will affect traffic, with the state of property damage to severity that leads to fatal injuries of the accident, it could be classified effectively using kNN, which had performed better than Decision Tree or Logistic Regression