

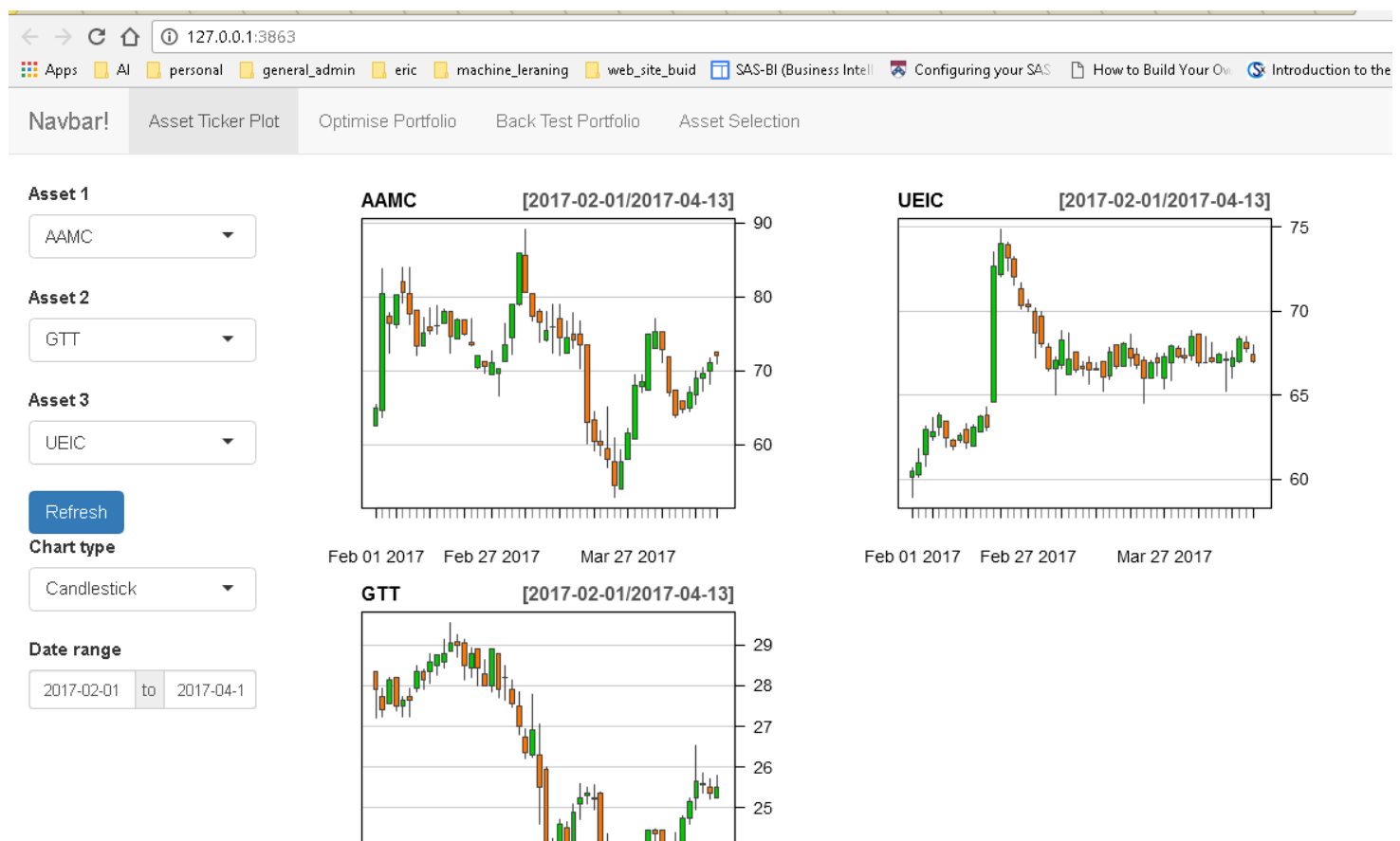
Portfolio selection Web Application using R

This project required below feature set developed

1. Pull data from web and view the tickers
2. Searching for assets from Exchanges –AMEX, NASDAQ,NYSE
3. Grouping assets
4. Create portfolios and visualise
5. Back test portfolios

A web application was developed using R shiny. And the analysis was done using R

1.Pull data and view the tickers



2. Create portfolios and get plots

Constraints

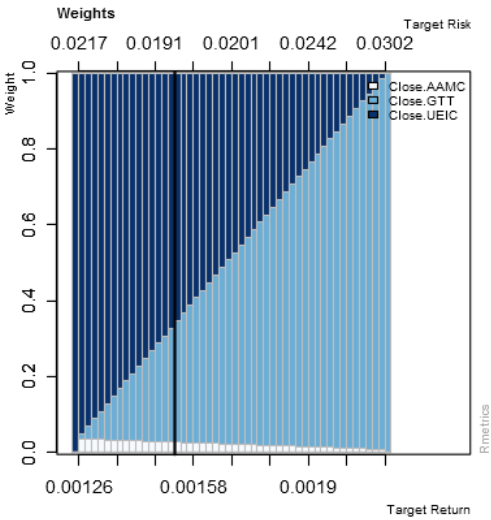
LongOnly

boxConstraints

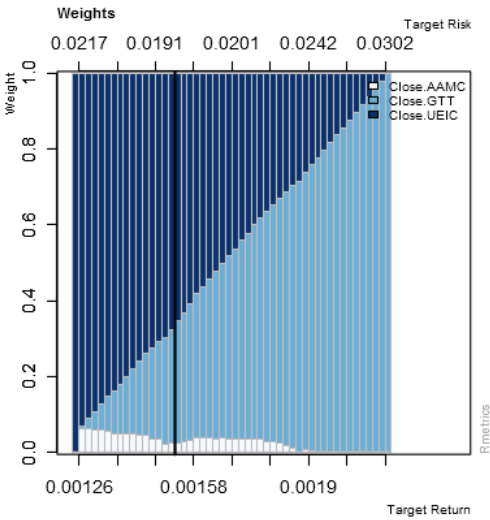
0.070.51

Refresh

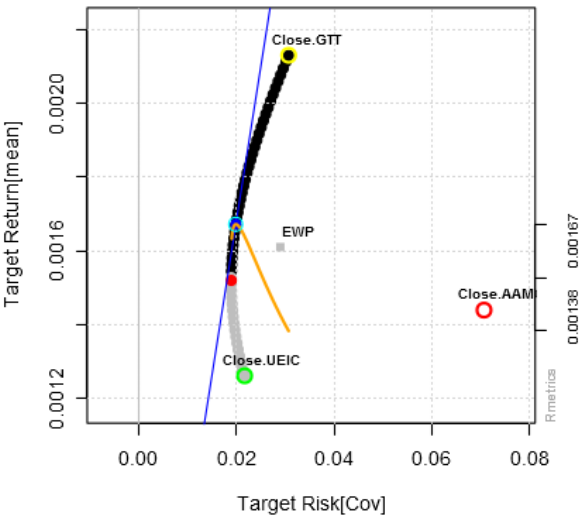
Mean-Variance Portfolio



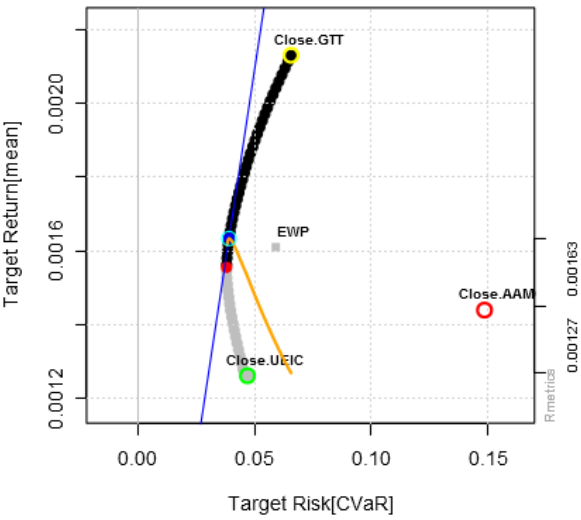
Mean-CVar Portfolio



Efficient Frontier

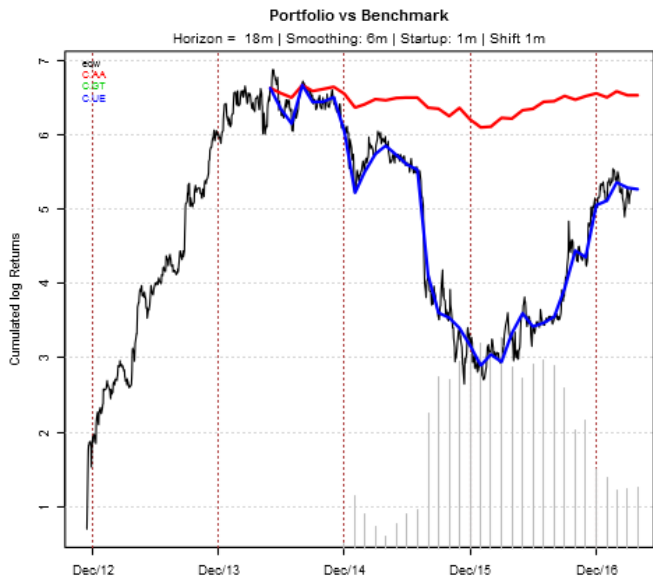
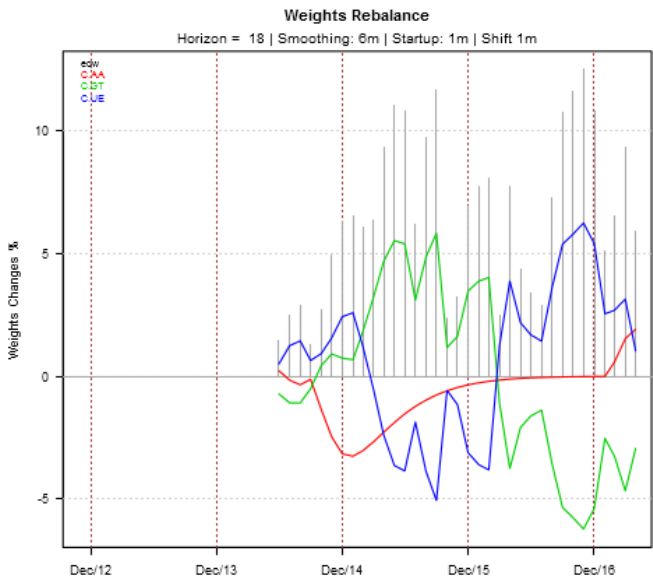
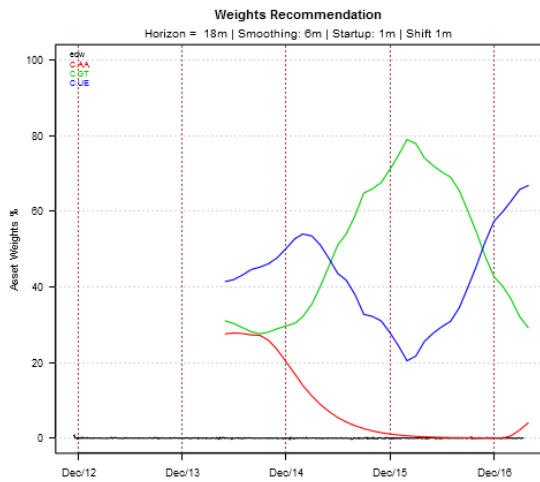
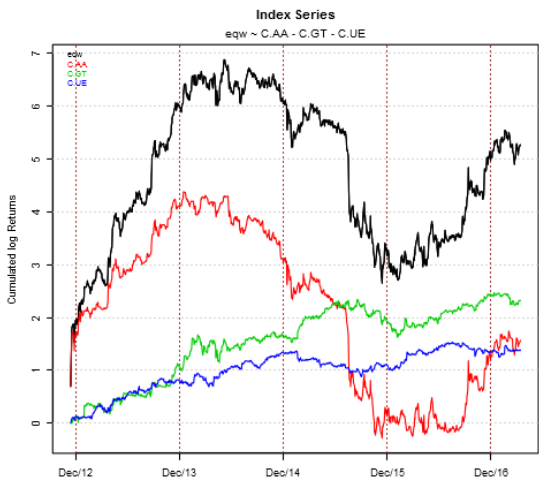


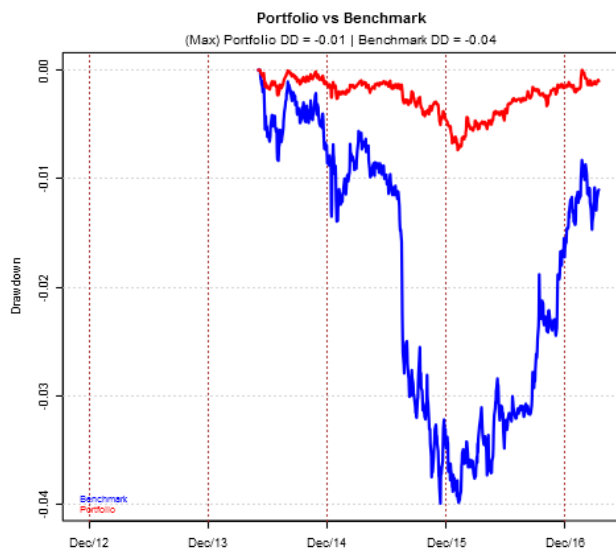
Efficient Frontier



3. Back test portfolios

Refresh





Strategy: tangencyStrategy
Portfolio Benchmark
Total Return -0.10 -1.36
Mean Return 0.00 -0.04
StandardDev Return 0.08 0.39
Maximum Loss -0.18 -1.42

Portfolio Specification:
Type: M/V
Optimize: minRisk
Estimator: covEstimator

Constraints:
"LongOnly"

4.Searching for assets

Exchange <input type="checkbox"/> AMEX <input checked="" type="checkbox"/> NASDAQ <input type="checkbox"/> NYSE		Show 10 entries		Search: <input type="text"/>		Industry <input checked="" type="checkbox"/> Real Estate <input type="checkbox"/> Precious Metals <input type="checkbox"/> NA <input type="checkbox"/> Industrial Machinery/Components <input type="checkbox"/> Diversified Commercial Services <input type="checkbox"/> Power Generation <input type="checkbox"/> Hospital/Nursing Management <input type="checkbox"/> Oil Refining/Marketing <input type="checkbox"/> Real Estate Investment Trusts <input type="checkbox"/> Professional Services <input type="checkbox"/> Military/Government/Technical <input type="checkbox"/> Mining & Quarrying of Nonmetallic Minerals (No Fuels) <input type="checkbox"/> Packaged Foods <input type="checkbox"/> Major Pharmaceuticals <input type="checkbox"/> Medical Specialties <input type="checkbox"/> Biotechnology: Biological Products (No Diagnostic Substances) <input type="checkbox"/> Industrial Specialties <input type="checkbox"/> Business Services <input type="checkbox"/> Environmental Services <input type="checkbox"/> Restaurants <input type="checkbox"/> Radio And Television	
Sector <input checked="" type="checkbox"/> Finance <input type="checkbox"/> Basic Industries <input type="checkbox"/> NA <input type="checkbox"/> Capital Goods <input type="checkbox"/> Technology <input type="checkbox"/> Public Utilities <input type="checkbox"/> Health Care <input type="checkbox"/> Energy <input type="checkbox"/> Consumer Services <input type="checkbox"/> Consumer Non-Durables <input type="checkbox"/> Miscellaneous <input type="checkbox"/> Consumer Durables <input type="checkbox"/> Transportation		Selected Assets <input type="text"/>					
Symbol	Name	LastSale	MarketCap	IPOyear	Sector	Industry	Exchange
920	CIGI Colliers International Group Inc.	47.5	\$1.78B		Finance	Real Estate	NASDAQ
1017	CRESY Cresud S.A.C.I.F. y A.	20.9	\$1.05B	1997	Finance	Real Estate	NASDAQ
1482	FRPH FRP Holdings, Inc.	38.6	\$382.68M		Finance	Real Estate	NASDAQ
1497	FSV FirstService Corporation	59.77	\$2.06B		Finance	Real Estate	NASDAQ
1616	GOV Government Properties Income Trust	22.21	\$1.58B	2009	Finance	Real Estate	NASDAQ
1617	GOVNI Government Properties Income Trust	25.02			Finance	Real Estate	NASDAQ
1632	GRIF Griffin Industrial Realty, Inc.	31.25	\$156.27M		Finance	Real Estate	NASDAQ
1700	HGSH China HGS Real Estate, Inc.	1.73	\$77.94M		Finance	Real Estate	NASDAQ
1815	ILG ILG, Inc	21.32	\$2.65B		Finance	Real Estate	NASDAQ
2212	MMAC MMA Capital Management, LLC	23.4	\$136.64M		Finance	Real Estate	NASDAQ
Showing 1 to 10 of 12 entries					Previous 1 2 Next		

5.Grouping assets

