

STR # 38865 / Created April 17, 2023



# Monthly STAR Report : Holiday Inn Express Lincoln East White Mountains

For the Month of: March 2023

Currency: US Dollar / Competitive Set Data Excludes Subject Property

Table Of Contents	1
Monthly Performance at a Glance	2
STAR Summary	3
Competitive Set Report	4
Response Report	5
Day of Week & Weekday/Weekend	6
Daily Data for the Month	7
Help	8

Corporate North American Headquarters  
T: +1 (615) 824 8664  
[support@str.com](mailto:support@str.com)   [www.str.com](http://www.str.com)

International Headquarters  
T: +44 (0) 207 922 1930  
[hotelinfo@str.com](mailto:hotelinfo@str.com)   [www.str.com](http://www.str.com)

2023 © CoStar Group. This STR Report is a publication of STR, LLC and STR Global, Ltd., CoStar Group companies, and is intended solely for use by paid subscribers. The information in the STR Report is provided on an "as is" and "as available" basis and should not be construed as investment, tax, accounting or legal advice. Reproduction or distribution of this STR Report, in whole or part, without written permission is prohibited and subject to legal action. If you have received this report and are NOT a subscriber to this STR Report, please contact us immediately. Source: 2023 STR, LLC / STR Global, Ltd. trading as "STR".

## Tab 2 - Monthly Performance at a Glance - My Property vs. Competitive Set

Holiday Inn Express Lincoln East White Mountains 21 Railroad St Lincoln, NH 03251 Phone: (603) 745-6700

STR # 38865 ChainID: 17348 MgtCo: Jamsan Management Owner: None

For the Month of: March 2023 Date Created: April 17, 2023 Monthly Competitive Set Data Excludes Subject Property

### March 2023

	Occupancy (%)			ADR			RevPAR		
	My Prop	Comp Set	Index (MPI)	My Prop	Comp Set	Index (ARI)	My Prop	Comp Set	Index (RGI)
Current Month	64.0	53.7	119.0	187.64	147.50	127.2	120.01	79.26	151.4
Year To Date	66.6	52.1	127.9	226.08	162.84	138.8	150.53	84.78	177.6
Running 3 Month	66.6	52.1	127.9	226.08	162.84	138.8	150.53	84.78	177.6
Running 12 Month	68.4	62.9	108.8	213.27	172.60	123.6	145.96	108.56	134.5

### March 2023 vs. 2022 Percent Change (%)

	Occupancy			ADR			RevPAR		
	My Prop	Comp Set	Index (MPI)	My Prop	Comp Set	Index (ARI)	My Prop	Comp Set	Index (RGI)
Current Month	32.3	9.5	20.8	-2.2	8.4	-9.8	29.4	18.7	9.0
Year To Date	11.4	-1.5	13.2	1.0	3.9	-2.8	12.6	2.3	10.0
Running 3 Month	11.4	-1.5	13.2	1.0	3.9	-2.8	12.6	2.3	10.0
Running 12 Month	2.3	3.2	-0.9	7.6	5.5	2.0	10.0	8.9	1.1

## Tab 3 - STAR Summary - My Property vs. Comp Set and Industry Segments

Holiday Inn Express Lincoln East White Mountains 21 Railroad St Lincoln, NH 03251 Phone: (603) 745-6700

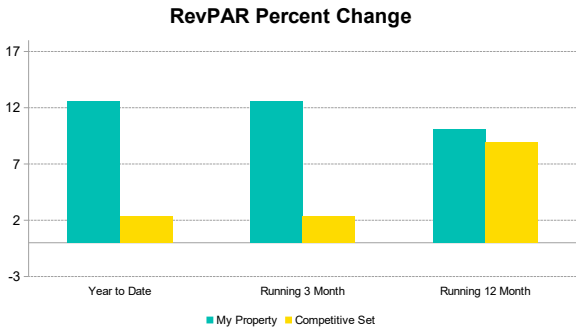
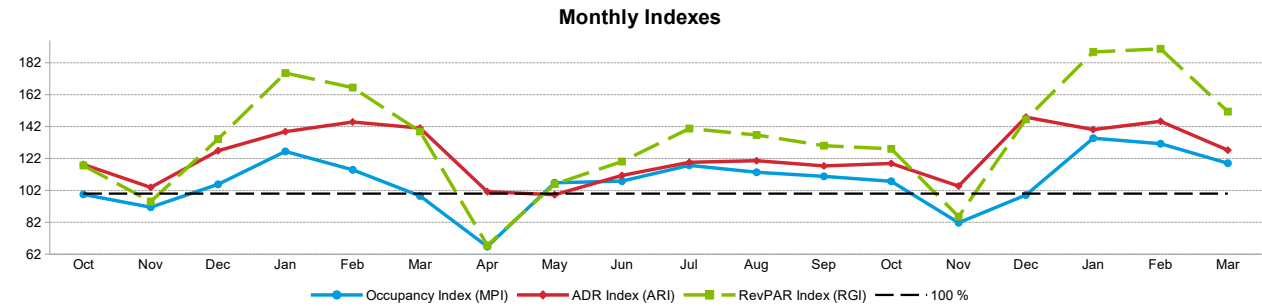
STR # 38865 ChainID: 17348 MgtCo: Jamsan Management Owner: None

For the Month of: March 2023 Date Created: April 17, 2023 Monthly Competitive Set Data Excludes Subject Property

	Occupancy (%)								Supply				
	Current Month	% Chg	Year to Date	% Chg	Running 3 Month	% Chg	Running 12 Month	% Chg	Month % Chg	YTD % Chg	Run 3 Mon % Chg	Run 12 Mon % Chg	
	Holiday Inn Express Lincoln East White Moun	64.0	32.3	66.6	11.4	66.6	11.4	68.4	2.3	0.0	0.0	0.0	0.0
	Market: New Hampshire	54.3	4.5	52.2	2.7	52.2	2.7	61.1	8.7	2.1	1.8	1.8	0.1
	Market Class: Upper Midscale Class	62.4	16.5	58.3	11.0	58.3	11.0	67.1	10.9	3.6	3.0	3.0	1.2
	Submarket: Concord/New Hampshire North A	49.4	1.6	49.3	-0.9	49.3	-0.9	58.6	8.3	-0.1	-0.5	-0.5	-0.9
	Submarket Scale: Midscale Chains	55.3	2.7	54.8	-1.7	54.8	-1.7	64.9	8.3	4.0	2.6	2.6	5.6
	Competitive Set: Competitors	53.7	9.5	52.1	-1.5	52.1	-1.5	62.9	3.2	0.0	0.0	0.0	0.0
	Average Daily Rate								Demand				
	Current Month	% Chg	Year to Date	% Chg	Running 3 Month	% Chg	Running 12 Month	% Chg	Month % Chg	YTD % Chg	Run 3 Mon % Chg	Run 12 Mon % Chg	
	Holiday Inn Express Lincoln East White Moun	187.64	-2.2	226.08	1.0	226.08	1.0	213.27	7.6	32.3	11.4	11.4	2.3
	Market: New Hampshire	131.79	3.5	137.18	4.5	137.18	4.5	158.56	11.0	6.7	4.5	4.5	8.8
	Market Class: Upper Midscale Class	124.74	5.4	126.22	5.7	126.22	5.7	147.73	10.8	20.7	14.3	14.3	12.3
	Submarket: Concord/New Hampshire North A	142.07	2.8	153.70	3.5	153.70	3.5	168.80	9.1	1.4	-1.4	-1.4	7.3
	Submarket Scale: Midscale Chains	132.70	7.6	142.43	5.6	142.43	5.6	157.11	8.6	6.8	0.8	0.8	14.4
	Competitive Set: Competitors	147.50	8.4	162.84	3.9	162.84	3.9	172.60	5.5	9.5	-1.5	-1.5	3.2
	RevPAR								Revenue				
	Current Month	% Chg	Year to Date	% Chg	Running 3 Month	% Chg	Running 12 Month	% Chg	Month % Chg	YTD % Chg	Run 3 Mon % Chg	Run 12 Mon % Chg	
	Holiday Inn Express Lincoln East White Moun	120.01	29.4	150.53	12.6	150.53	12.6	145.96	10.0	29.4	12.6	12.6	10.0
	Market: New Hampshire	71.60	8.2	71.60	7.3	71.60	7.3	96.93	20.7	10.4	9.2	9.2	20.8
	Market Class: Upper Midscale Class	77.81	22.8	73.55	17.3	73.55	17.3	99.06	22.8	27.2	20.8	20.8	24.4
	Submarket: Concord/New Hampshire North A	70.21	4.4	75.73	2.6	75.73	2.6	98.92	18.1	4.3	2.1	2.1	17.0
	Submarket Scale: Midscale Chains	73.44	10.6	78.11	3.8	78.11	3.8	101.91	17.6	15.0	6.5	6.5	24.2
	Competitive Set: Competitors	79.26	18.7	84.78	2.3	84.78	2.3	108.56	8.9	18.7	2.3	2.3	8.9
	Census/Sample - Properties & Rooms												
	Census		Sample				Sample %						
	Properties		Rooms	Properties		Rooms	Rooms						
	Market: New Hampshire		382	21988		148	13719		62.4				
	Market Class: Upper Midscale Class		73	5459		50	4761		87.2				
	Submarket: Concord/New Hampshire North A		230	11051		63	5044		45.6				
	Submarket Scale: Midscale Chains		29	2312		29	2312		100.0				
	Competitive Set: Competitors		4	311		4	311		100.0				

Tab 4 - Competitive Set Report

Holiday Inn Express Lincoln East White Mountains    21 Railroad St    Lincoln, NH 03251    Phone: (603) 745-6700  
STR # 38865    ChainID: 17348    MgtCo: Jamsan Management    Owner: None  
For the Month of: March 2023    Date Created: April 17, 2023    Monthly Competitive Set Data Excludes Subject Property



Occupancy (%)	2021			2022												2023		
	Oct	Nov	Dec	Jan	Feb	Mar	Apr	May	Jun	Jul	Aug	Sep	Oct	Nov	Dec	Jan	Feb	Mar
My Property	80.8	46.5	54.6	56.4	76.1	48.3	33.5	51.8	81.8	94.2	95.9	82.8	85.2	39.8	55.4	58.1	78.8	64.0
Competitive Set	81.2	50.9	51.6	44.6	66.3	49.1	50.1	48.5	75.9	80.0	84.6	74.7	79.1	48.6	55.9	43.2	60.1	53.7
Index (MPI)	99.5	91.4	105.8	126.4	114.9	98.5	66.8	106.8	107.8	117.7	113.4	110.8	107.7	81.7	99.1	134.7	131.3	119.0
Rank	4 of 5	3 of 5	3 of 5	2 of 5	2 of 5	2 of 5	4 of 5	3 of 5	2 of 5	1 of 5	1 of 5	1 of 5	2 of 5	4 of 5	3 of 5	2 of 5	1 of 5	1 of 5

% Chg	2021			2022												2023		
	Oct	Nov	Dec	Jan	Feb	Mar	Apr	May	Jun	Jul	Aug	Sep	Oct	Nov	Dec	Jan	Feb	Mar
My Property	15.0	74.8	93.5	10.6	-4.3	9.2	2.3	6.4	3.9	-1.9	0.6	-7.0	5.5	-14.6	1.5	3.2	3.5	32.3
Competitive Set	39.6	82.9	102.9	14.2	13.1	15.8	32.7	4.0	18.6	-4.0	1.3	3.1	-2.6	-4.4	8.3	-3.2	-9.4	9.5
Index (MPI)	-17.6	-4.4	-4.6	-3.1	-15.4	-5.7	-22.9	2.3	-12.4	2.1	-0.7	-9.8	8.3	-10.6	-6.4	6.6	14.2	20.8
Rank	4 of 5	3 of 5	4 of 5	2 of 5	5 of 5	4 of 5	5 of 5	2 of 5	4 of 5	2 of 5	4 of 5	5 of 5	2 of 5	4 of 5	3 of 5	2 of 5	1 of 5	1 of 5

Year To Date			Running 3 Month			Running 12 Month		
2021	2022	2023	2021	2022	2023	2021	2022	2023
57.6	59.8	66.6	57.6	59.8	66.6	50.8	66.9	68.4
46.3	52.9	52.1	46.3	52.9	52.1	44.1	60.9	62.9
124.4	113.0	127.9	124.4	113.0	127.9	115.2	109.8	108.8
1 of 5	2 of 5	1 of 5	1 of 5	2 of 5	1 of 5	2 of 5	2 of 5	2 of 5

ADR	2021			2022												2023		
	Oct	Nov	Dec	Jan	Feb	Mar	Apr	May	Jun	Jul	Aug	Sep	Oct	Nov	Dec	Jan	Feb	Mar
My Property	225.63	144.32	191.50	213.18	254.93	191.89	132.81	150.45	180.78	231.73	238.90	221.27	250.20	147.90	222.03	208.39	275.04	187.64
Competitive Set	190.80	138.91	150.97	153.54	175.96	136.03	131.24	151.58	162.32	193.75	198.08	188.55	210.46	141.24	150.10	148.71	189.28	147.50
Index (ARI)	118.3	103.9	126.8	138.8	144.9	141.1	101.2	99.2	111.4	119.6	120.6	117.4	118.9	104.7	147.9	140.1	145.3	127.2
Rank	2 of 5	2 of 5	1 of 5	1 of 5	1 of 5	1 of 5	3 of 5	3 of 5	2 of 5	1 of 5	1 of 5	2 of 5	1 of 5	2 of 5	1 of 5	1 of 5	1 of 5	1 of 5

% Chg	2021			2022												2023		
	Oct	Nov	Dec	Jan	Feb	Mar	Apr	May	Jun	Jul	Aug	Sep	Oct	Nov	Dec	Jan	Feb	Mar
My Property	25.1	17.2	28.8	21.8	23.3	19.0	7.8	9.7	10.2	8.2	5.2	12.8	10.9	2.5	15.9	-2.2	7.9	-2.2
Competitive Set	22.2	16.9	25.3	29.7	23.0	13.1	8.8	6.8	4.9	8.9	7.0	7.5	10.3	1.7	-0.6	-3.1	7.6	8.4
Index (ARI)	2.4	0.2	2.8	-6.1	0.3	5.2	-0.9	2.7	5.0	-0.6	-1.7	5.0	0.5	0.8	16.6	0.9	0.3	-9.8
Rank	3 of 5	3 of 5	2 of 5	5 of 5	3 of 5	3 of 5	4 of 5	2 of 5	2 of 5	3 of 5	4 of 5	1 of 5	2 of 5	2 of 5	1 of 5	3 of 5	3 of 5	4 of 5

Year To Date			Running 3 Month			Running 12 Month		
2021	2022	2023	2021	2022	2023	2021	2022	2023
185.03	223.80	226.08	185.03	223.80	226.08	169.44	198.22	213.27
128.70	156.68	162.84	128.70	156.68	162.84	135.66	163.56	172.60
143.8	142.8	138.8	143.8	142.8	138.8	124.9	121.2	123.6
1 of 5	1 of 5	1 of 5	1 of 5	1 of 5	1 of 5	1 of 5	1 of 5	1 of 5

RevPAR	2021			2022												2023		
	Oct	Nov	Dec	Jan	Feb	Mar	Apr	May	Jun	Jul	Aug	Sep	Oct	Nov	Dec	Jan	Feb	Mar
My Property	182.23	67.17	104.48	120.13	194.12	92.77	44.43	77.95	147.90	218.26	229.00	183.21	213.13	58.79	122.91	121.17	216.83	120.01
Competitive Set	154.92	70.71	77.86	68.43	116.61	66.77	65.77	73.57	123.16	155.04	167.48	140.89	166.43	68.71	83.87	64.18	113.68	79.26
Index (RGI)	117.6	95.0	134.2	175.5	166.5	139.0	67.6	106.0	120.1	140.8	136.7	130.0	128.1	85.6	146.5	188.8	190.7	151.4
Rank	2 of 5	3 of 5	1 of 5	1 of 5	1 of 5	1 of 5	4 of 5	3 of 5	2 of 5	1 of 5	1 of 5	1 of 5	1 of 5	3 of 5	1 of 5	1 of 5	1 of 5	1 of 5

% Chg	2021			2022												2023		
	Oct	Nov	Dec	Jan	Feb	Mar	Apr	May	Jun	Jul	Aug	Sep	Oct	Nov	Dec	Jan	Feb	Mar
My Property	43.9	104.8	149.3	34.7	18.0	29.9	10.2	16.7	14.5	6.1	5.9	4.9	17.0	-12.5	17.6	0.9	11.7	29.4
Competitive Set	70.6	113.8	154.2	48.1	39.1	30.9	44.3	11.0	24.4	4.5	8.4	10.8	7.4	-2.8	7.7	-6.2	-2.5	18.7
Index (RGI)	-15.7	-4.2	-1.9	-9.0	-15.2	-0.8	-23.6	5.1	-8.0	1.5	-2.3	-5.3	8.9	-9.9	9.2	7.5	14.6	9.0
Rank	4 of 5	3 of 5	3 of 5	4 of 5	5 of 5	2 of 5	5 of 5	2 of 5	4 of 5	2 of 5	3 of 5	4 of 5	2 of 5	5 of 5	1 of 5	1 of 5	1 of 5	1 of 5

Year To Date			Running 3 Month			Running 12 Month		
2021	2022	2023	2021	2022	2023	2021	2022	2023
106.50	133.73	150.53	106.50	133.73	150.53	86.11	132.64	145.96
59.55	82.85	84.78	59.55	82.85	84.78	59.82	99.69	108.56
178.8	161.4	177.6	178.8	161.4	177.6	143.9	133.1	134.5
1 of 5	1 of 5	1 of 5	1 of 5	1 of 5	1 of 5	1 of 5	1 of 5	1 of 5

Tab 5 - Response Report

Holiday Inn Express Lincoln East White Mountains      21 Railroad St      Lincoln, NH 03251      Phone: (603) 745-6700  
STR # 38865      ChainID: 17348      MgtCo: Jamsan Management      Owner: None  
For the Month of: March 2023      Date Created: April 17, 2023

**This Year**  
Mar 17th - St. Patrick's Day  
Mar 23rd - First Day of Ramadan

March 2023 (This Year)

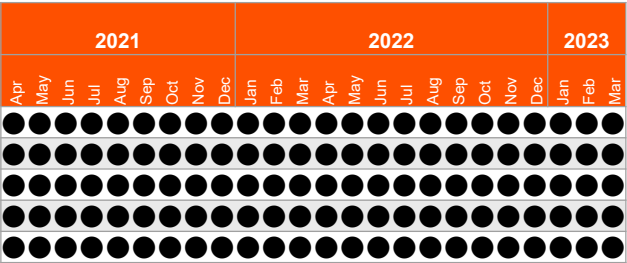
Sun	Mon	Tue	Wed	Thu	Fri	Sat
			1	2	3	4
5	6	7	8	9	10	11
12	13	14	15	16	17	18
19	20	21	22	23	24	25
26	27	28	29	30	31	

March 2022 (Last Year)

Sun	Mon	Tue	Wed	Thu	Fri	Sat
		1	2	3	4	5
6	7	8	9	10	11	12
13	14	15	16	17	18	19
20	21	22	23	24	25	26
27	28	29	30	31		

**Last Year**  
Mar 17th - St. Patrick's Day

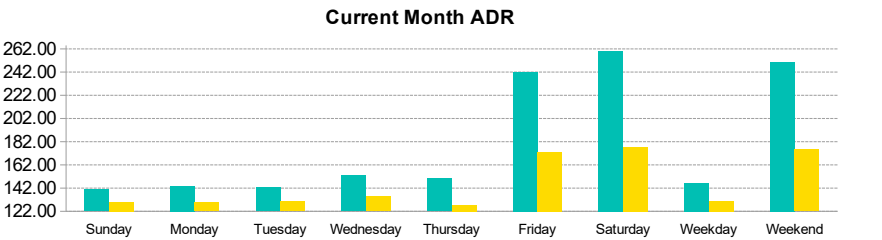
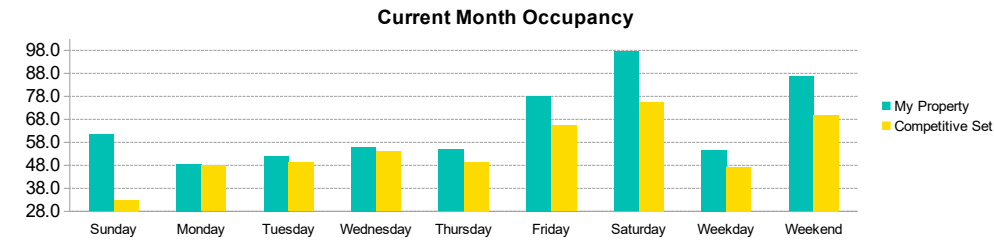
STR#	Name	City, State	Zip	Phone	Rooms	Open Date
38865	Holiday Inn Express Lincoln East White Mountain	Lincoln, NH	03251	(603) 745-6700	81	200001
38334	Holiday Inn Express & Suites North Conway	North Conway, NH	03860-5146	(603) 356-2551	78	199905
43708	Best Western White Mountain Inn	Franconia, NH	03580	(603) 823-7422	60	198906
53551	Hampton Inn Littleton	Littleton, NH	03561	(603) 444-0025	88	200507
65492	Fairfield Inn & Suites Plymouth White Mountain	Plymouth, NH	03264	(603) 536-0100	85	201608
					392	



Data received:  
○ = Monthly Only  
● = Monthly & Daily

Tab 6 - Day of Week and Weekday/Weekend Report

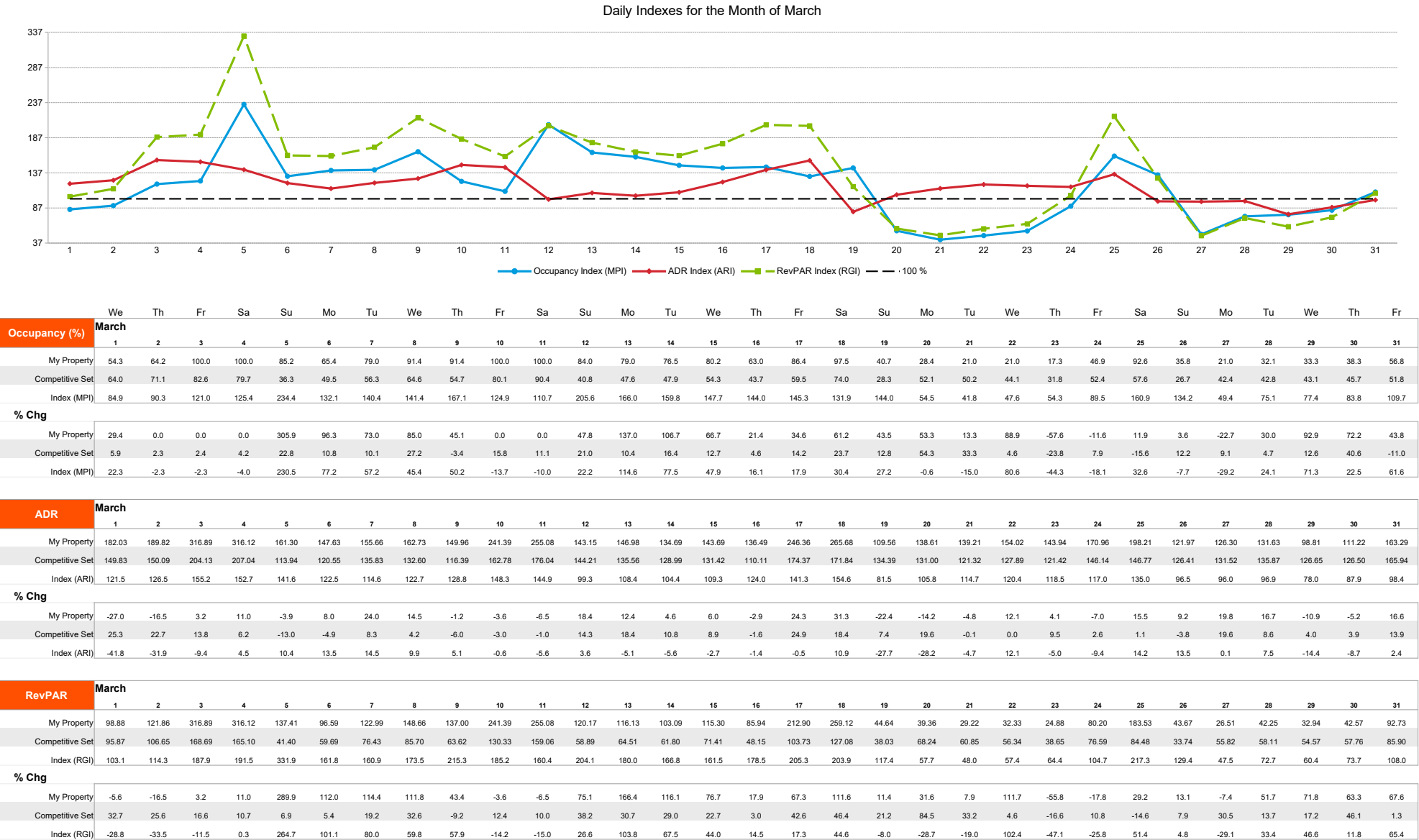
Holiday Inn Express Lincoln East White Mountains     21 Railroad St     Lincoln, NH 03251     Phone: (603) 745-6700  
STR # 38865     ChainID: 17348     MgtCo: Jamsan Management     Owner: None  
For the Month of: March 2023     Date Created: April 17, 2023     Monthly Competitive Set Data Excludes Subject Property



Day of Week	Time Period	Occupancy (%)						Average Daily Rate						RevPAR					
		My Property		Competitive Set		Index (MPI)		My Property		Competitive Set		Index (ARI)		My Property		Competitive Set		Index (RGI)	
			% Chg		% Chg		% Chg		% Chg		% Chg		% Chg		% Chg		% Chg		% Chg
Sunday	Current Month	61.4	74.6	33.0	17.8	185.9	48.2	140.79	8.5	130.19	1.6	108.1	6.8	86.47	89.5	43.01	19.7	201.0	58.3
	Year To Date	64.7	36.2	38.8	4.2	166.9	30.7	204.28	3.0	151.62	-1.4	134.7	4.4	132.12	40.3	58.76	2.8	224.8	36.5
	Running 3 Month	64.7	36.2	38.8	4.2	166.9	30.7	204.28	3.0	151.62	-1.4	134.7	4.4	132.12	40.3	58.76	2.8	224.8	36.5
	Running 12 Month	61.7	5.4	49.4	5.9	124.8	-0.5	197.08	6.4	166.05	4.7	118.7	1.6	121.51	12.1	82.06	10.9	148.1	1.1
Monday	Current Month	48.5	72.5	47.9	19.4	101.1	44.4	143.73	9.3	129.55	12.1	111.0	-2.5	69.65	88.6	62.07	33.9	112.2	40.9
	Year To Date	48.7	20.7	43.9	1.0	111.1	19.5	177.99	-3.1	141.10	6.8	126.1	-9.3	86.72	16.9	61.88	7.9	140.1	8.4
	Running 3 Month	48.7	20.7	43.9	1.0	111.1	19.5	177.99	-3.1	141.10	6.8	126.1	-9.3	86.72	16.9	61.88	7.9	140.1	8.4
	Running 12 Month	57.0	1.6	55.8	4.8	102.1	-3.0	180.49	1.7	153.18	5.0	117.8	-3.1	102.95	3.3	85.54	10.0	120.3	-6.0
Tuesday	Current Month	52.2	48.8	49.3	6.9	105.9	39.2	142.61	-7.4	130.48	8.5	109.3	-14.6	74.39	37.8	64.30	15.9	115.7	18.9
	Year To Date	58.7	29.6	47.2	0.5	124.4	28.9	177.56	0.4	140.86	5.3	126.1	-4.6	104.21	30.1	66.44	5.8	156.8	22.9
	Running 3 Month	58.7	29.6	47.2	0.5	124.4	28.9	177.56	0.4	140.86	5.3	126.1	-4.6	104.21	30.1	66.44	5.8	156.8	22.9
	Running 12 Month	63.5	9.8	61.1	8.1	104.0	1.6	180.30	3.8	152.40	3.7	118.3	0.1	114.50	14.0	93.09	12.2	123.0	1.7
Wednesday	Current Month	56.0	66.9	54.0	12.6	103.8	48.2	152.76	-6.6	134.73	9.5	113.4	-14.7	85.62	55.9	72.78	23.3	117.6	26.4
	Year To Date	58.0	32.3	49.6	7.0	116.9	23.6	178.55	-0.8	142.00	7.2	125.7	-7.5	103.60	31.2	70.49	14.7	147.0	14.3
	Running 3 Month	58.0	32.3	49.6	7.0	116.9	23.6	178.55	-0.8	142.00	7.2	125.7	-7.5	103.60	31.2	70.49	14.7	147.0	14.3
	Running 12 Month	62.0	8.0	61.0	8.0	101.6	0.1	182.35	3.8	152.86	4.8	119.3	-1.0	113.10	12.2	93.29	13.2	121.2	-0.9
Thursday	Current Month	54.8	13.3	49.4	2.0	111.0	11.1	150.41	-8.3	127.49	7.5	118.0	-14.6	82.45	3.9	62.97	9.6	130.9	-5.2
	Year To Date	65.3	7.0	48.2	-5.2	135.7	12.8	186.34	-0.9	139.73	4.7	133.4	-5.4	121.75	6.0	67.29	-0.7	180.9	6.7
	Running 3 Month	65.3	7.0	48.2	-5.2	135.7	12.8	186.34	-0.9	139.73	4.7	133.4	-5.4	121.75	6.0	67.29	-0.7	180.9	6.7
	Running 12 Month	67.0	3.8	60.8	4.7	110.2	-0.9	184.67	4.0	153.27	5.1	120.5	-1.0	123.81	7.9	93.22	10.0	132.8	-1.9
Friday	Current Month	78.0	-1.6	65.3	4.2	119.5	-5.6	242.00	-1.8	173.19	7.9	139.7	-9.0	188.82	-3.5	113.05	12.5	167.0	-14.2
	Year To Date	78.6	-11.6	63.7	-6.4	123.5	-5.6	289.24	4.6	189.38	3.5	152.7	1.0	227.43	-7.6	120.62	-3.1	188.6	-4.6
	Running 3 Month	78.6	-11.6	63.7	-6.4	123.5	-5.6	289.24	4.6	189.38	3.5	152.7	1.0	227.43	-7.6	120.62	-3.1	188.6	-4.6
	Running 12 Month	78.7	-6.1	72.4	-2.1	108.7	-4.1	258.50	11.2	200.76	8.0	128.8	3.0	203.38	4.5	145.36	5.7	139.9	-1.2
Saturday	Current Month	97.5	13.7	75.4	5.5	129.3	7.7	259.88	8.5	177.62	6.0	146.3	2.3	253.46	23.3	133.93	11.9	189.2	10.2
	Year To Date	94.1	0.7	74.9	-4.6	125.7	5.6	306.48	11.7	204.65	5.6	149.8	5.8	288.51	12.6	153.21	0.7	188.3	11.7
	Running 3 Month	94.1	0.7	74.9	-4.6	125.7	5.6	306.48	11.7	204.65	5.6	149.8	5.8	288.51	12.6	153.21	0.7	188.3	11.7
	Running 12 Month	88.8	-1.5	79.4	-2.7	111.8	1.2	270.86	16.3	209.82	8.0	129.1	7.6	240.53	14.5	166.64	5.0	144.3	9.0
Weekday/Weekend																			
Weekday (Sun-Thu)	Current Month	54.7	50.0	47.2	10.1	115.9	36.2	146.56	-3.4	130.67	8.3	112.2	-10.8	80.11	44.9	61.65	19.3	129.9	21.5
	Year To Date	59.1	24.1	45.5	1.3	129.8	22.5	185.62	-0.1	142.75	4.7	130.0	-4.5	109.68	24.0	64.97	6.0	168.8	17.0
	Running 3 Month	59.1	24.1	45.5	1.3	129.8	22.5	185.62	-0.1	142.75	4.7	130.0	-4.5	109.68	24.0	64.97	6.0	168.8	17.0
	Running 12 Month	62.2	5.6	57.6	6.3	108.0	-0.6	185.03	4.0	155.17	4.7	119.2	-0.6	115.17	9.9	89.44	11.2	128.8	-1.2
Weekend (Fri-Sat)	Current Month	86.7	5.0	69.8	4.1	124.2	0.9	250.94	3.3	175.32	6.7	143.1	-3.2	217.55	8.5	122.33	11.1	177.8	-2.4
	Year To Date	86.1	-5.7	69.1	-6.0	124.6	0.3	298.29	8.3	197.33	4.4	151.2	3.7	256.75	2.1	136.26	-1.9	188.4	4.1
	Running 3 Month	86.1	-5.7	69.1	-6.0	124.6	0.3	298.29	8.3	197.33	4.4	151.2	3.7	256.75	2.1	136.26	-1.9	188.4	4.1
	Running 12 Month	83.7	-3.8	75.9	-2.5	110.3	-1.3	265.00	13.9	205.46	8.0	129.0	5.5	221.78	9.6	155.90	5.3	142.3	4.1
Total	Current Month	64.0	32.3	53.7	9.5	119.0	20.8	187.64	-2.2	147.50	8.4	127.2	-9.8	120.01	29.4	79.26	18.7	151.4	9.0
	Year To Date	66.6	11.4	52.1	-1.5	127.9	13.2	226.08	1.0	162.84	3.9	138.8	-2.8	150.53	12.6	84.78	2.3	177.6	10.0
	Running 3 Month	66.6	11.4	52.1	-1.5	127.9	13.2	226.08	1.0	162.84	3.9	138.8	-2.8	150.53	12.6	84.78	2.3	177.6	10.0
	Running 12 Month	68.4	2.3	62.9	3.2	108.8	-0.9	213.27	7.6	172.60	5.5	123.6	2.0	145.96	10.0	108.56	8.9	134.5	1.1

Tab 7 - Daily Data for the Month

Holiday Inn Express Lincoln East White Mountains     21 Railroad St     Lincoln, NH 03251     Phone: (603) 745-6700  
STR # 38865     ChainID: 17348     MgtCo: Jamsan Management     Owner: None  
For the Month of: March 2023     Date Created: April 17, 2023     Daily Competitive Set Data Excludes Subject Property



2023 © CoStar Group. This STR Report is a publication of STR, LLC and STR Global, Ltd., CoStar Group companies, and is intended solely for use by paid subscribers. The information in the STR Report is provided on an "as is" and "as available" basis and should not be construed as investment, tax, accounting or legal advice. Reproduction or distribution of this STR Report, in whole or part, without written permission is prohibited and subject to legal action. If you have received this report and are NOT a subscriber to this STR Report, please contact us immediately. Source: 2023 STR, LLC / STR Global, Ltd. trading as "STR".



## How can we assist you?

**Glossary:**

[For all STR definitions, please click here or visit \[www.str.com/data-insights/resources/glossary\]\(http://www.str.com/data-insights/resources/glossary\)](http://www.str.com/data-insights/resources/glossary)

**Frequently Asked Questions (FAQ):**

[For all STR FAQs, please click here or visit \[www.str.com/data-insights/resources/FAQ\]\(http://www.str.com/data-insights/resources/FAQ\)](http://www.str.com/data-insights/resources/FAQ)

[For additional support, please contact your regional office.](#)

[For the latest in industry news, visit \[HotelNewsNow.com\]\(http://HotelNewsNow.com\).](http://HotelNewsNow.com)

[To learn more about the Hotel Data Conference, visit \[HotelDataConference.com\]\(http://HotelDataConference.com\).](http://HotelDataConference.com)