

Credit Card Transaction Report

Revenue

1M

Amount

1M

Total Interest

139K

Trans Count

12K

| Card_Category | Sum of Revenue | Sum of Total_Trans_Amt | Sum of Interest_Earned |
|---------------|----------------|------------------------|------------------------|
|---------------|----------------|------------------------|------------------------|

| | | | |
|------|---------|--------|--------|
| Blue | 1049214 | 882874 | 118285 |
|------|---------|--------|--------|

| | | | |
|------|-------|-------|-------|
| Gold | 79610 | 67284 | 10971 |
|------|-------|-------|-------|

| | | | |
|--------|-------|-------|------|
| Silver | 72777 | 60850 | 9842 |
|--------|-------|-------|------|

| | | | |
|--------------|----------------|----------------|---------------|
| Total | 1201601 | 1011008 | 139098 |
|--------------|----------------|----------------|---------------|

Q4

Silver

Blue

Gold

Week_Start_Date

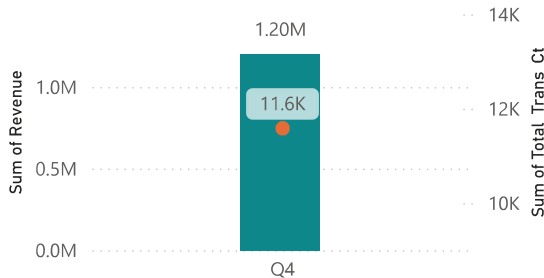
Sunday, December 31, 2023

F

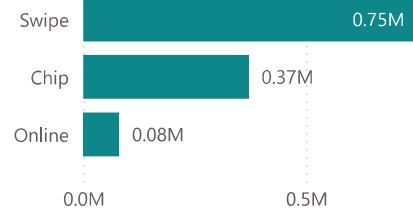
M

QTR Revenue and total trans count

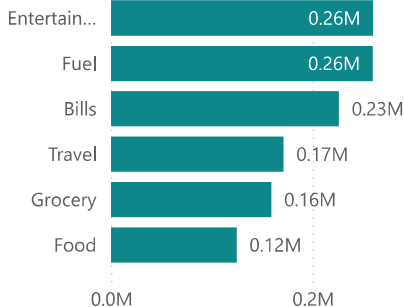
Sum of Revenue Sum of Total_Trans_Ct



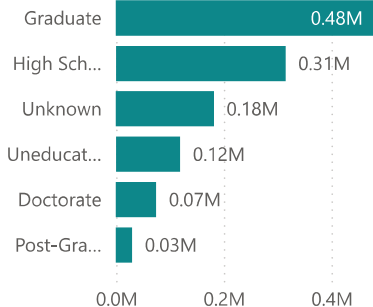
Revenue by Use Chip



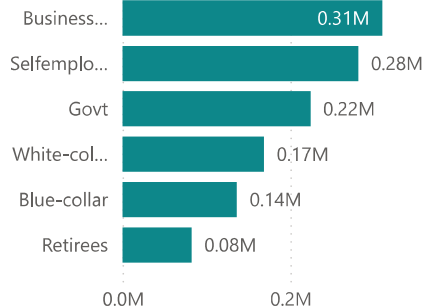
Revenue by Expenditure Type



Revenue by Education Level



Revenue by Customer Job



Revenue by Card Category

