

Nama : Nadia Farhani

NIM : 181402015

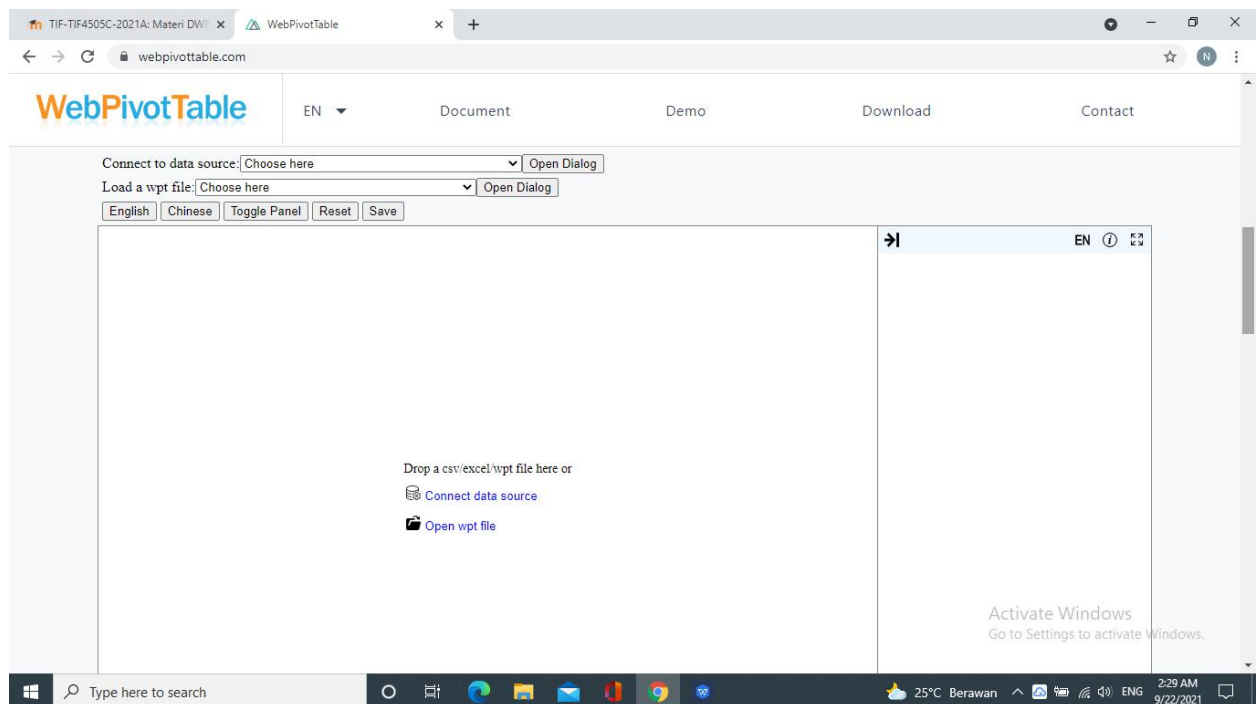
Kom : C

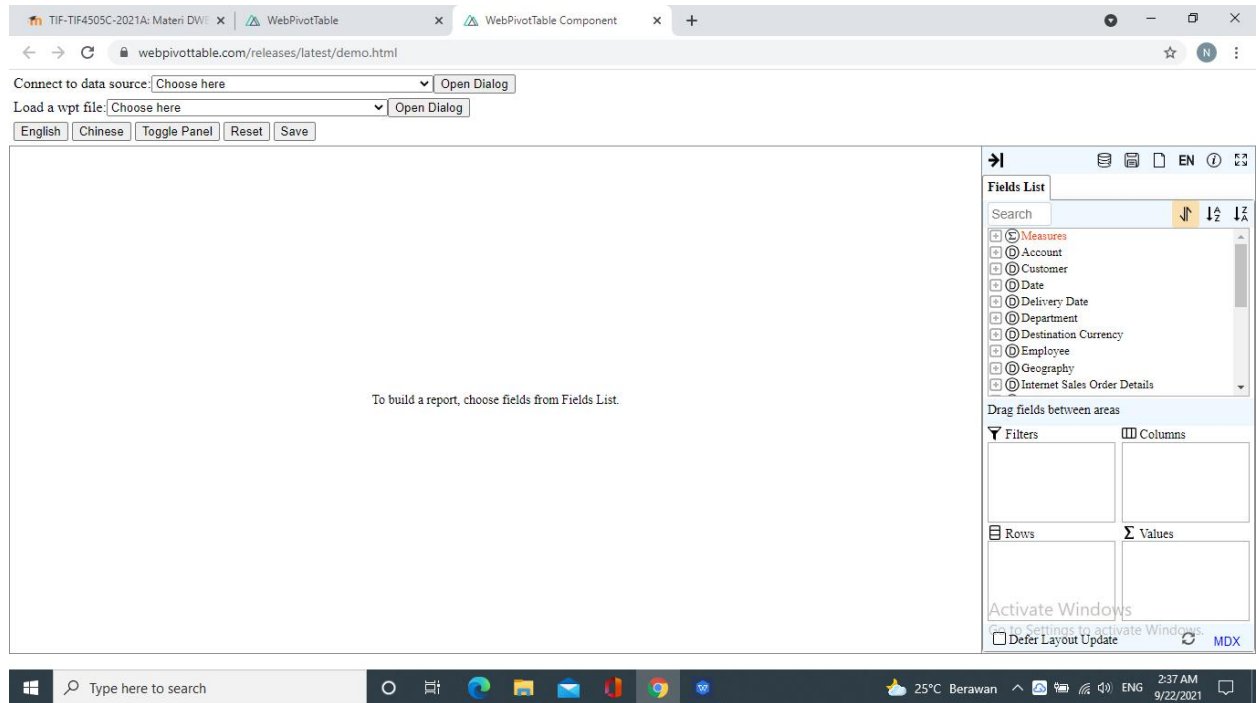
Tugas II

Data Warehouse & Bisnis Intelligence

1. Load the Data Cube

- Select the preloaded OLAP cube Microsoft Adventure Works (same cube used in tutorial) from the Demo list to create the pivot table.
- Take some time exploring the data cube before beginning on the details of the assignment.





2. Create the Pivot Table

Create a customized pivot table that shows the following:

- Expand the “Promotions” dimension in the Fields List.
- Select “Promotions” field inside the “Promotions” dimensions in the Rows area.
- Expand the “Delivery Date” dimension in the Fields List.
- Select “Delivery Date.Month of Year” in the Columns area. If it appears in the Rows area, move it from the Rows to the Columns area.
- Expand the Measures in the Fields List.
- Select “Average Sales Amount” in the values area
- Take a screen snapshot and paste it into a document as the snapshot for part 2 of the WebPivotTable assignment. The snapshot should show All Promotions and All Periods with complete expansion on the rows and columns with Average Sales Amount in the cells.

h. Keep the sheet open for the next part.

webpivottable.com/releases/latest/demo.html

Connect to data source: Choose here Open Dialog

Load a wpt file: Choose here Open Dialog

English Chinese Toggle Panel Reset Save

All Promotions	\$3,590.42	\$4,484.31	\$5,727.83	\$4,197.65	\$3,105.24	\$4,441.60	\$3,575.58	\$2,412.12	\$3,4
No Discount	\$3,407.78	\$4,007.91	\$5,289.69	\$3,735.02	\$2,939.88	\$4,319.94	\$3,444.39	\$2,356.91	\$3.3
Reseller	\$2,474.75	\$4,416.00	\$3,886.08	\$4,406.66	\$2,082.00	\$2,110.07	\$1,953.38	\$1,250.55	\$1.5
Discontinued Product	\$3,218.92								
Mountain-100 Clea...	\$10,455.32								
Mountain-500 Silve...	\$417.73								
Excess Inventory	\$819.44	\$924.91	\$751.04						
Road-650 Overstock	\$819.44	\$924.91	\$751.04						
New Product	\$7,184.00	\$8,419.12	\$8,010.33	\$6,375.83	\$1,836.83				
Touring-3000 Prom...	\$3,785.88	\$4,429.97	\$3,838.18	\$3,557.97	\$742.35				
Touring-1000 Prom...	\$5,371.27	\$5,531.04	\$6,025.90	\$4,926.44	\$2,384.07				
Seasonal Discount	\$250.75	\$250.75							
Sport Helmet Disco...	\$206.91	\$206.91							
Sport Helmet Disco...	\$303.36	\$303.36							
Volume Discount	\$2,166.60	\$4,042.45	\$3,191.03	\$3,511.68	\$2,085.39	\$2,110.07	\$1,953.38	\$1,250.55	\$1.5
Volume Discount 1...	\$1,851.21	\$3,158.55	\$2,844.99	\$2,853.76	\$1,516.82	\$1,775.85	\$1,795.21	\$1,215.43	\$1.5
Volume Discount 1...	\$2,990.33	\$4,936.52	\$2,529.87	\$3,377.11	\$4,783.66	\$3,558.51	\$2,285.79	\$1,487.06	\$2.3
Volume Discount 2...	\$1,748.57	\$690.36	\$982.53	\$2,573.99	\$4,758.23	\$1,251.09	\$691.28	\$478.67	
Volume Discount 4...	\$868.49								

Fields List Grid Options

Search

Measures

- ☐ Amount
- ☐ Average Rate
- ☒ Average Sales Amount
- ☐ Average Unit Price
- ☐ Customer Count
- ☐ Discount Amount
- ☐ Discount Percentage
- ☐ End of Day Rate

Drag fields between areas

Filters

Columns

- ☒ Delivery
- ☒ Date.Month of Year
- ☒ L(All)
- ☒ L(Month of

Rows

- ☒ Promotions
- ☒ L(All)
- ☒ Category
- ☒ L(Type Win

Go to Settings to activate Windows.

MDX



webpivottable.com/releases/latest/demo.html

Connect to data source: Choose here Open Dialog

Load a wpt file: Choose here Open Dialog

English Chinese Toggle Panel Reset Save

All Promotions	\$3,105.24	\$4,441.60	\$3,575.58	\$2,412.12	\$3,415.14	\$3,110.92	\$2,836.69	\$3,707.16	\$3,066.49
No Discount	\$2,939.88	\$4,319.94	\$3,444.39	\$2,356.91	\$3,354.99	\$3,052.51	\$2,702.87	\$3,597.40	\$2,893.60
Reseller	\$2,082.00	\$2,110.07	\$1,953.38	\$1,250.55	\$1,590.88	\$1,311.17	\$1,965.25	\$1,617.58	\$2,313.47
Discontinued Product								\$417.07	\$4,963.47
Mountain-100 Clea...								\$10,455.32	
Mountain-500 Silve...								\$417.07	\$418.48
Excess Inventory									
Road-650 Overstock									
New Product	\$1,836.83								
Touring-3000 Prom...	\$742.35								
Touring-1000 Prom...	\$2,384.07								
Seasonal Discount									
Sport Helmet Disco...									
Sport Helmet Disco...									
Volume Discount	\$2,085.39	\$2,110.07	\$1,953.38	\$1,250.55	\$1,590.88	\$1,311.17	\$1,965.25	\$1,665.78	\$1,652.52
Volume Discount 1...	\$1,516.82	\$1,775.85	\$1,795.21	\$1,215.43	\$1,524.28	\$1,251.88	\$1,573.24	\$1,584.37	\$1,465.60
Volume Discount 1...	\$4,783.66	\$3,558.51	\$2,285.79	\$1,487.06	\$2,367.85	\$1,836.43	\$3,147.90	\$1,513.42	\$1,593.14
Volume Discount 2...	\$4,758.23	\$1,251.09	\$691.28	\$478.67			\$803.27	\$473.64	\$6,749.77
Volume Discount 4...							\$1,097.62	\$639.37	

Fields List Grid Options

Search

Measures

- ☐ Amount
- ☐ Average Rate
- ☒ Average Sales Amount
- ☐ Average Unit Price
- ☐ Customer Count
- ☐ Discount Amount
- ☐ Discount Percentage
- ☐ End of Day Rate

Drag fields between areas

Filters

Columns

- ☒ Delivery
- ☒ Date.Month of Year
- ☒ L(All)
- ☒ L(Month of

Rows

- ☒ Promotions
- ☒ L(All)
- ☒ Category
- ☒ L(Type Win

Go to Settings to activate Windows.

MDX



3. Extend the Pivot Table

- Add “Source Currency” level (Do NOT include “ALL” level) from the Source Currency dimension to the Filters area.
- Create a filter such that the pivot table displays value only for “Canadian Dollar” and “US Dollar”.
- Take a screen snapshot and paste it into a document as the snapshot for part 3 of WebPivotTable assignment. The snapshot should show a complete expansion of All Periods and All Promotions with January Average Sales Amount in the cells.
- Keep the sheet open for the next part.

Connect to data source: Choose here Open Dialog

Load a wpt file: Choose here Open Dialog

English Chinese Toggle Panel Reset Save

(Promotion) (Promotion)	January
All Promotions	\$5,485.85
No Discount	\$4,904.10
Reseller	\$4,999.50
Excess Inventory	\$822.14
Road-650 Overstock	\$822.14
New Product	\$10,428.79
Touring-3000 Prom...	\$5,589.74
Touring-1000 Prom...	\$6,873.46
Seasonal Discount	\$224.90
Sport Helmet Disco...	\$199.05
Sport Helmet Disco...	\$261.54
Volume Discount	\$4,904.20
Volume Discount 1...	\$3,743.68
Volume Discount 1...	\$5,586.41
Volume Discount 2...	\$667.80

Source Currency

Drag fields between areas

Filters

Source Currency

Source Currency

Columns

Delivery

Date, Month of Year

Month of Year

Rows

All

Category

Type

Promotion

Values

Average Sales Amount

Defer Layout Update MDX

4. Extend the Pivot Table with Filter Changes and Rollups

- Modify the filter to show results only for the source Currency “EURO”.
- Collapse all reseller promotions except for Excess Inventory. Show only the subcategories within the Excess Inventory item.
- Remove the pivot chart so that the sheet only displays the pivot table.

- d. Take a screen snapshot and paste it into a document as the snapshot for part 4 of the WebPivotTable assignment. The snapshot should show the Average Sales Amount for All Periods along with a subset of the expansion of All Promotions for Excess Inventory promotions.

Connect to data source: Choose here Open Dialog

Load a wpt file: Choose here Open Dialog

English Chinese Toggle Panel Reset Save

<input checked="" type="checkbox"/> All Promotions	\$15,181.20	\$22,367.74	\$18,716.84	\$9,671.04	\$15,891.07	\$19,594.37	\$12,399.37
<input type="checkbox"/> No Discount	\$13,185.02	\$15,553.47	\$13,697.19	\$7,820.78	\$13,659.27	\$16,164.42	\$12,312.02
<input type="checkbox"/> Reseller	\$8,579.23	\$14,991.38	\$15,581.49	\$4,553.44	\$7,811.32	\$12,862.34	\$1,135.64
<input type="checkbox"/> Excess Inventory	\$1,315.42	\$1,315.42					
Road-650 Overstock	\$1,315.42	\$1,315.42					

Fields List

Search

☐ Promotion Category

☐ Promotion Type

☒ Promotions

☒ (All)

☒ Category

☒ Type

☒ Promotion

☐ Start Date

Drag fields between areas

Filters

☒ Source Currency

☒ Delivery

☒ Source Currency

☒ Date, Month of Year

☒ (All)

☒ Month of Year

Columns

☒ Average Sales Amount

Rows

☒ Promotions

☒ (All)

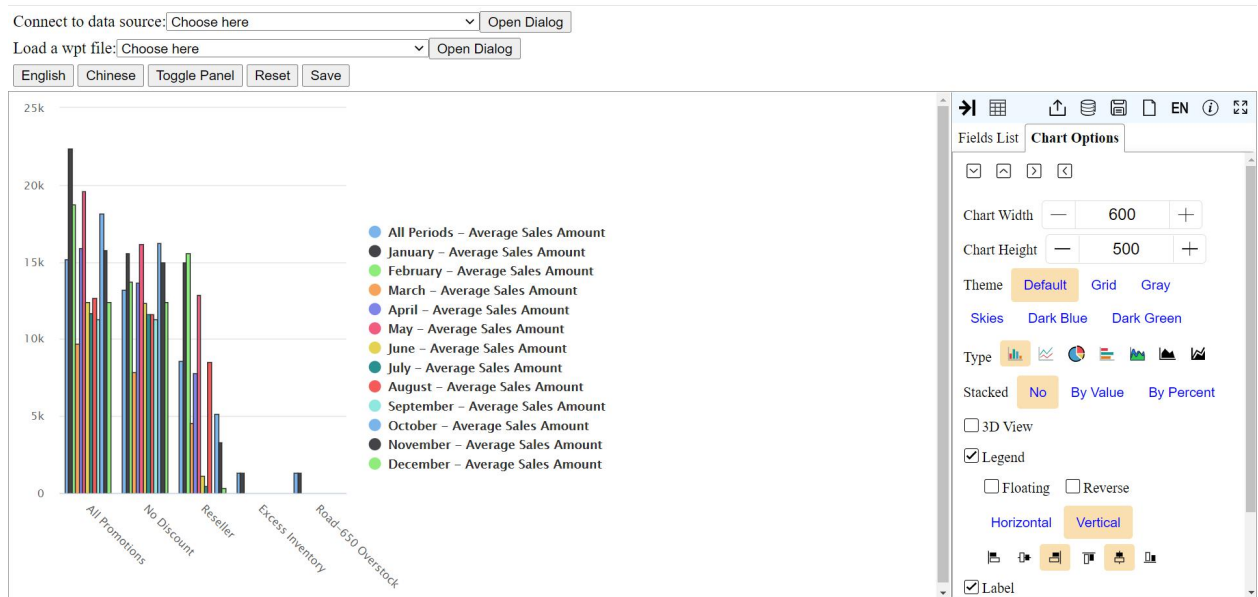
☒ Category

☒ Type

Values

☒ Average Sales Amount

☐ Defer Layout Update MDX



Connect to data source: Choose here Open Dialog

Load a wpt file: Choose here Open Dialog

EnglishChineseToggle PanelResetSave

All Promotions	All Periods	\$15,181.20	\$22,367.74	\$18,716.84	\$9,671.04	\$15,891.07	\$19,594.37	\$12,399.37
No Discount		\$13,185.02	\$15,553.47	\$13,697.19	\$7,820.78	\$13,659.27	\$16,164.42	\$12,312.02
Reseller		\$8,579.23	\$14,991.38	\$15,581.49	\$4,553.44	\$7,811.32	\$12,862.34	\$1,135.64
Discontinued Product		\$316.39						
Mountain-500 Silve...		\$316.39						
Excess Inventory		\$1,315.42	\$1,315.42					
Road-650 Overstock		\$1,315.42	\$1,315.42					
New Product		\$10,310.87	\$15,750.65	\$11,484.55	\$5,873.31			
Touring-3000 Prom...		\$5,702.64	\$6,341.52	\$9,015.38	\$2,669.12			
Touring-1000 Prom...		\$5,964.51	\$9,409.13	\$4,272.25	\$5,340.32			
Seasonal Discount		\$445.07	\$445.07					
Sport Helmet Disco...		\$348.22	\$348.22					
Sport Helmet Disco...		\$477.35	\$477.35					
Volume Discount		\$6,676.94	\$6,152.31	\$10,329.53	\$835.85	\$7,811.32	\$12,862.34	\$1,135.64
Volume Discount 1...		\$5,101.68	\$4,514.57	\$11,432.16	\$422.82	\$2,503.55	\$6,430.31	\$477.39
Volume Discount 1...		\$2,711.98	\$1,380.57	\$1,203.35	\$830.95	\$7,077.03	\$8,576.03	\$658.26
Volume Discount 2...		\$1,668.83	\$1,028.70	\$2,308.95				

Filters

Columns

Rows

Values

Defer Layout Update MDX

Connect to data source: Choose here Open Dialog

Load a wpt file: Choose here Open Dialog

EnglishChineseToggle PanelResetSave

All Promotions	4.37	\$12,399.37	\$11,665.51	\$12,639.93	\$11,273.78	\$18,111.11	\$15,767.10	\$12,405.20
No Discount	4.42	\$12,312.02	\$11,582.86	\$11,577.98	\$11,273.78	\$16,242.67	\$14,989.19	\$12,374.39
Reseller	2.34	\$1,135.64	\$454.57	\$8,495.60		\$5,138.22	\$3,306.10	\$338.99
Discontinued Product							\$305.09	\$338.99
Mountain-500 Silve...							\$305.09	\$338.99
Excess Inventory								
Road-650 Overstock								
New Product								
Touring-3000 Prom...								
Touring-1000 Prom...								
Seasonal Discount								
Sport Helmet Disco...								
Sport Helmet Disco...								
Volume Discount	2.34	\$1,135.64	\$454.57	\$8,495.60		\$5,138.22	\$4,204.74	
Volume Discount 1...	0.31	\$477.39	\$214.79	\$16,261.26		\$4,723.33	\$3,839.77	
Volume Discount 1...	5.03	\$658.26	\$479.57	\$729.93		\$553.19	\$547.45	
Volume Discount 2...								

Filters

Columns

Rows

Values

Defer Layout Update MDX