

Select a year
All

E-commerce store dashboard

\$431,502

Overall sales

\$23,955

Total Profit

3.74

Average quantity per order


500

Number of orders

Category sales


Select a category to filter

\$165,267




Electronics

\$139,054



Clothing

\$127,181

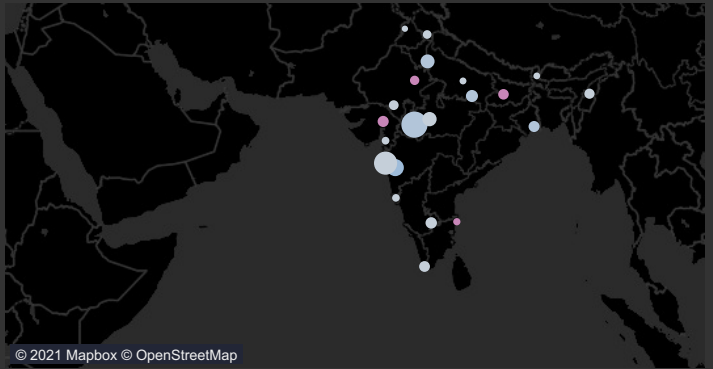


Furniture

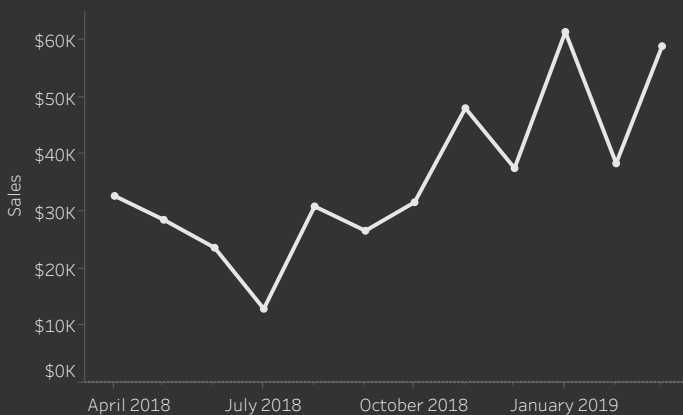
Sales by city : All

View sales by city colored by profit

Profit
-\$2,216 \$6,648

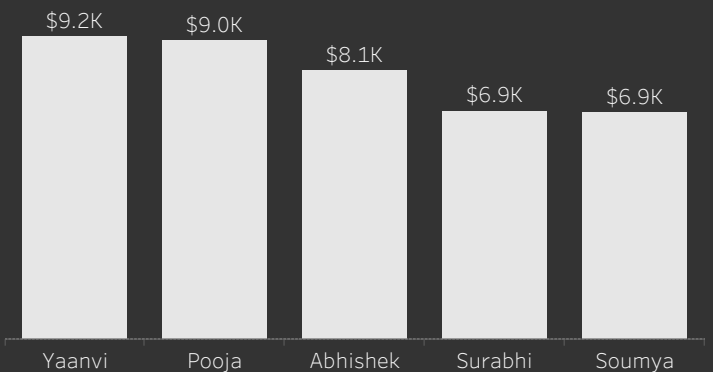


Sales: All



Author: Nadine Mukondiwa

Top 5 customers: All



Data source: E-Commerce Data (Kaggle)