

























Business report 2

GOOD CABS

city_name	month_name	performance_status	actual_trips	target_trips	pct_difference
Chandigarh	April	underperforming	5566	6000	-7%
Chandigarh	February	overperforming	7387	7000	6%
Chandigarh	January	underperforming	6810	7000	-3%
Chandigarh	June	overperforming	6029	6000	0%
Chandigarh	March	underperforming	6569	7000	-6%
Chandigarh	May	overperforming	6620	6000	10%
Coimbatore	April	overperforming	3661	3500	5%
Coimbatore	February	underperforming	3404	3500	-3%
Coimbatore	January	overperforming	3651	3500	4%
Coimbatore	June	underperforming	3158	3500	-10%
Coimbatore	March	overperforming	3680	3500	5%
Coimbatore	May	overperforming	3550	3500	1%
Indore	April	underperforming	7415	7500	-1%
Indore	February	overperforming	7210	7000	3%
Indore	January	underperforming	6737	7000	-4%
Indore	June	underperforming	6288	7500	-16%
Indore	March	overperforming	7019	7000	0%
Indore	May	overperforming	7787	7500	4%
Jaipur	April	overperforming	11406	9500	20%
Jaipur	February	overperforming	15872	13000	22%
Jaipur	January	overperforming	14976	13000	15%
Jaipur	June	overperforming	9842	9500	4%
Jaipur	March	overperforming	13317	13000	2%
Jaipur	May	overperforming	11475	9500	21%
Kochi	April	overperforming	9762	9000	8%
Kochi	February	overperforming	7688	7500	3%
Kochi	January	underperforming	7344	7500	-2%
Kochi	June	underperforming	6399	9000	-29%
Kochi	March	overperforming	9495	7500	27%
Kochi	May	overperforming	10014	9000	11%
Lucknow	April	underperforming	10212	11000	-7%
Lucknow	February	underperforming	12060	13000	-7%
Lucknow	January	underperforming	10858	13000	-16%
Lucknow	June	underperforming	10240	11000	-7%
Lucknow	March	underperforming	11224	13000	-14%
Lucknow	May	underperforming	9705	11000	-12%
Mysore	April	overperforming	2603	2500	4%

Business report 2

Mysore	February	overperforming	2668	2000		33%
Mysore	January	overperforming	2485	2000		24%
Mysore	June	overperforming	2842	2500		14%
Mysore	March	overperforming	2633	2000		32%
Mysore	May	overperforming	3007	2500		20%
Surat	April	underperforming	9831	10000		-2%
Surat	February	overperforming	9069	9000		1%
Surat	January	underperforming	8358	9000		-7%
Surat	June	underperforming	8544	10000		-15%
Surat	March	overperforming	9267	9000		3%
Surat	May	underperforming	9774	10000		-2%
Vadodara	April	underperforming	5941	6500		-9%
Vadodara	February	underperforming	5228	6000		-13%
Vadodara	January	underperforming	4775	6000		-20%
Vadodara	June	underperforming	4685	6500		-28%
Vadodara	March	underperforming	5598	6000		-7%
Vadodara	May	underperforming	5799	6500		-11%
Visakhapatnar	April	underperforming	4938	5000		-1%
Visakhapatnar	February	overperforming	4793	4500		7%
Visakhapatnar	January	underperforming	4468	4500		-1%
Visakhapatnar	June	underperforming	4478	5000		-10%
Visakhapatnar	March	overperforming	4877	4500		8%
Visakhapatnar	May	underperforming	4812	5000		-4%
Grand Total			425903	429000		45%