


ECOMMERCE SALES DASHBOARD

Segment

Consumer

Corporate

Home Office

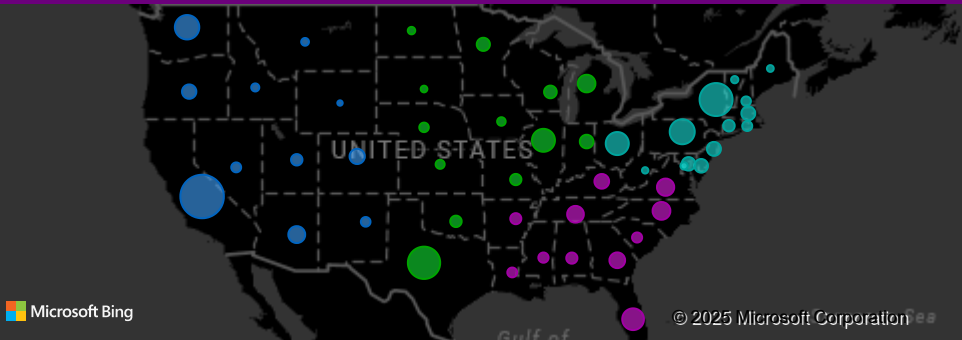


Sales By Category

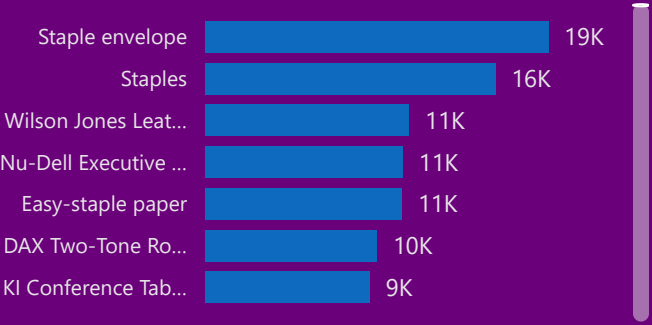
category	YTD sales	PYTD sales	YOY sales	sales icon
Office Supplies	\$2.09M	\$2.09M	-0.08%	▼
Furniture	\$0.77M	\$0.78M	-1.80%	▼
Technology	\$0.64M	\$0.64M	-1.13%	▼

Sales By State

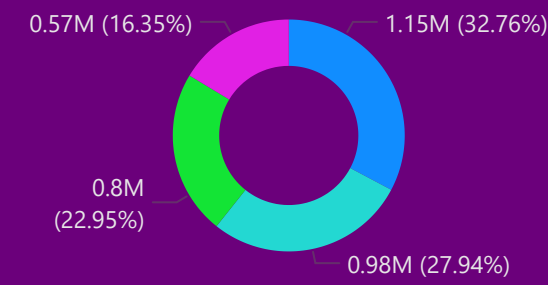
customer_region ● Central ● East ● South ● West



Top 5 Product By YTD Sales



YTD Sales By Region



Top 5 Product By YTD Sales



YTD BY Shipping Type

