

Pizza Sales Report

Operational Insights



Category

All

Size

All

49K

Total Customer

21K

Total Orders

817.86K

Total Revenue

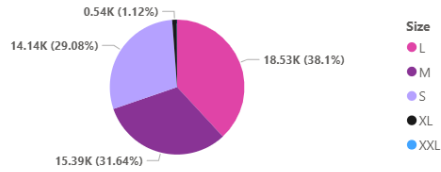
138.47

Avg pizza orders Per day

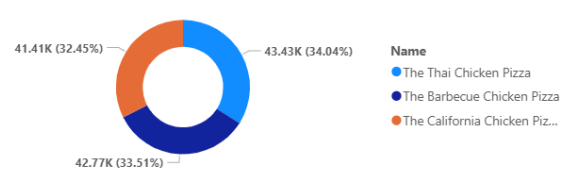
35.95

Highest Pizza Price

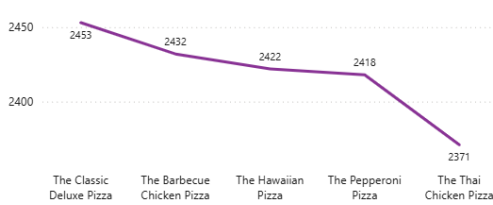
Most Ordered Pizza Size



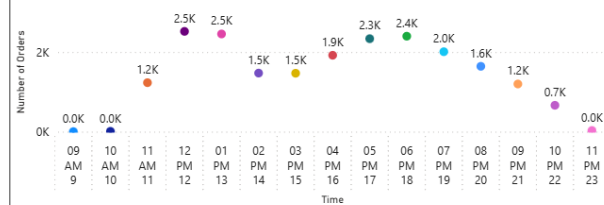
Top 3 Most Ordered Pizza Type By Revenue



Top 5 Most Ordered Pizza By Quantity



Distribution Of Orders Per Hour



Pizza Sales Report

Operational Insights



Category

All

Size

All

49K

Total Customer

21K

Total Orders

817.86K

Total Revenue

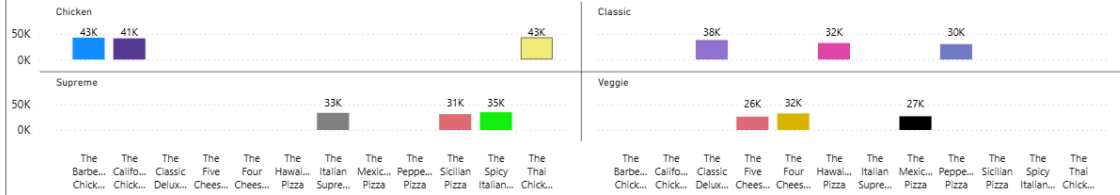
138.47

Avg pizza orders Per day

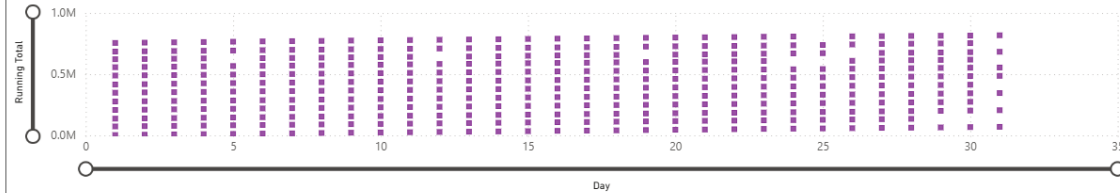
35.95

Highest Pizza Price

Top 3 Most Ordered Pizza In Each Category By Revenue



Cumulative Revenue Generated Over Time



Pizza Sales Report

Operational Insights



Category

All

Size

All

49K

Total Customer

21K

Total Orders

817.86K

Total Revenue

138.47

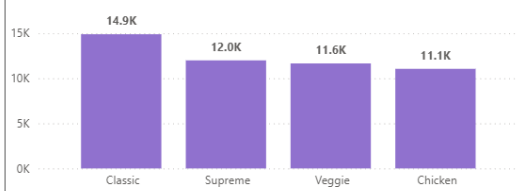
Avg pizza orders Per day

35.95

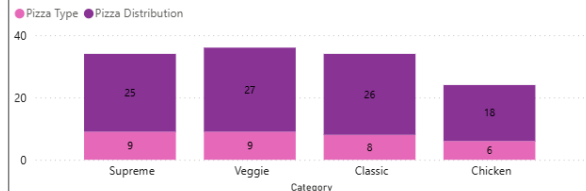
Highest Pizza Price



Total Quantity Of Each Pizza Category



Category Wise Distribution Of Each Pizza Types



Percentage Contribution of All Pizza By Revenue

