

<https://github.com/najibulhoir/project-five/>

TS app-routing.module.ts

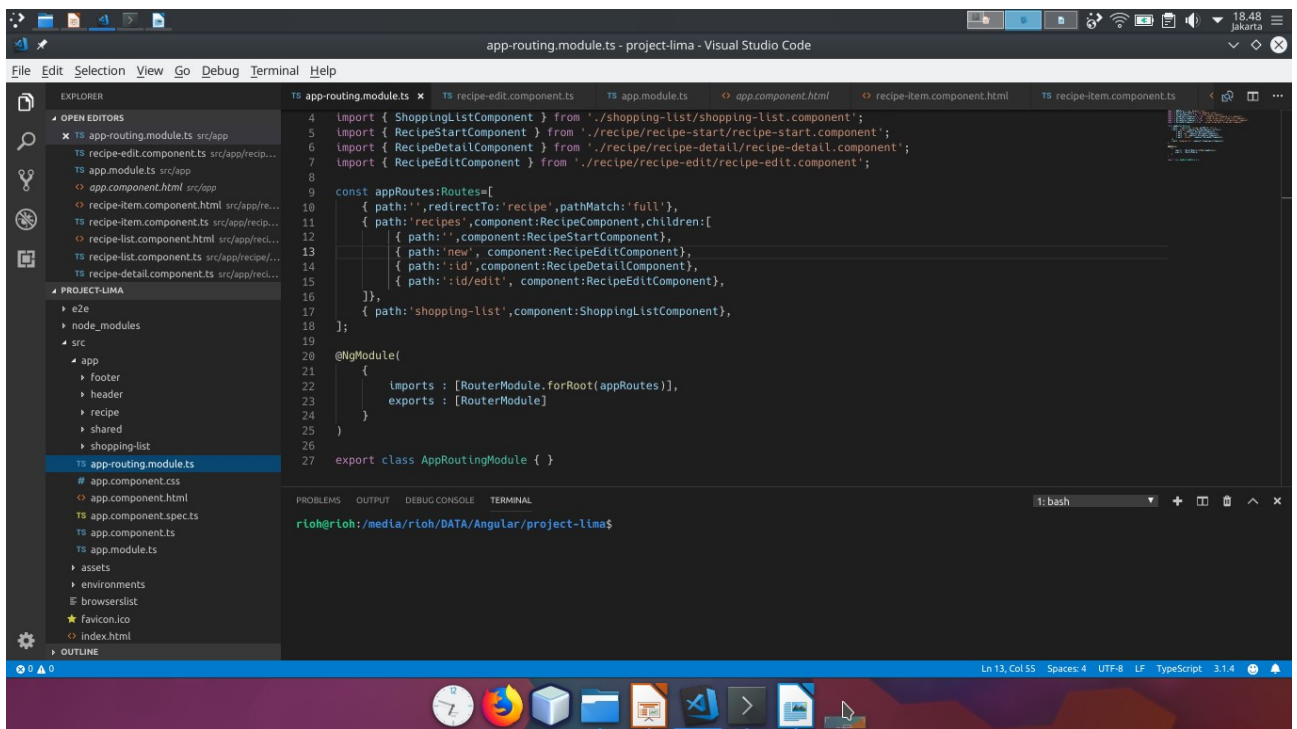
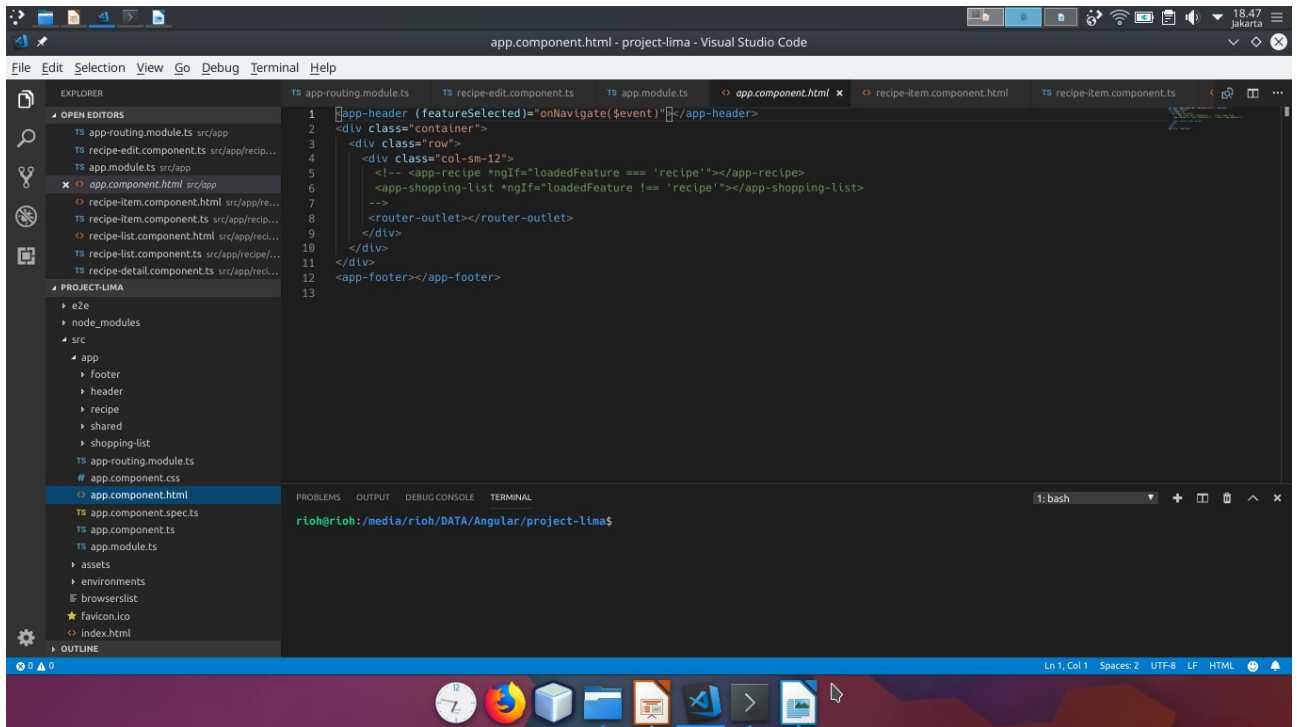
```
import { NgModule } from '@angular/core';
import { Routes, RouterModule } from '@angular/router';
import { RecipeComponent } from '../recipe/recipe.component';
import { ShoppingListComponent } from '../shopping-list/shopping-list.component';
import { RecipeStartComponent } from '../recipe/recipe-start/recipe-start.component';
import { RecipeDetailComponent } from '../recipe/recipe-detail/recipe-detail.component';
import { RecipeEditComponent } from '../recipe/recipe-edit/recipe-edit.component';

const appRoutes: Routes = [
  { path: '', redirectTo: 'recipe', pathMatch: 'full' },
  { path: 'recipes', component: RecipeComponent, children: [
    { path: '', component: RecipeStartComponent },
    { path: 'new', component: RecipeEditComponent },
    { path: ':id', component: RecipeDetailComponent },
    { path: ':id/edit', component: RecipeEditComponent },
  ] },
  { path: 'shopping-list', component: ShoppingListComponent },
];

@NgModule({
  imports: [RouterModule.forRoot(appRoutes)],
  exports: [RouterModule]
})
```

```
import { NgModule } from '@angular/core';
import { FormsModule } from '@angular/forms';
import { HttpModule } from '@angular/http';
import { AppRoutingModule } from './app-routing.module';
```

```
imports: [
  BrowserModule,
  FormsModule,
  HttpModule,
  AppRoutingModule
],
```



header.component.html - project-lima - Visual Studio Code

```
1 <nav class="navbar" navbar-default>
2   <div class="container-fluid">
3     <div class="navbar-header">
4       <a href="#" class="navbar-brand">Recipe Book</a>
5     </div>
6     <div class="collapse navbar-collapse">
7       <ul class="nav navbar-nav">
8         <li routerLinkActive="active">
9           <!-- <a href="#" (click)="onSelect('recipe')">Recipes</a> -->
10          <a routerLink="/recipes">Recipes</a>
11        </li>
12        <li routerLinkActive="active">
13          <!-- <a href="#" (click)="onSelect('shopping-list')">Shopping List</a> -->
14          <a routerLink="/shopping-list">Shopping List</a>
15        </li>
16      </ul>
17      <ul class="nav navbar-nav navbar-right">
18        <li class="dropdown" appDropdown>
19          <a style="cursor:pointer;" class="dropdown-toggle" role="button">Manage<span class="caret"></span></a>
20          <ul class="dropdown-menu">
21            <li>
22              <a style="cursor:pointer;">Save Data</a>
23            </li>
24            <li>
25              <a style="cursor:pointer;">Fetch Data</a>
26            </li>
27          </ul>
28        </li>
29      </ul>
30    </div>
31  </div>
32 </nav>
```

PROBLEMS OUTPUT DEBUG CONSOLE TERMINAL

rich@rich:/media/rich/GATA/Angular/project-lima\$

Ln 1, Col 1 Spaces: 2 UTF-8 LF HTML

header.component.ts - project-lima - Visual Studio Code

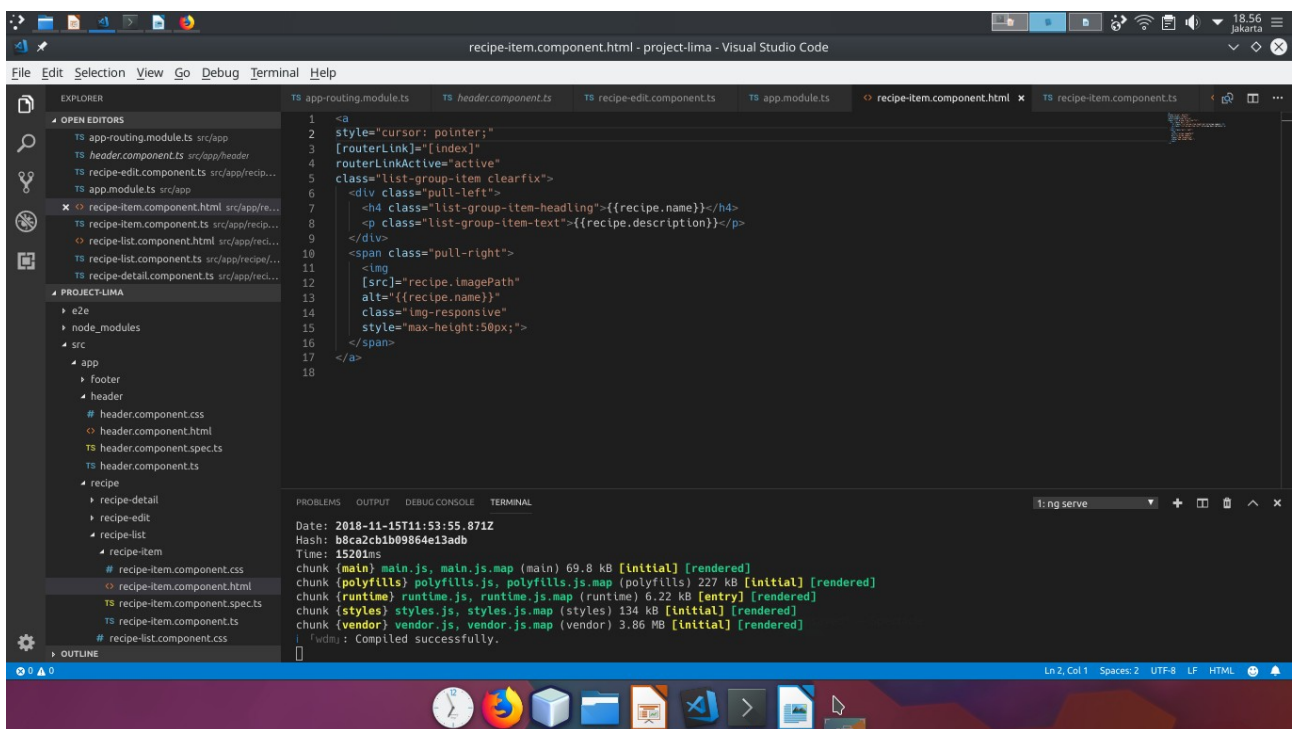

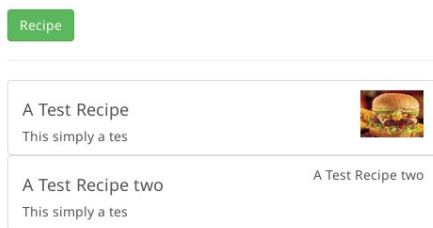
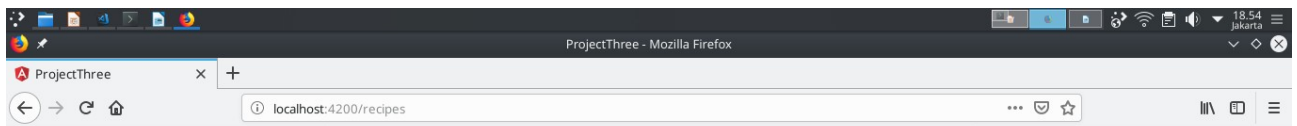
```
1 import { Component, OnInit, EventEmitter, Output } from '@angular/core';
2
3 @Component({
4   selector: 'app-header',
5   templateUrl: './header.component.html',
6   styleUrls: ['./header.component.css']
7 })
8 export class HeaderComponent implements OnInit {
9   // @Output() featureSelected= new EventEmitter<string>();
10
11   // onSelect(feature:string) {
12   //   this.featureSelected.emit(feature);
13   // }
14
15   constructor() { }
16
17   ngOnInit() {
18   }
19
20
21 }
```

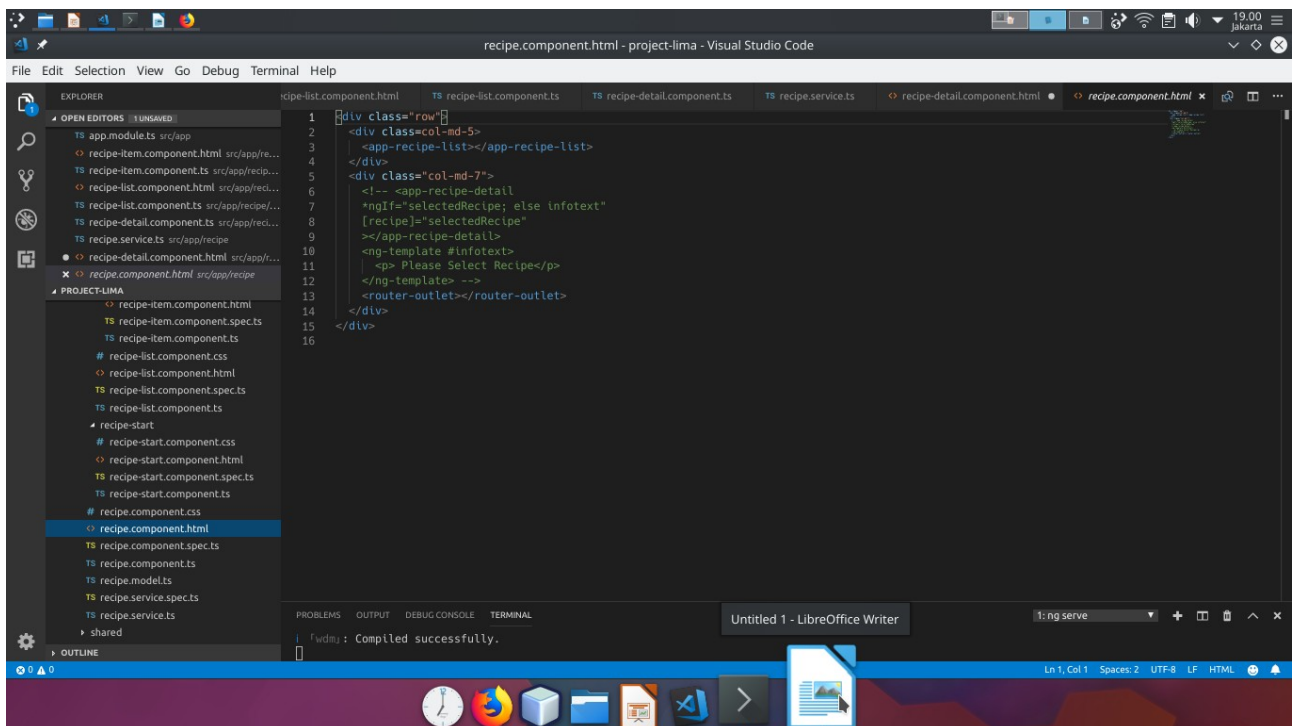
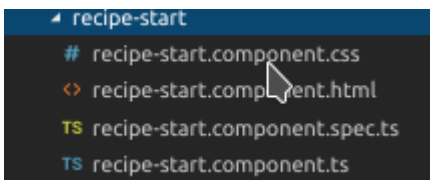
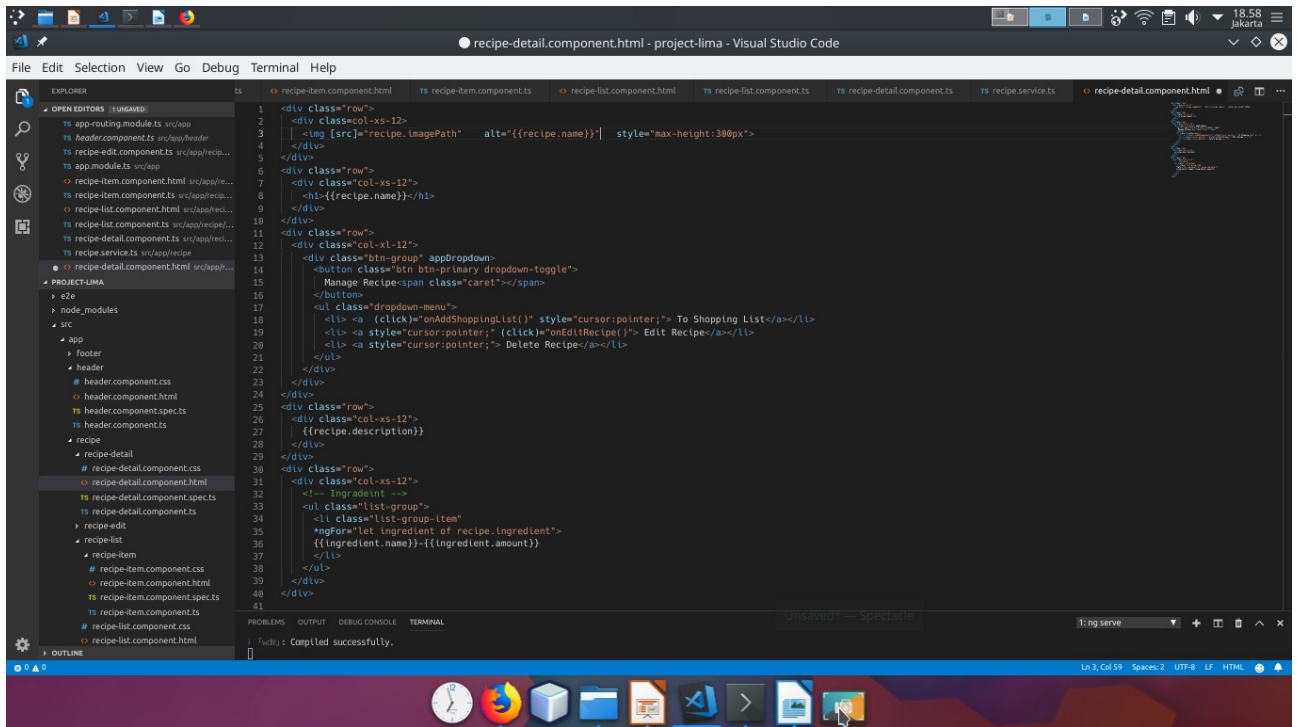
EXPLORER

- OPEN EDITORS
 - TS app-routing.module.ts src/app
 - TS header.component.ts src/app/header
 - TS recipe-edit.component.ts src/app/recipe...
 - TS app.module.ts src/app
 - recipe-item.component.html src/app/recipe...
 - TS recipe-item.component.ts src/app/recipe...
 - recipe-list.component.html src/app/recipe...
 - TS recipe-list.component.ts src/app/recipe...
 - recipe-detail.component.ts src/app/recipe...
- PROJECT-LIMA
 - e2e
 - node_modules
 - src
 - app
 - Footer
 - header
 - header.component.css
 - header.component.html
 - header.component.spec.ts
 - header.component.ts
 - recipe
 - shared
 - shopping-list
 - app-routing.module.ts
 - app.component.css
 - app.component.html
 - app.component.spec.ts
 - app.component.ts
 - app.module.ts
 - assets
 - OUTLINE

PROBLEMS OUTPUT DEBUG CONSOLE TERMINAL

Ln 20, Col 2 Spaces: 2 UTF-8 LF TypeScript 3.1.4





recipe-detail.component.ts - project-lima - Visual Studio Code

```
1 import { Component, OnInit, Input } from '@angular/core';
2 import { Recipe } from '../recipe.model';
3 import { RecipeService } from '../recipe.service';
4 import { ActivatedRoute, Params, Router } from '@angular/router';
5
6 @Component({
7   selector: 'app-recipe-detail',
8   templateUrl: './recipe-detail.component.html',
9   styleUrls: ['./recipe-detail.component.css']
10 })
11 export class RecipeDetailComponent implements OnInit {
12   // @Input() recipe: Recipe;
13   recipe: Recipe;
14   id: number;
15
16   constructor(private recipeService: RecipeService, private route: ActivatedRoute, private router: Router) {}
17
18   ngOnInit() {
19     this.route.params
20       .subscribe(
21         (params: Params) => {
22           this.id = params['id'];
23           this.recipe = this.recipeService.getRecipe(this.id);
24         }
25       )
26   }
27
28   // membuat method onAddShoppingList
29   onAddShoppingList() {
30     this.recipeService.addIngredientsShoppingList(this.recipe.ingredient);
31   }
32
33   onEditRecipe() {
34     this.router.navigate(['edit'], {relativeTo: this.route});
35   }
36 }
```

PROBLEMS OUTPUT DEBUG CONSOLE TERMINAL

1: ng serve

Ln 16, Col 82 Spaces: 2 UTF-8 LF TypeScript 3.1.4

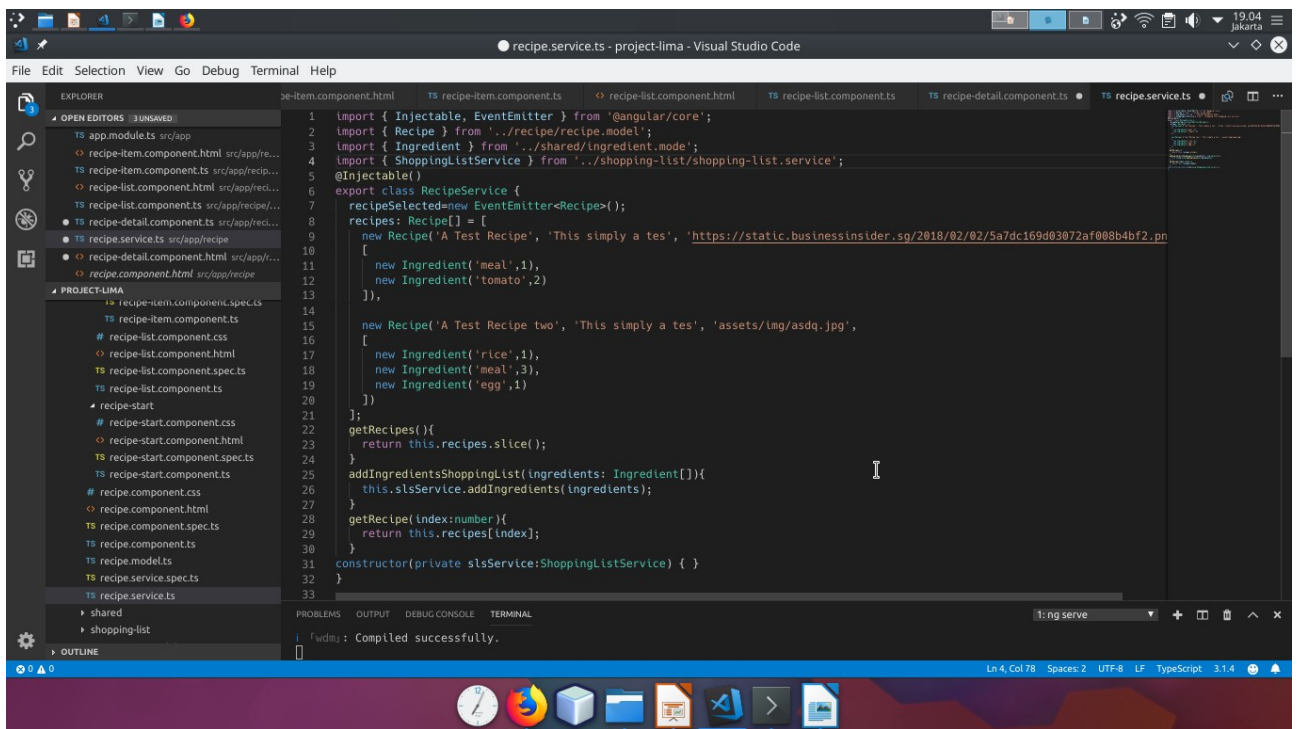
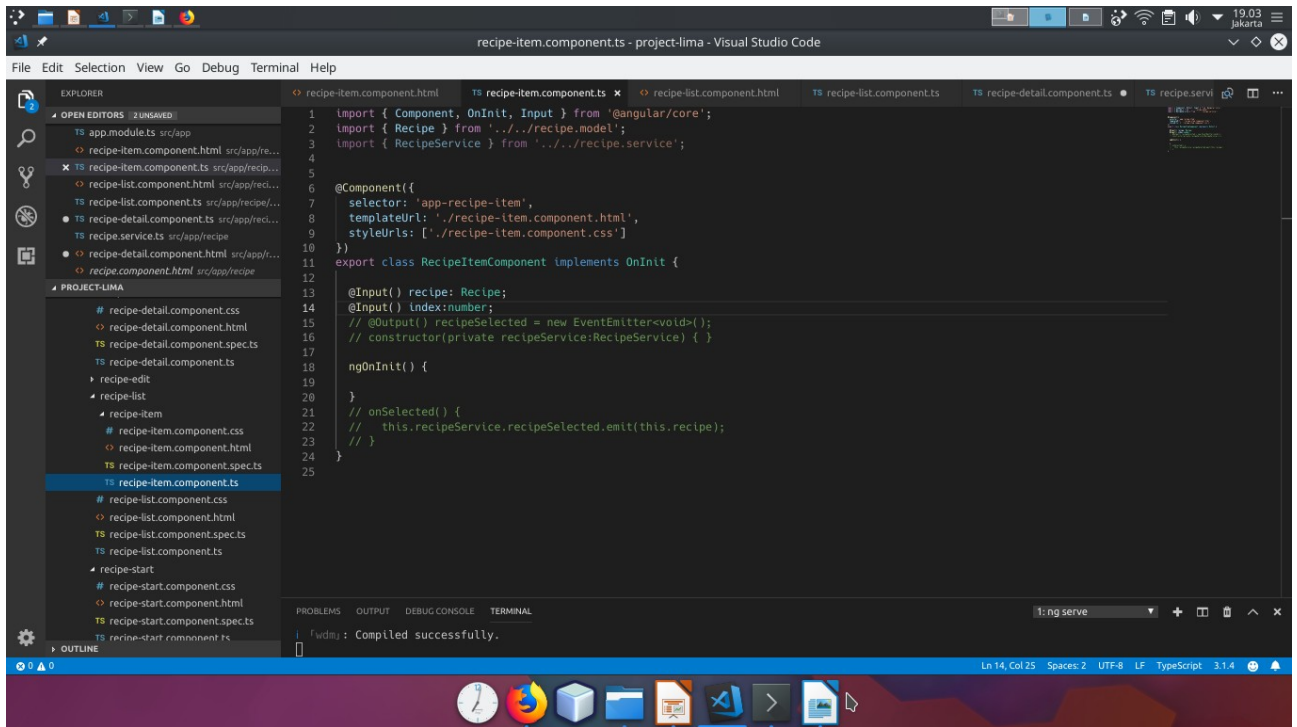
recipe-item.component.html - project-lima - Visual Studio Code

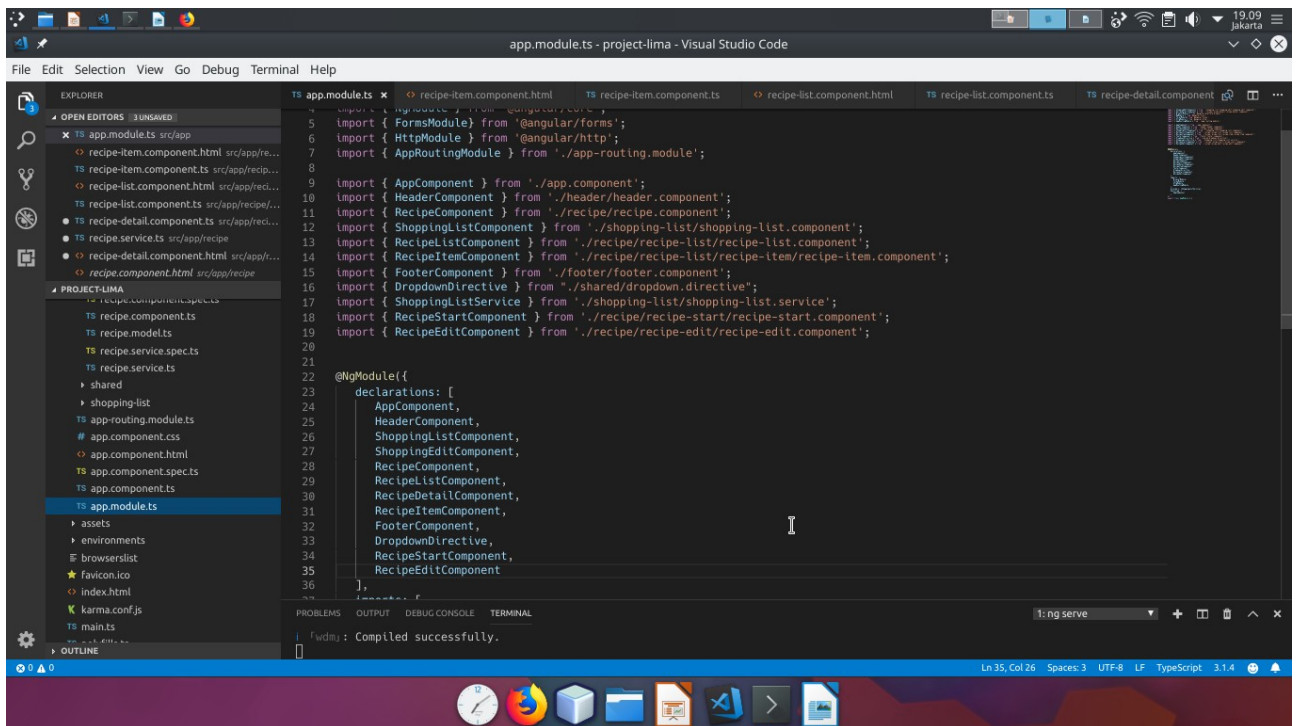
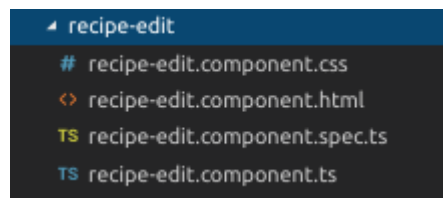
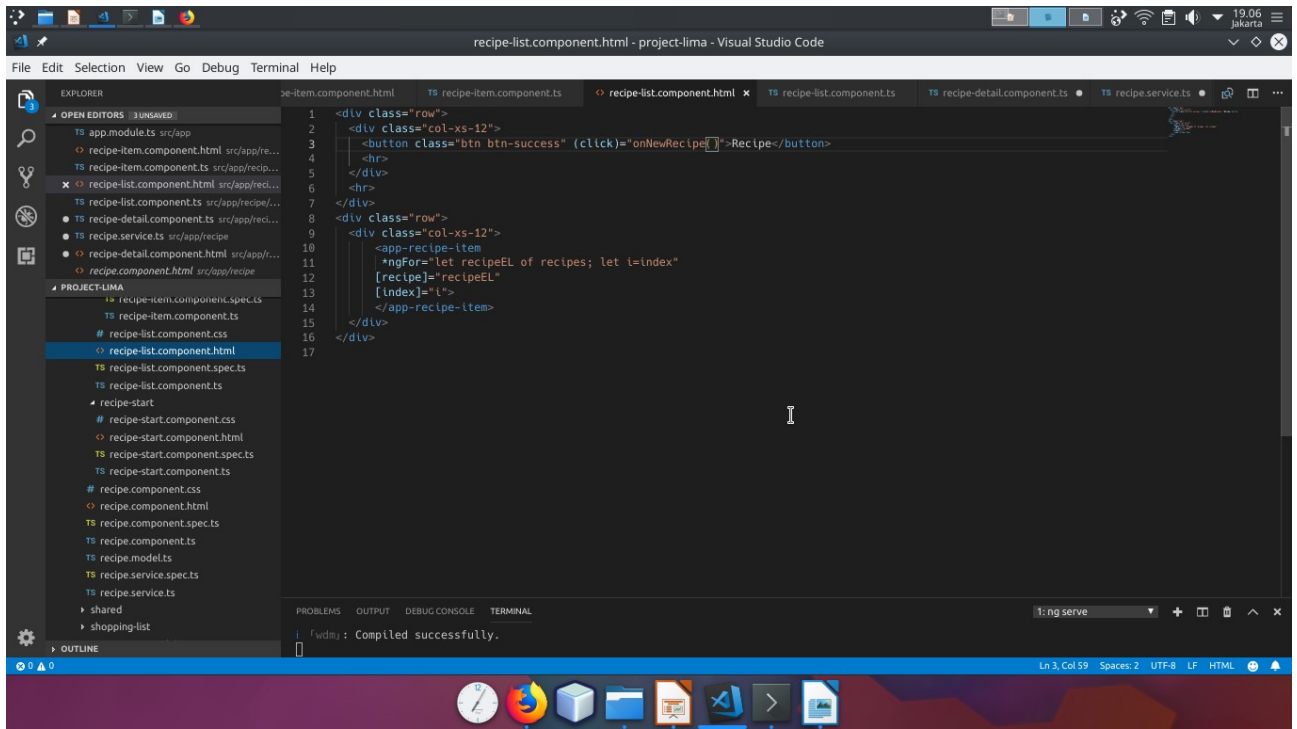
```
1 <a
2   style="cursor: pointer;"
3   [routerLink]="[index]"
4   routerLinkActive="active"
5   class="list-group-item clearfix">
6   <div class="pull-left">
7     <h4 class="list-group-item-heading">{{recipe.name}}</h4>
8     <p class="list-group-item-text">{{recipe.description}}</p>
9   </div>
10   <span class="pull-right">
11     <img
12       [src]="recipe.imageUrl"
13       alt="{{recipe.name}}"
14       class="img-responsive"
15       style="max-height: 50px;">
16   </span>
17 </a>
```

PROBLEMS OUTPUT DEBUG CONSOLE TERMINAL

1: ng serve

Ln 2, Col 1 Spaces: 2 UTF-8 LF HTML





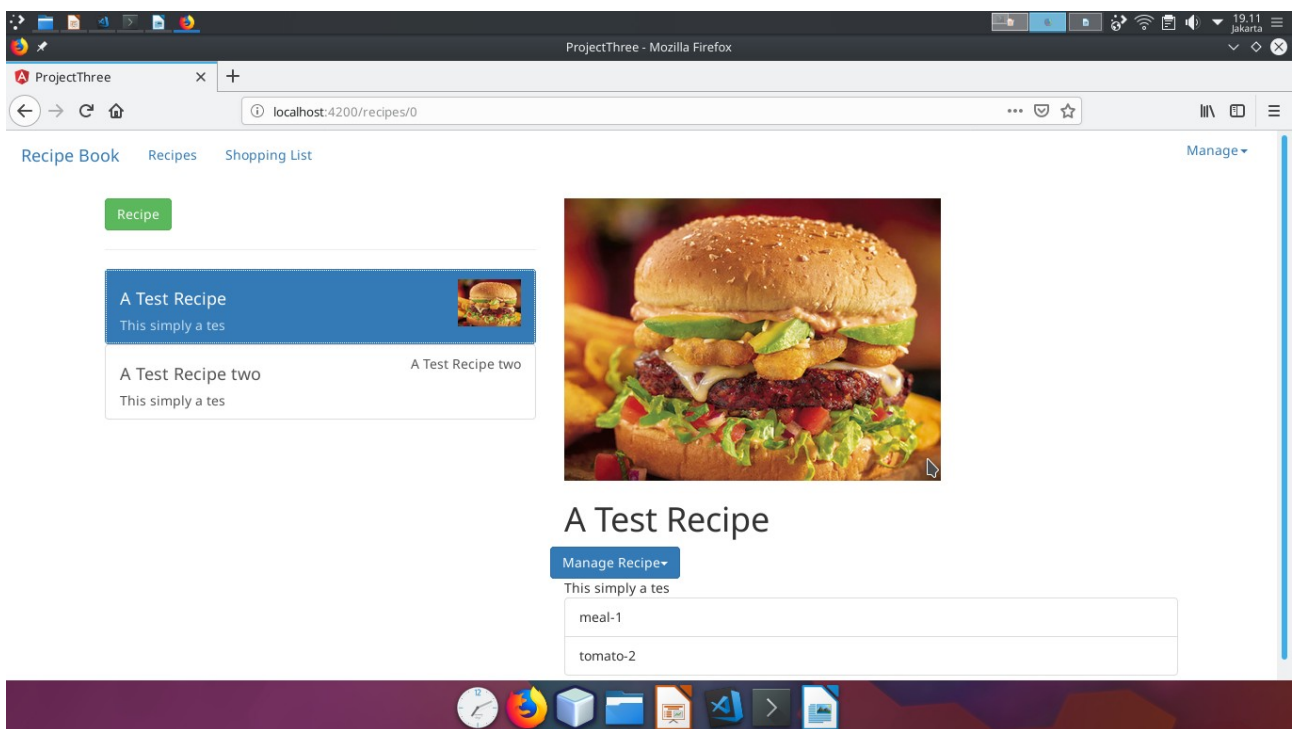
recipe-edit.component.ts - project-lima - Visual Studio Code

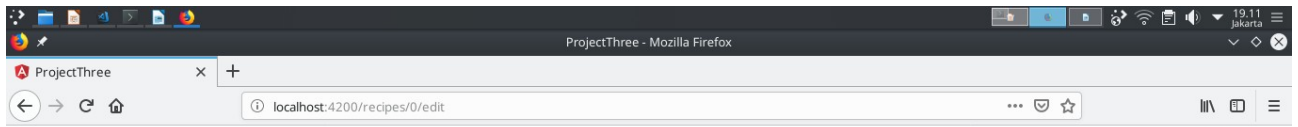
```
1 import { Component, OnInit } from '@angular/core';
2 import { ActivatedRoute, Params } from '@angular/router';
3
4 @Component({
5   selector: 'app-recipe-edit',
6   templateUrl: './recipe-edit.component.html',
7   styleUrls: ['./recipe-edit.component.css']
8 })
9 export class RecipeEditComponent implements OnInit {
10   id:number;
11   editMode=false;
12   constructor(private route:ActivatedRoute) {}
13
14   ngOnInit() {
15     this.route.params
16     .subscribe(
17       (params:Params)=>{
18         this.id=params['id'];
19         this.editMode=params['id']!=null;
20       }
21     );
22     console.log(this.editMode);
23   }
24 }
25
26
27
```

PROBLEMS OUTPUT DEBUG CONSOLE TERMINAL

ng serve

Ln 11, Col 16 Spaces: 2 UTF-8 LF TypeScript 3.1.4






Recipe

recipe-edit works!

A Test Recipe

This simply a tes



A Test Recipe two

This simply a tes

A Test Recipe two

