

blinkit

India's Last Minute App

FILTER PANEL

Outlet Location Type

All

Outlet Size

All

Item Type

All

\$1.20M

TOTAL SALES



\$141

AVG SALES



8523

NO. OF ITEMS



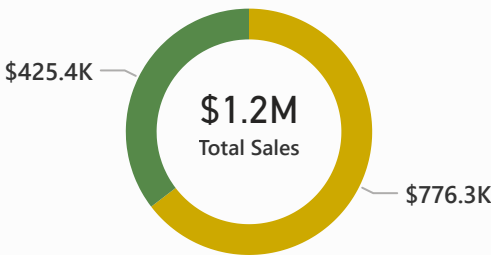
3.9

AVG RATINGS



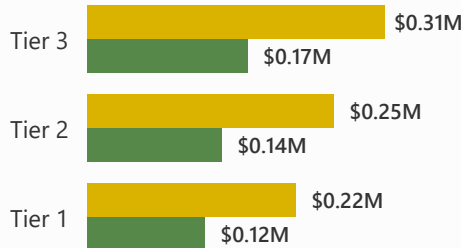
FAT CONTENT

Low Fat Regular



FAT BY OUTLET

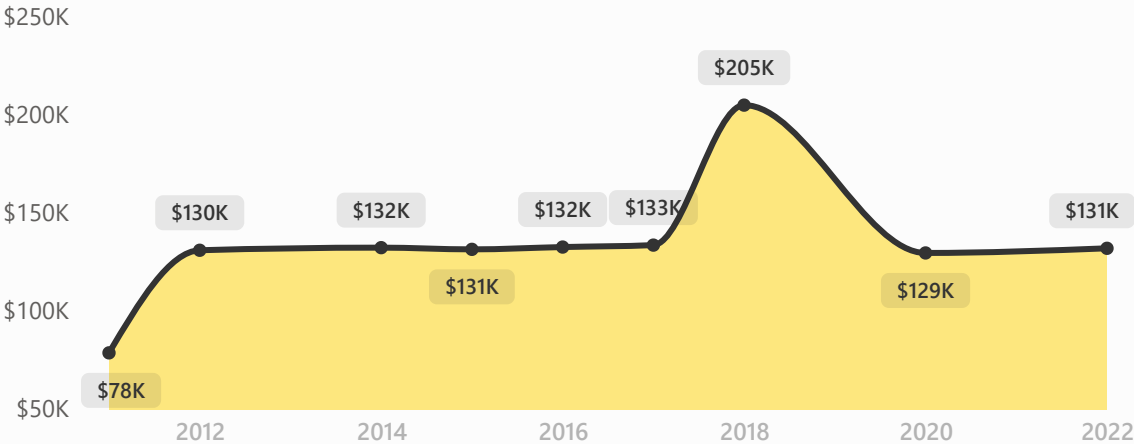
Low Fat Regular



ITEM TYPE

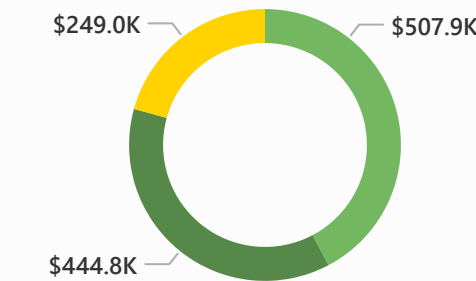


OUTLET ESTABLISHMENT

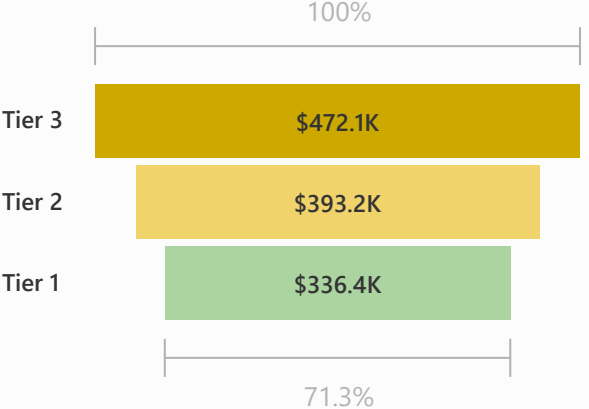


OUTLET SIZE

Medium Small High



OUTLET LOCATION



OUTLET TYPE

Outlet Type	Total Sales	No. of Items	Avg Sales	Avg Ratings	Item Visibility
Supermarket Type2	\$131.5K	928	\$142	4	0.06
Grocery Store	\$151.9K	1083	\$140	4	0.10
Supermarket Type1	\$787.5K	5577	\$141	4	0.06
Supermarket Type3	\$130.7K	935	\$140	4	0.06