



Abdulrahman Kanoo
Dialysis Center



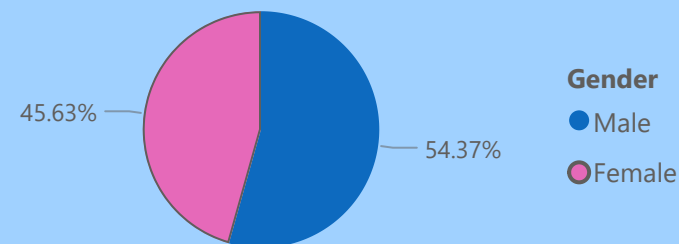
No of Patient's by Governorate

- Governorate
- ☐ Bahrain North...
 - ☐ Bahrain Southe...
 - ☐ Capital
 - ☐ Muharraq

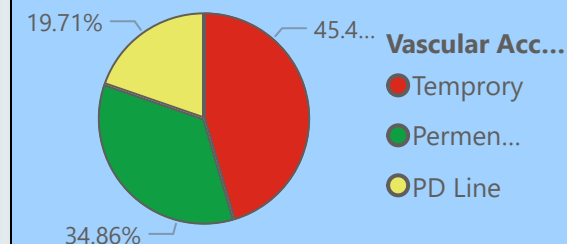
Total Patients in 2024

350

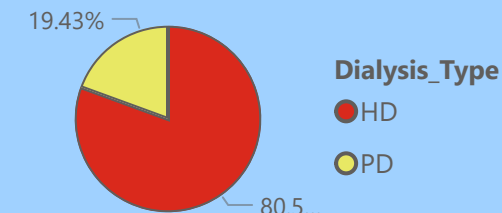
Total Pt. Distributiony Gender



Vascular Access Distribution



Dialysis Type of total Patients



Key Performance Indicators

Average of Hemoglobin

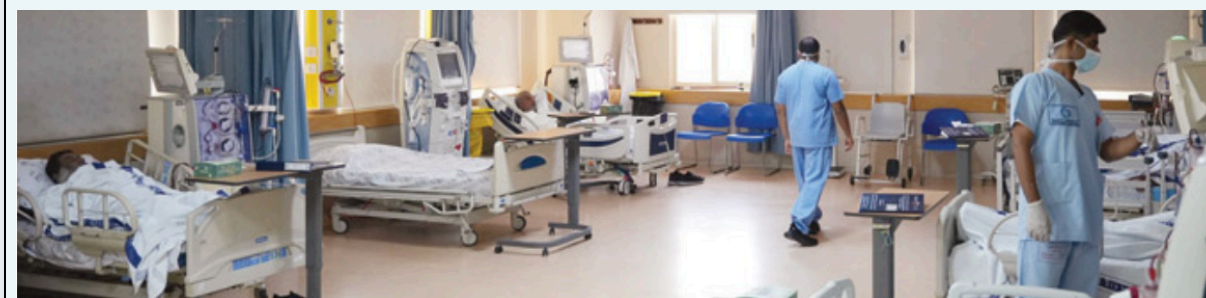
11.90✓
Goal: 11 (+8.18%)

Average of Kt/V

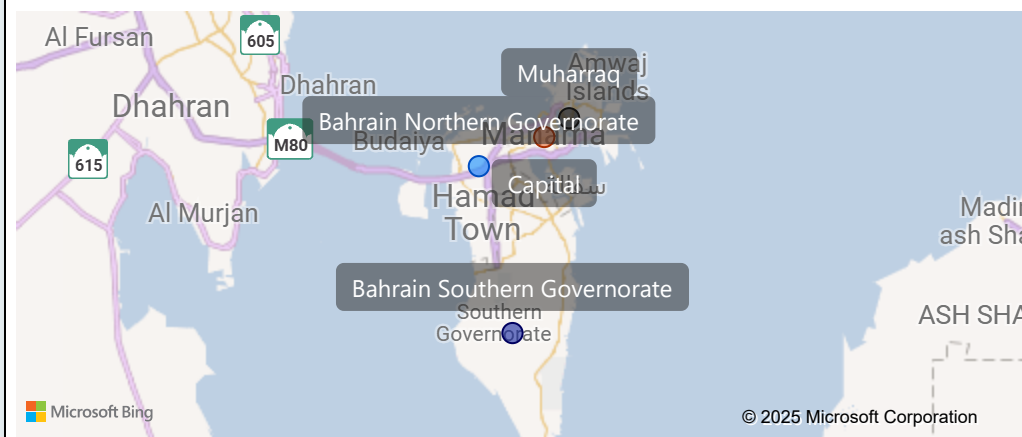
1.99✓
Goal: 1.50 (+32.67%)

Average of Satisfaction

5.00✓
Goal: 5.00 (+0%)



Bahrain Governorates and Governorate



Governorate ● Bahrain Northern Gove... ● Bahrain Souther... ● Capital ● Muharraq

Impact of Missed Sessions on KPI

