

Cucumber Report

Jun 11, 2023, 8:49:13 p.m.

Start : Jun 11, 8:48:49.990 p.m.

End : Jun 11, 8:49:10.259 p.m.

Duration : 20.269 s

Features

Scenarios

Steps

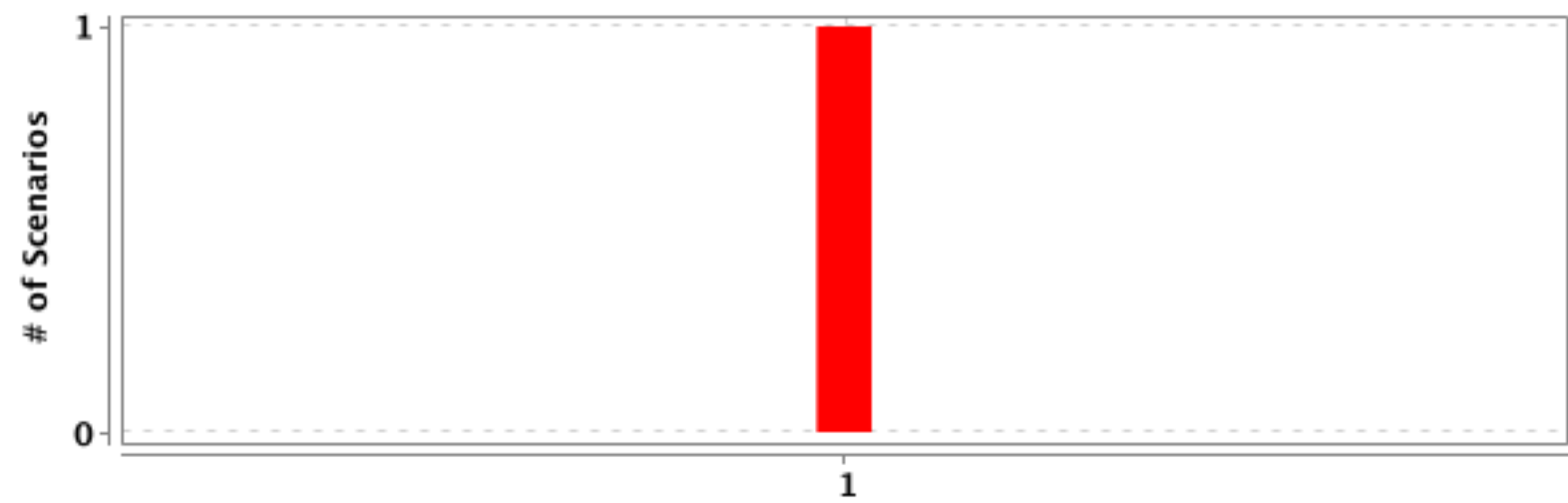
PASSED - 0
FAILED - 1
SKIPPED - 0

PASSED - 0
FAILED - 1
SKIPPED - 0

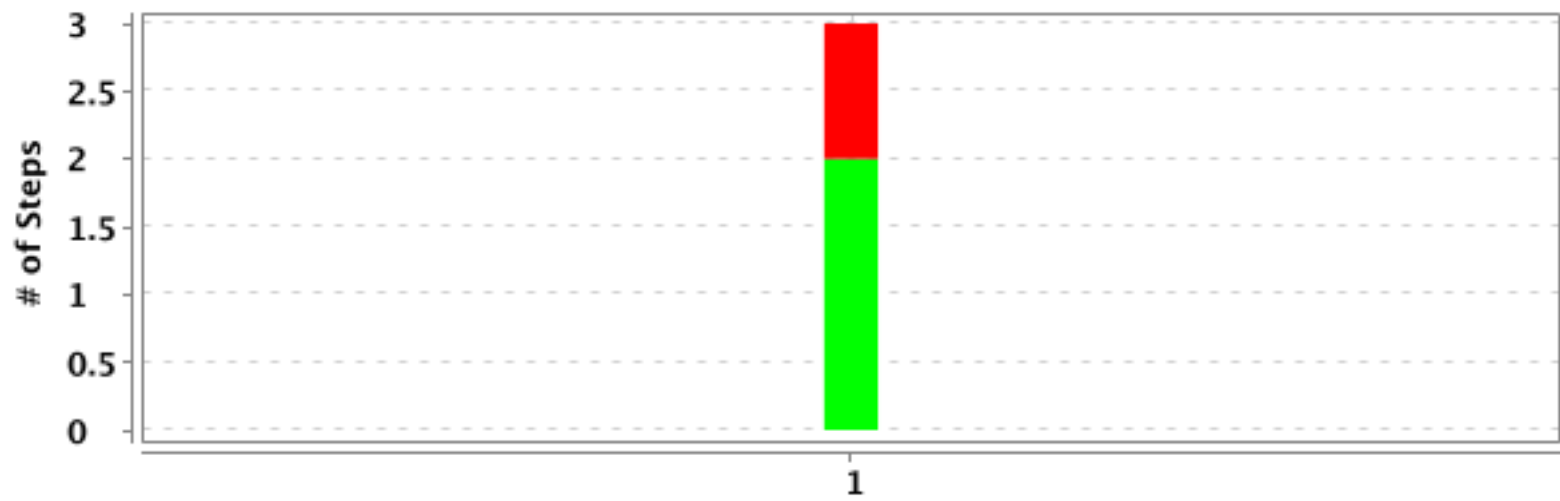
PASSED - 2
FAILED - 1
SKIPPED - 0



Feature		Scenario				Step			
Name	Duration	T	P	F	S	T	P	F	S
<u>Validating that Login</u>	20.269 s	1	0	1	0	3	2	1	0





#	Feature Name	T	P	F	S	Duration
1	<u>Validating that Login</u>	1	0	1	0	20.269 s

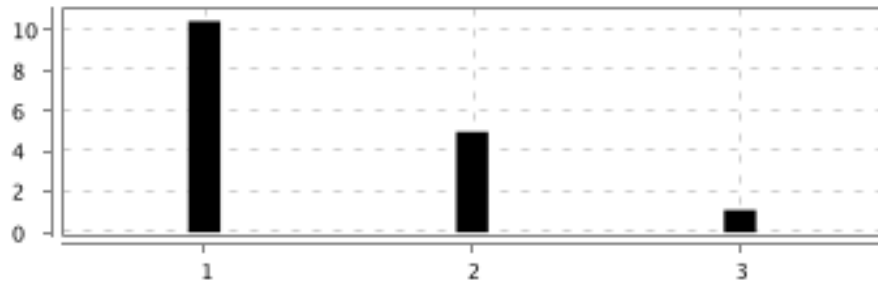



#	Feature Name	Scenario Name	T	P	F	S	Duration
1	<u>Validating that Login</u>	<u>(Failed Scenario for ScreenShot)Validate that a user is not able to login with invalid password</u>	3	2	1	0	20.251 s


Validating that Login

FAILED	DURATION - 20.269 s	Scenarios Total - 1 Pass - 0 Fail - 1 Skip - 0		Steps Total - 3 Pass - 2 Fail - 1 Skip - 0	
/ 8:48:49.990 p.m. // 8:49:10.259 p.m. /					

(Failed Scenario for ScreenShot)Validate that a user is not able to login with invalid password

<div>FAILED</div>	<div>DURATION - 20.251 s</div>	<div></div>	<div>Steps</div> <div>Total - 3</div> <div>Pass - 2</div> <div>Fail - 1</div> <div>Skip - 0</div>	<div></div>
<div>/ 8:48:50.008 p.m. // 8:49:10.259 p.m. /</div>				
<div>Validating that Login</div>				

#	Step / Hook Details	Status	Duration
1	Given navigate to web page	PASSED	10.410 s
2	And I click on the sign in button and fill the forms up with valid "nourakcay1034@gmail.com" and "Calgary1@1"	PASSED	4.948 s
3	Then as a user I should be able to see my name on the right hand side of the search icon and to see home page after login org.openqa.selenium.NoSuchElementException: no such element: Unable to locate element: {"method":"xpath","selector":"//span[text()='Hello, nour']"} (Session info: chrome=114.0.5735.106) For documentation on this error, please visit: https://selenium.dev/exceptions/#no_such_element Build info: version: '4.8.1', revision: '8ebccac989' System info: os.name: 'Mac OS X', os.arch: 'x86_64', os.version: '12.6.6', java.version: '19.0.2' Driver info: org.openqa.selenium.chrome.ChromeDriver Command: [8c8c8b599a2703f9db0f9c99e460837d, findElement {using=xpath, value=//span[text()='Hello, nour']}] Capabilities {acceptInsecureCerts: false, browserName: chrome, browserVersion: 114.0.5735.106, chrome: {chromedriverVersion: 114.0.5735.90 (386bc09e8f4f..., userDataDir: /var/folders/7w/g8k7hkg930d...}, goog:chromeOptions: {debuggerAddress: localhost:51967}, networkConnectionEnabled: false, pageLoadStrategy: normal, platformName: MAC, proxy: Proxy(), se.cdp: ws://localhost:51967/devtoo..., se.cdpVersion: 114.0.5735.106, setWindowRect: true, strictFileInteractability: false, timeouts: {implicit: 0, pageLoad: 300000, script: 30000}, unhandledPromptBehavior: dismiss and notify, webauthn:extension:credBlob: true, webauthn:extension:largeBlob: true, webauthn:extension:minPinLength: true, webauthn:extension:prf: true, webauthn:virtualAuthenticators: true} Session ID: 8c8c8b599a2703f9db0f9c99e460837d at java.base/jdk.internal.reflect.DirectConstructorHandleAccessor.newInstance(DirectConstructorHandleAccessor.java:67) at java.base/java.lang.reflect.Constructor.newInstanceWithCaller(Constructor.java:500) at java.base/java.lang.reflect.Constructor.newInstance(Constructor.java:484) at org.openqa.selenium.remote.codec.w3c.W3CHttpResponseCodec.createException(W3CHttpResponseCodec.java:200)	FAILED	1.097 s

#	Step / Hook Details	Status	Duration
	<pre> at org.openqa.selenium.remote.codec.w3c.W3CHttpResponseCodec.decode(W3CHttpResponseCodec.java:133) at org.openqa.selenium.remote.codec.w3c.W3CHttpResponseCodec.decode(W3CHttpResponseCodec.java:53) at org.openqa.selenium.remote.HttpCommandExecutor.execute(HttpCommandExecutor.java:184) at org.openqa.selenium.remote.service.DriverCommandExecutor.invokeExecute(DriverCommandExecutor.java:167) at org.openqa.selenium.remote.service.DriverCommandExecutor.execute(DriverCommandExecutor.java:142) at org.openqa.selenium.remote.RemoteWebDriver.execute(RemoteWebDriver.java:543) at org.openqa.selenium.remote.ElementLocation\$ElementFinder\$2.findElement(ElementLocation.java:162) at org.openqa.selenium.remote.ElementLocation.findElement(ElementLocation.java:60) at org.openqa.selenium.remote.RemoteWebDriver.findElement(RemoteWebDriver.java:352) at org.openqa.selenium.remote.RemoteWebDriver.findElement(RemoteWebDriver.java:344) at org.openqa.selenium.support.pagefactory.DefaultElementLocator.findElement(DefaultElementLocator.java:70) at org.openqa.selenium.support.pagefactory.internal.LocatingElementHandler.invoke(LocatingElementHandler.java:39) at jdk.proxy2/jdk.proxy2.\$Proxy2.isDisplayed(Unknown Source) at StepDefinitions.AmazonSteps. asAUserIShouldBeAbleToSeeMyNameOnTheRightHandSideOfTheSearchIconAndToSeeHomePageAfterLogin(AmazonSteps.java:27) at ?.as a user I should be able to see my name on the right hand side of the search icon and to see home page after login(file:///Users/ nurdane/IdeaProjects/Clariti_Amazon_UIProject/src/test/java/FeatureFiles/AmazonFailed.feature:6) * Not displayable characters are replaced by '?'. </pre>		
	<p>AFTER - StepDefinitions.Hooks.afterScenario(io.cucumber.java.Scenario)</p> <p>(Failed Scenario for ScreenShot)Validate that a user is not able to login with invalid password</p> 	PASSED	3.766 s