

Tableau Public - Book1

FileDataWindowHelp

←→↶↷↺↻

ConnectionsAdd

top100banks2017-12-31 (1)
Microsoft Excel

top100banks2017-12-31
Microsoft Excel

Sheets

☐ Use Data Interpreter

Data Interpreter might be able to clean your Microsoft Excel workbook.

Sheet1

New Union

New Table Extension

Sheet1 (Multiple Connections)

Filters
0Add

Sheet1

Need more data?

Drag tables here to relate them. [Learn more](#)

Sheet15 fields 120 rows100→rows

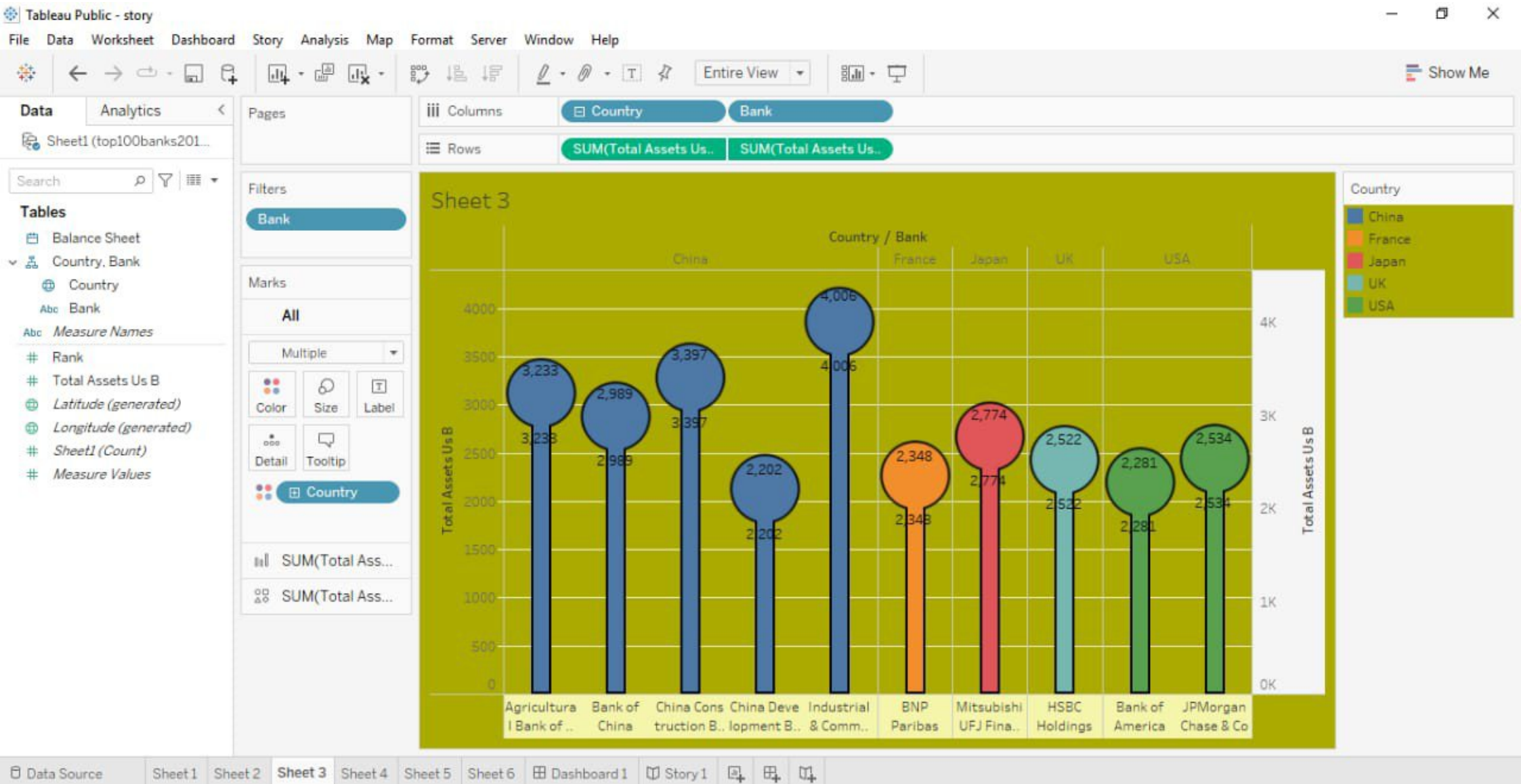
Name
Sheet1

Fields

Type	Field Name	Physical Table	Remote Fi...
#	Rank	Sheet1	rank
Abc	Bank	Sheet1	bank
🌐	Country	Sheet1	country

# Sheet1	Abc Sheet1	🌐 Sheet1	# Sheet1	📅 Sheet1
Rank	Bank	Country	Total Assets Us B	Balance Sheet
1	Industrial & Commercial Ban...	China	4,005.58	31-12-2017
2	China Construction Bank Corp	China	3,397.13	31-12-2017
3	Agricultural Bank of China	China	3,232.68	31-12-2017
4	Bank of China	China	2,989.16	31-12-2017
5	Mitsubishi UFJ Financial Group	Japan	2,773.82	31-12-2017
6	JPMorgan Chase & Co	USA	2,533.60	31-12-2017
7	HSBC Holdings	UK	2,521.77	31-12-2017

Data SourceSheet1



story board

<

Top banks according rank and assests

Top banks according to total assets

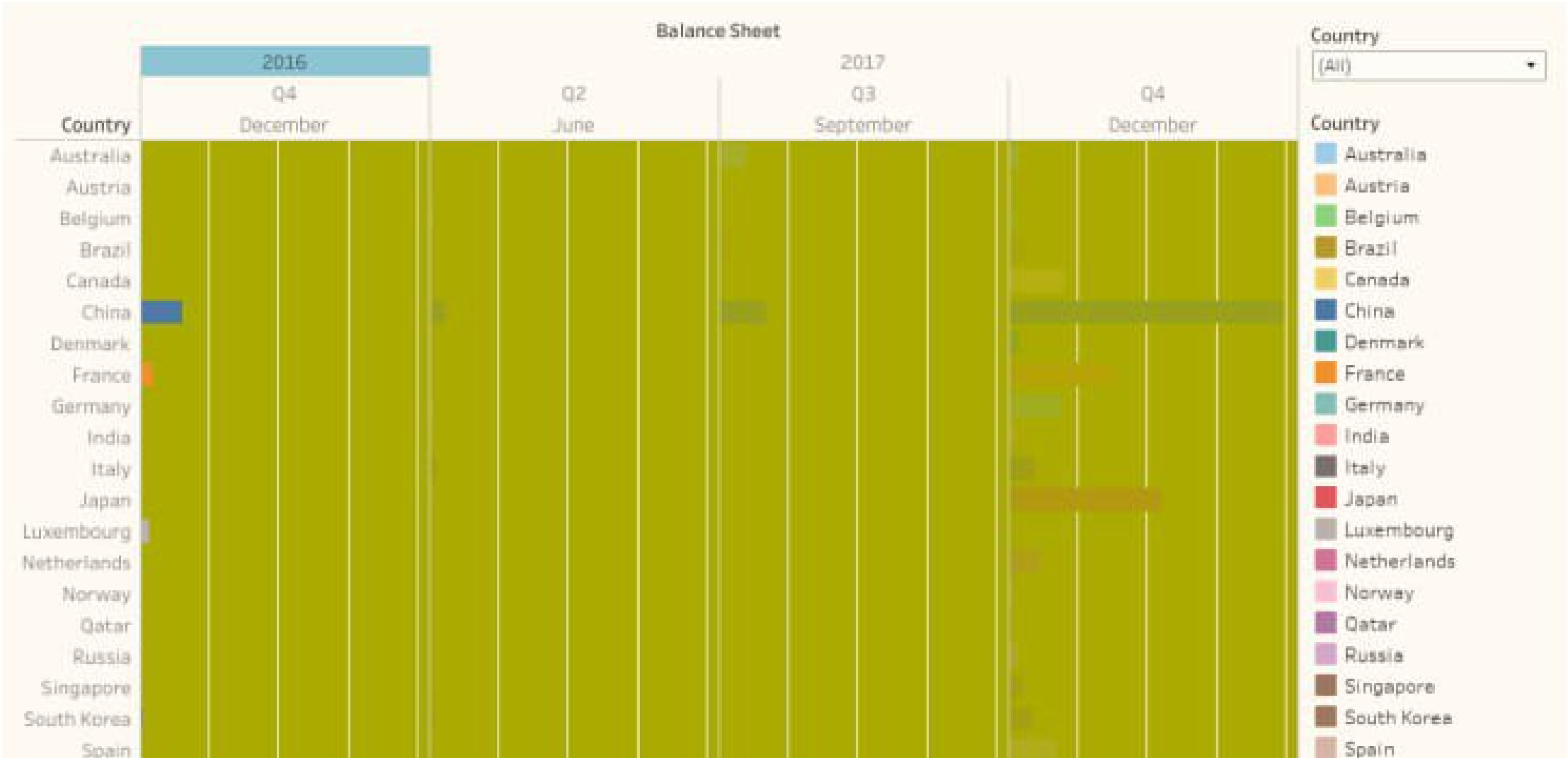
Top banks according to country based on total assets

Top 10 countries with assest proportion

Country with total assets using funnel in increasing order

Total assets analysis according to year and quarter

>



Story Layout <

Blank Duplicate

Blank

Duplicate

Sheet 2

Sheet 3

Sheet 4

Sheet 5

Sheet 6

Dashboard 1

A Drag to add text

☒ Show title

Size

Story (1016 x 964)



Data Source

Sheet 1

Sheet 2

Sheet 3

Sheet 4

Sheet 5

Sheet 6

Dashboard 1

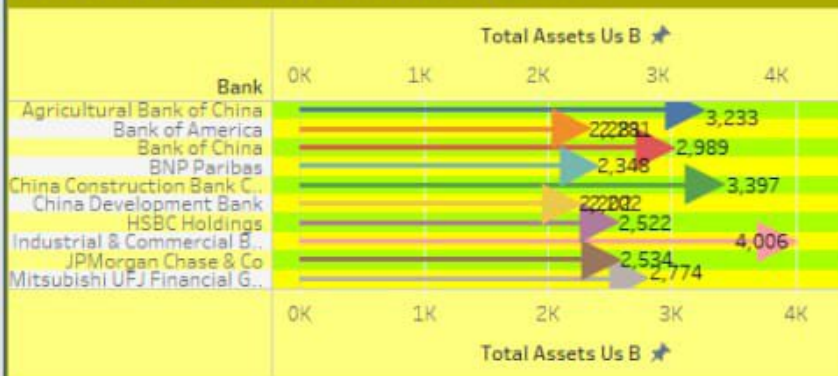
Story 1

田	
---	--

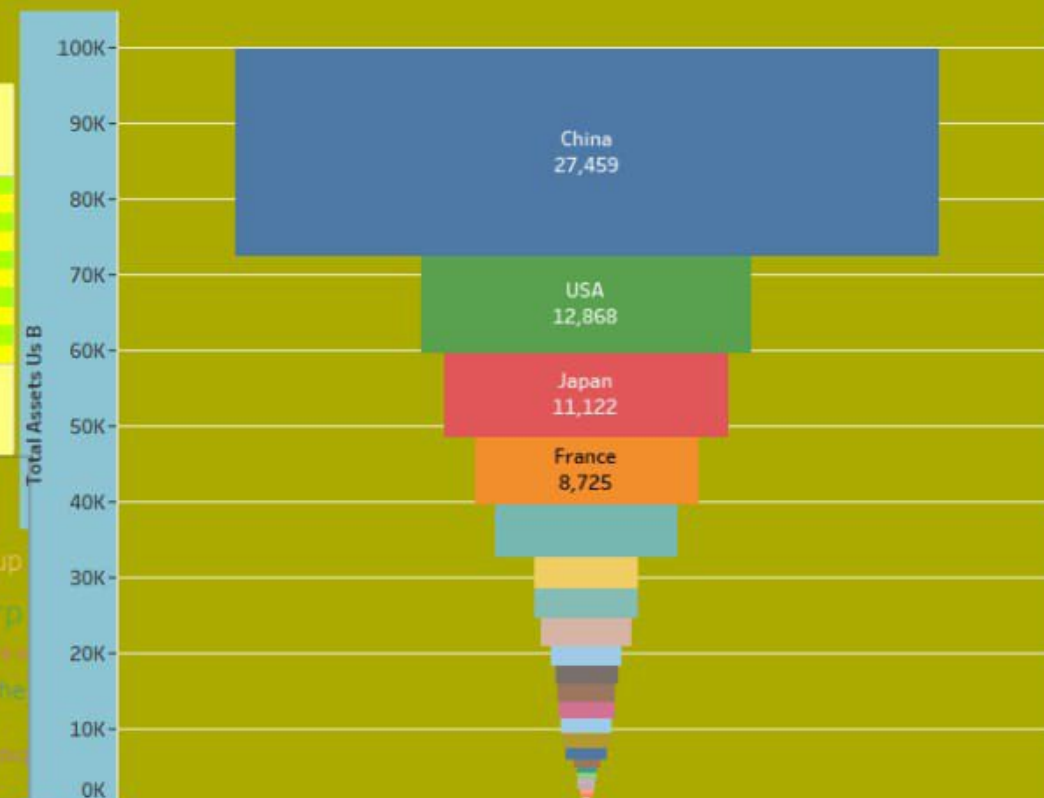
Financial analysis of banks

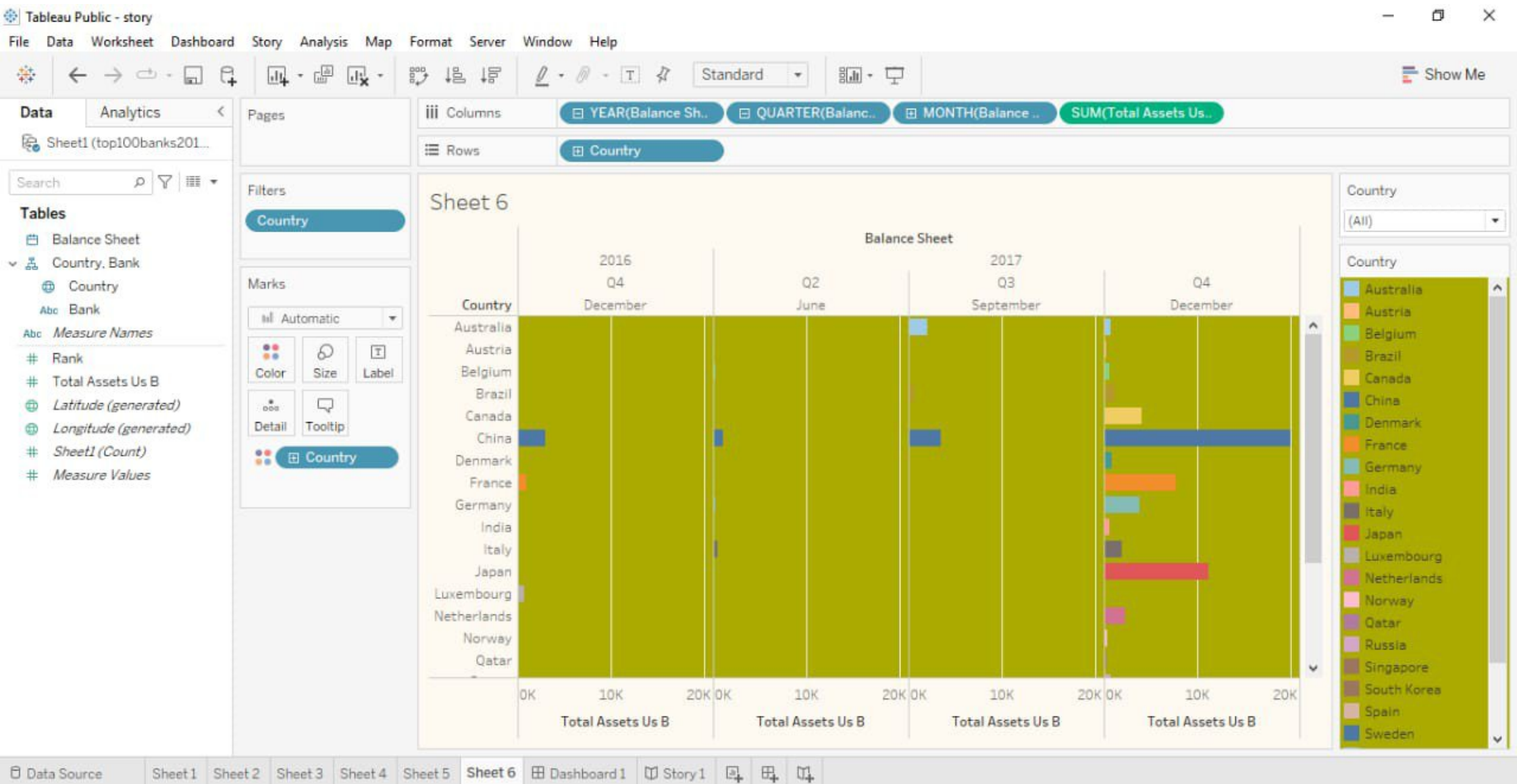
funnel chart to display the total assests of banks a county

top banks according rank and assests



word cloud to understand the assests of banks





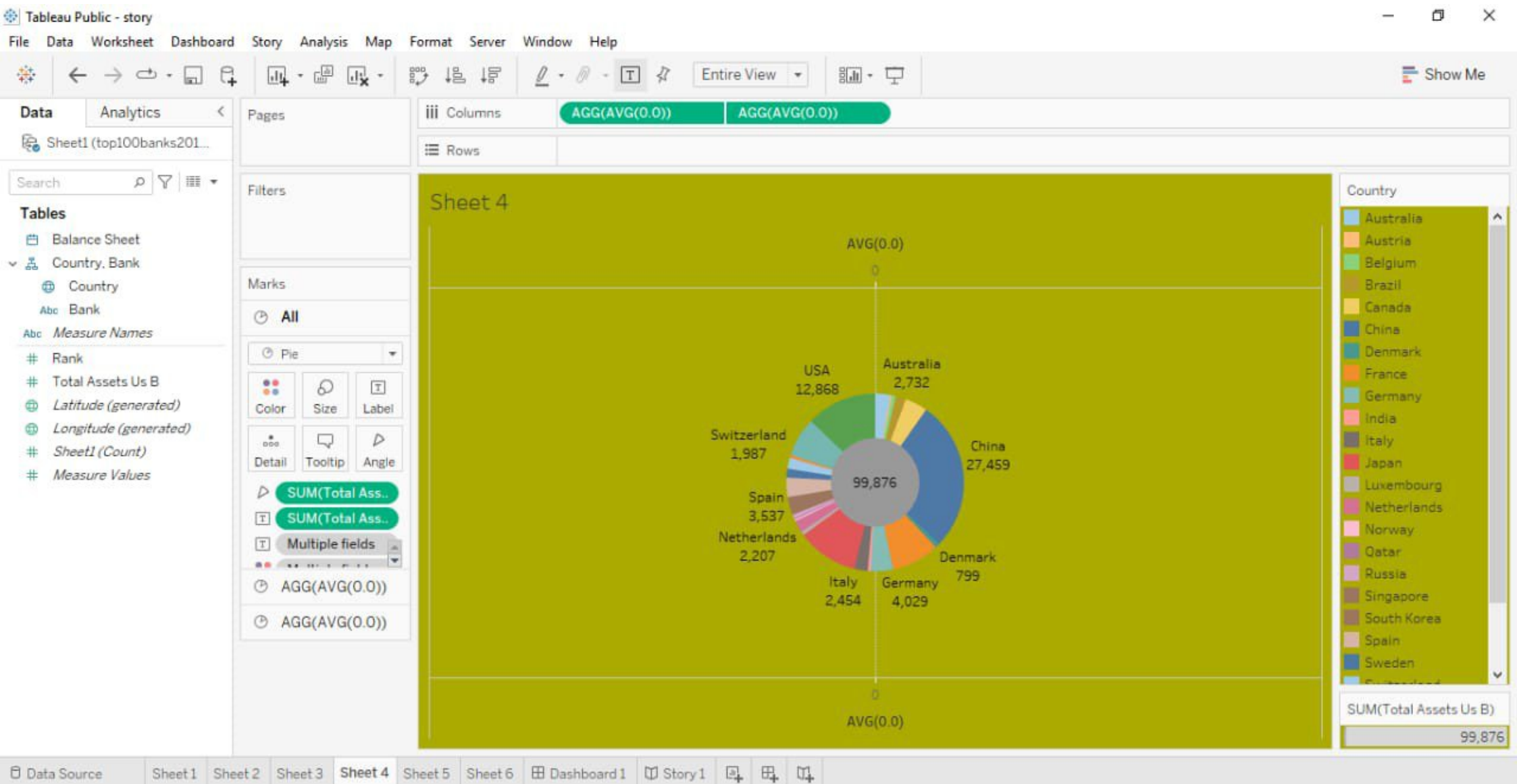


Tableau Public - Book1

FileDataWindowHelp

←→↶↷↺↻

ConnectionsAdd

top100banks2017-12-31 (1)
Microsoft Excel

Sheets

☐ Use Data Interpreter

Data Interpreter might be able to clean your Microsoft Excel workbook.

Sheet1

New Union

New Table Extension

Sheet1 (top100banks2017-12-31 (1))

Filters
0Add

Sheet1

Need more data?

Drag tables here to relate them. [Learn more](#)

Sheet15 fields 120 rows100→rows

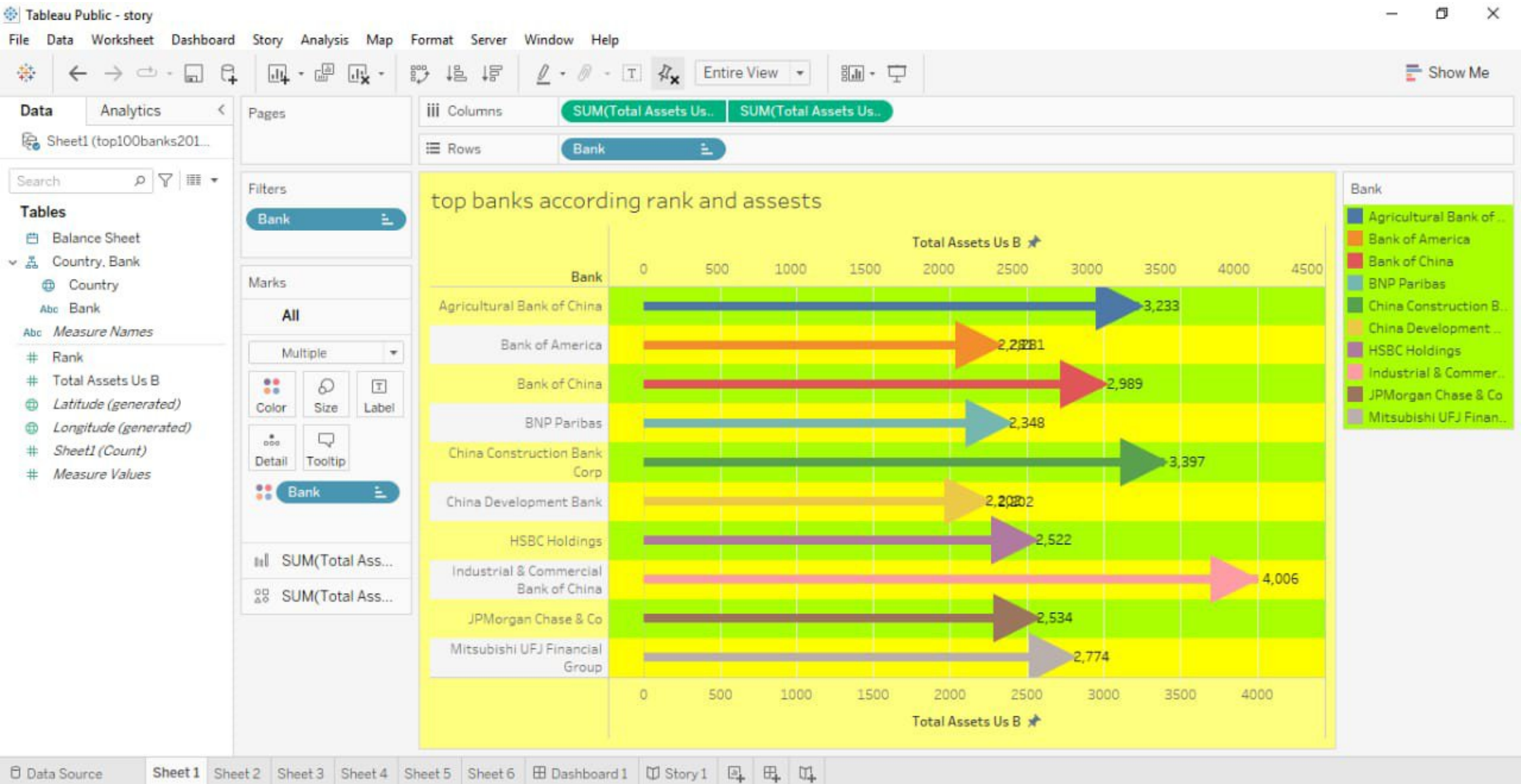
Name
Sheet1

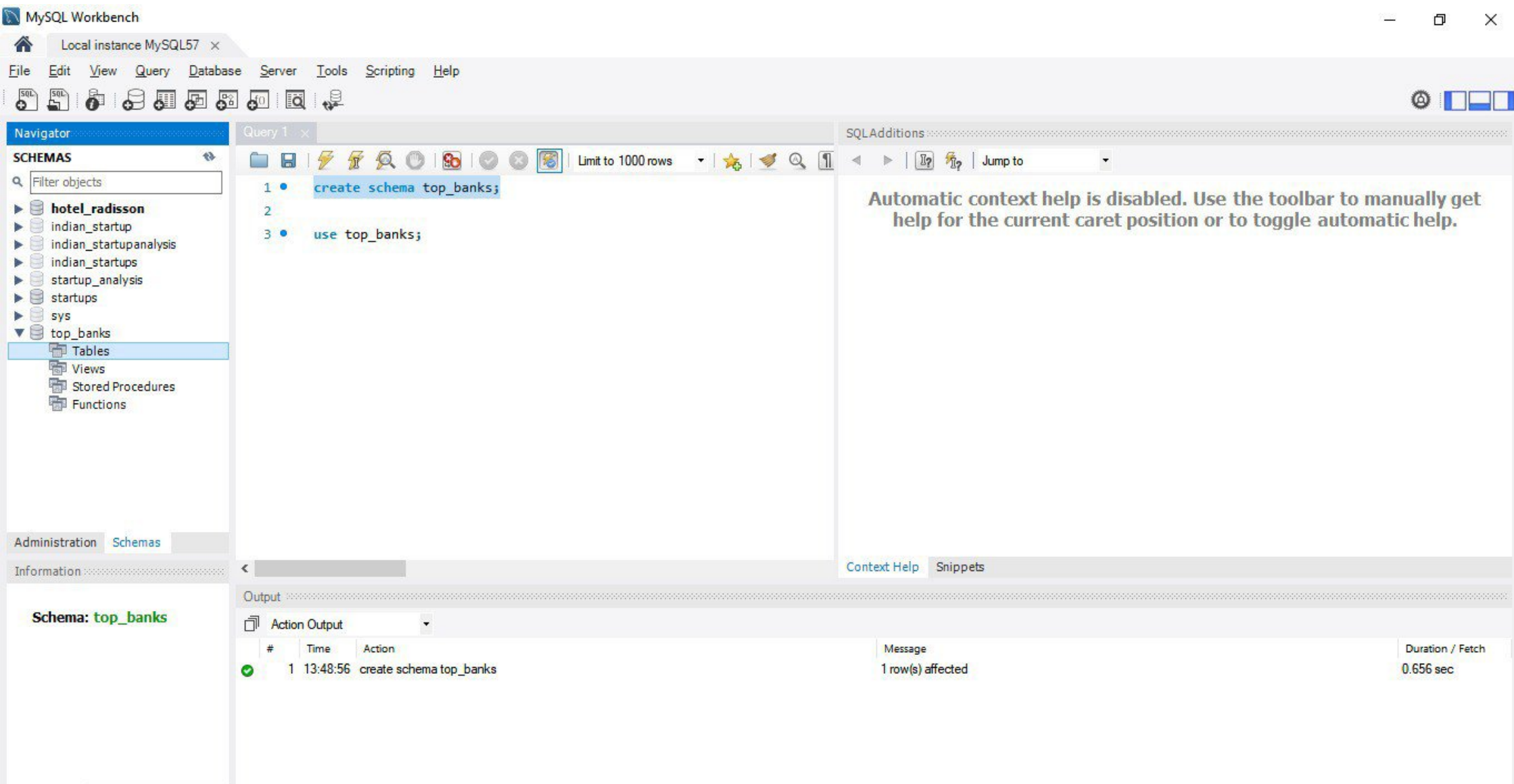
Fields

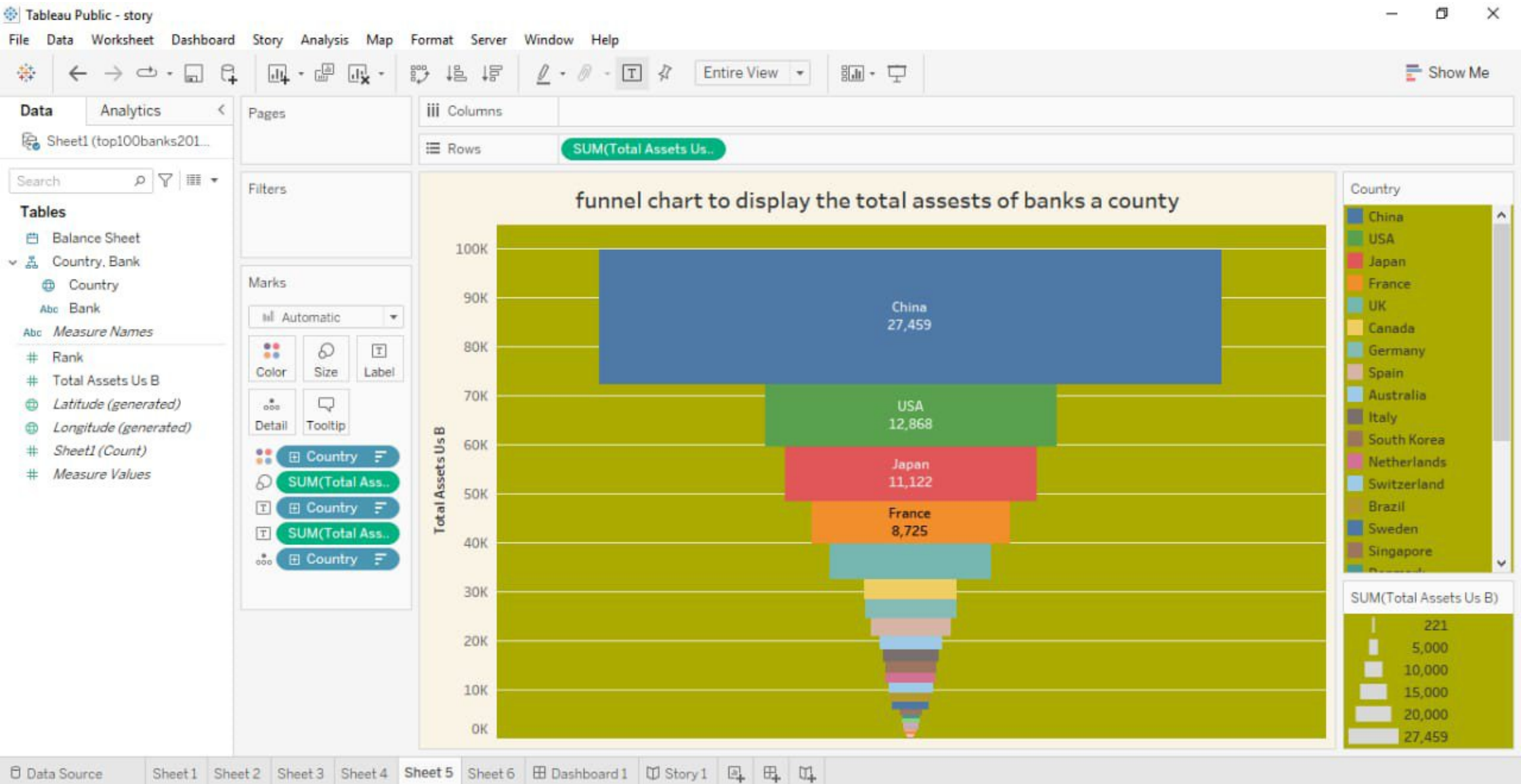
Type	Field Name	Physical Table	Remote Fi...
#	Rank	Sheet1	rank
Abc	Bank	Sheet1	bank
🌐	Country	Sheet1	country

# Sheet1	Abc Sheet1	🌐 Sheet1	# Sheet1	📅 Sheet1
Rank	Bank	Country	Total Assets Us B	Balance Sheet
1	Industrial & Commercial Ban...	China	4,005.58	31-12-2017
2	China Construction Bank Corp	China	3,397.13	31-12-2017
3	Agricultural Bank of China	China	3,232.68	31-12-2017
4	Bank of China	China	2,989.16	31-12-2017
5	Mitsubishi UFJ Financial Group	Japan	2,773.82	31-12-2017
6	JPMorgan Chase & Co	USA	2,533.60	31-12-2017
7	HSBC Holdings	UK	2,521.77	31-12-2017

Data SourceSheet1







MySQL Workbench

Local instance MySQL57

FileEditViewQueryDatabaseServerToolsScriptingHelp

Navigator

SCHEMAS

Filter objects

hotel_radisson

indian_startup

indian_startupanalysis

indian_startups

startup_analysis

startups

sys

top_banks

Tables

Views

Stored Procedures

Functions

Administration

Schemas

Information

Schema: top_banks

Query 1

top_banks

top_banks

InfoTablesColumnsIndexesTriggersViewsStored ProceduresFunctionsGrantsEvents

Local instance MySQL57

top_banks

Schema Details

Default collation:

latin1_swedish_ci

Default characteraset:

latin1

Table count:

0

Database size (rough estimate):

0.0 bytes

SQLAdditions

Automatic context help is disabled. Use the toolbar to manually get help for the current caret position or to toggle automatic help.

Context Help

Snippets

Output

Action Output

#	Time	Action	Message	Duration / Fetch
1	13:48:56	create schema top_banks	1 row(s) affected	0.656 sec