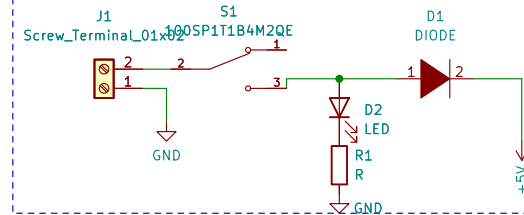
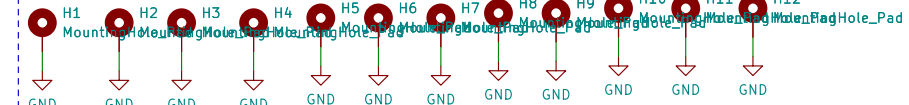


N3 Flight Computer

Power and arming switch

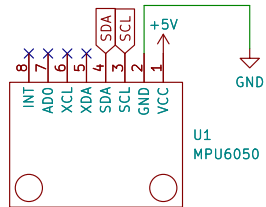


Mounting Holes - padded with vias



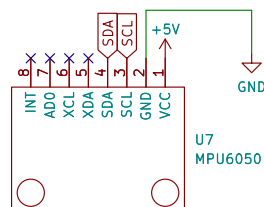
Gyroscope 1

Address: 0X68



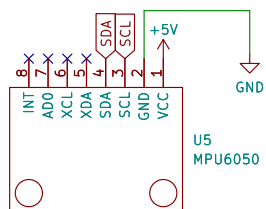
Gyroscope 3

Address: 0X68

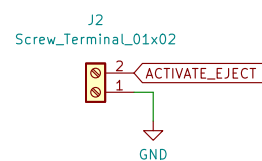


Gyroscope 2

Address: 0X68

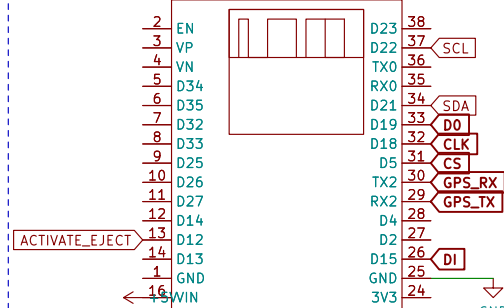


*This terminal block is connected to an external ejection PCB



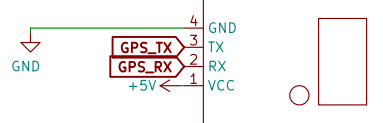
MCU

U3 ESP32_DEVKIT

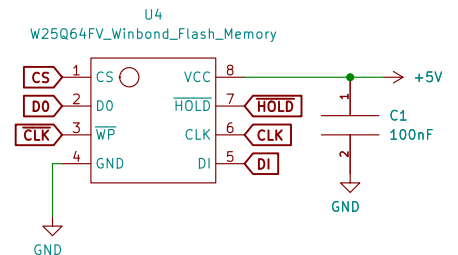


GPS Module

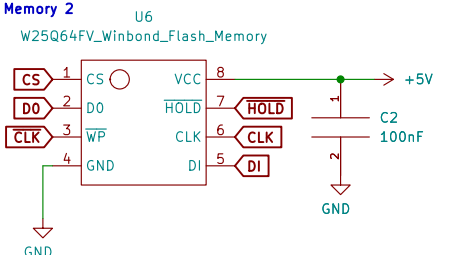
U10 GPS-NEO6M



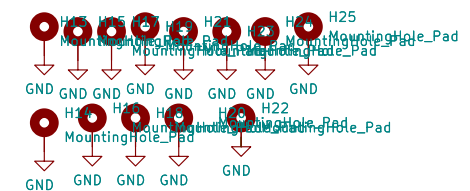
Flash Memory 1



Flash Memory 2

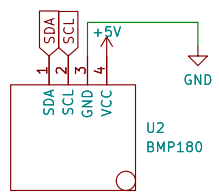


Mounting holes - padded no vias



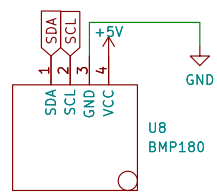
Altimeter 1

Address: 0X77



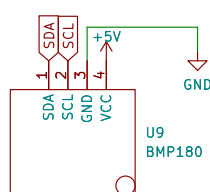
Altimeter 2

Address: 0X77



Altimeter 3

Address: 0X77



Sheet: /
File: flight-computer.kicad_sch

Title:

Size: A4
KiCad E.D.A. kicad (6.0.7)

Date:

Rev:

Id: 1/1