

## SUPERSTORE DETAILS

3

Average of Quantity

13M

Sum of Sales

1M

Sum of Profit

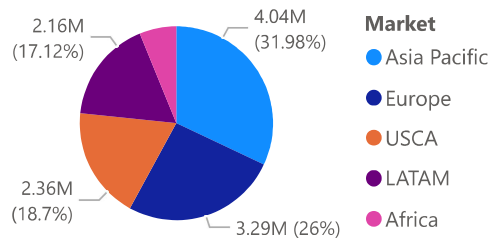
4172

Sum of Discount

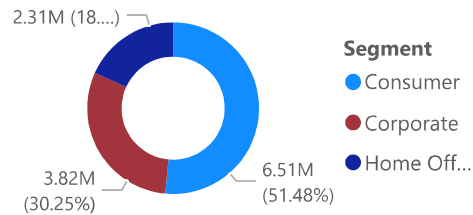
Country

All

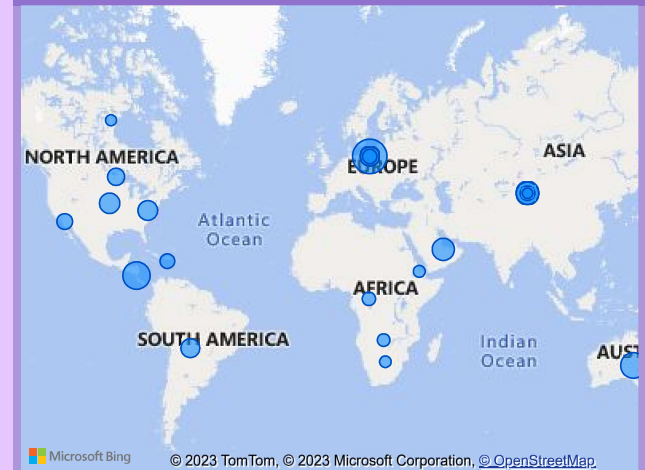
Sum of Sales by Market



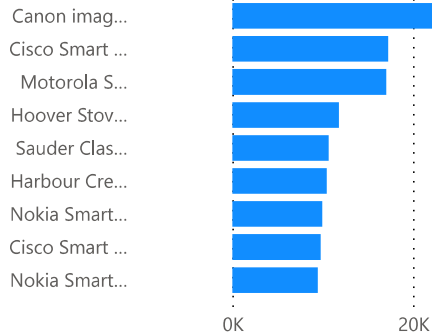
Sum of Sales and Sum of Profit by Segment



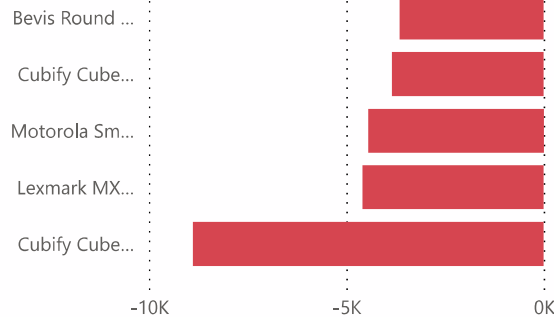
Sum of Sales by Region



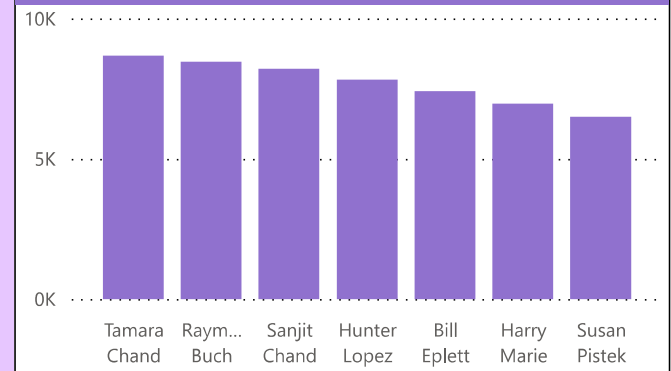
top 5 products with highest profit



top 5 loss products



Sum of Profit by Customer Name



# superstore sample report

State

- ☐ Abia
- ☐ Abruzzi
- ☐ Abuja Capital Territory
- ☐ Aceh
- ☐ Acre
- ☐ Ad Dawhah
- ☐ Adamaoua
- ☐ Adana
- ☐ Adiyaman
- ☐ Afyonkarahisar
- ☐ Aichi
- ☐ 'Ajman
- ☐ Aksaray
- ☐ Akwa Ibom
- ☐ Al Asimah
- ☐ Al Bahr Al Ahmar
- ☐ Al Basrah
- ☐ Al Buhayrah

12.64M

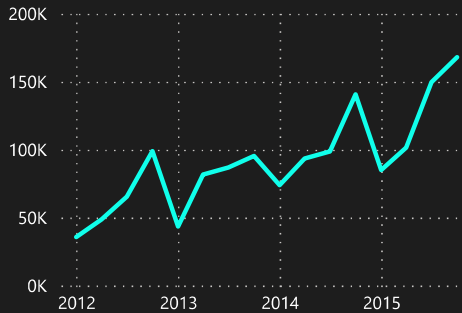
Sum of Sales

1.47M

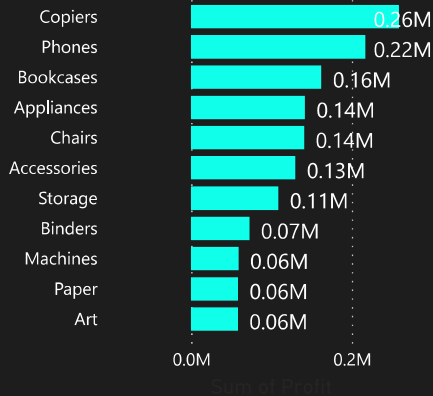
Sum of Profit

| Sub-Category | Africa | Asia Pacific | Europe  | LATAM   | US      |
|--------------|--------|--------------|---------|---------|---------|
| Accessories  | 42175  | 213000       | 180481  | 141753  | 180481  |
| Appliances   | 62196  | 349880       | 301451  | 182074  | 180481  |
| Art          | 38433  | 84997        | 176262  | 41188   | 180481  |
| Binders      | 22307  | 79627        | 110356  | 43135   | 180481  |
| Bookcases    | 83455  | 550404       | 409670  | 302407  | 180481  |
| Chairs       | 56040  | 553609       | 258160  | 302209  | 180481  |
| Copiers      | 96257  | 540168       | 399690  | 316322  | 180481  |
| Envelopes    | 9686   | 58162        | 44657   | 41361   | 180481  |
| Fasteners    | 5819   | 31809        | 22972   | 19141   | 180481  |
| Furnishings  | 20622  | 114336       | 95664   | 62458   | 180481  |
| Total        | 783754 | 4042688      | 3287325 | 2164617 | 2164617 |

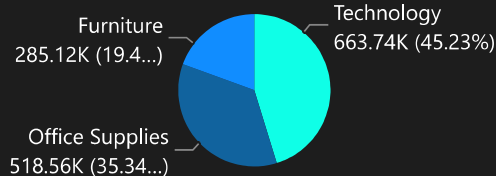
Sum of Profit by Year and Quarter



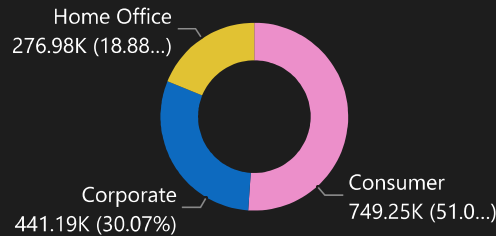
Sum of Profit by Sub-Category



Sum of Profit by Category



Sum of Profit by Segment



Sum of Profit by Market

