


# Credit Card Transaction

week\_start\_date  
All

Average of client\_num by qtr



Average of client\_num by card\_category



Total Revenue

57M

Amount

46M

Total interest

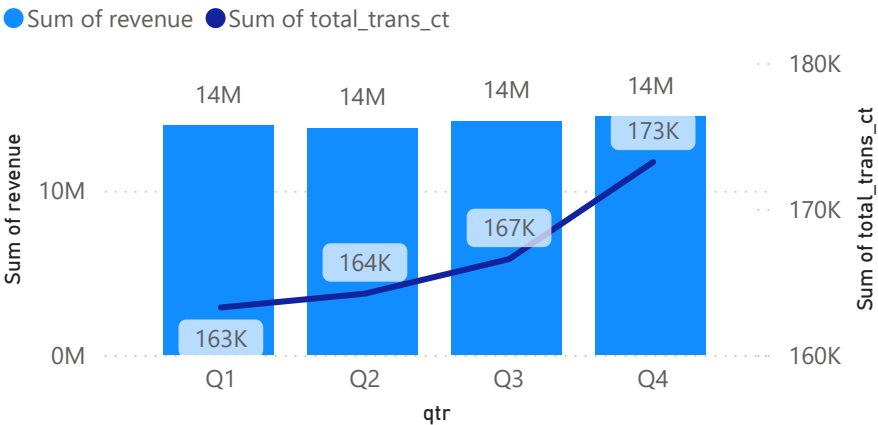
7.98M

Count

667K



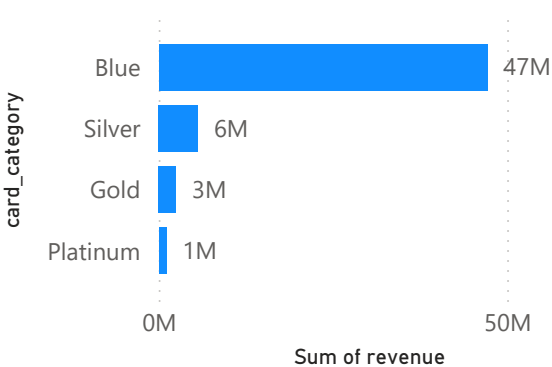
Sum of revenue and Sum of total\_trans\_ct by qtr



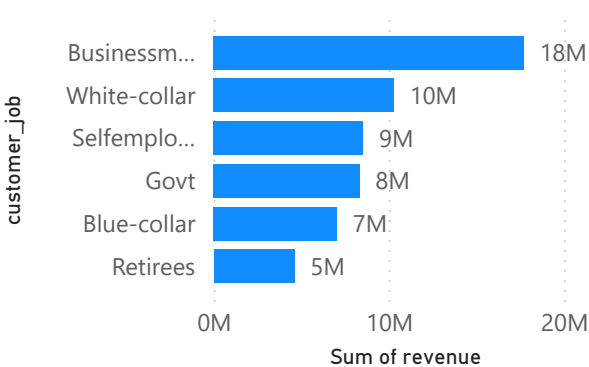
card_category	Sum of revenue	Sum of total_trans_amt	Sum of interest_earned
Blue	4,71,88,611.62	37840749	66,14,172.62
Silver	56,59,108.98	4647596	8,21,922.98
Gold	25,33,682.16	2091362	3,84,755.16
Platinum	11,35,608.05	953314	1,61,629.05
Total	5,65,17,010.81	45533021	79,82,479.81

week_num2	previous_week_revenue	current_week_revenue	wow_revenue
53	9,33,134.43	12,01,600.58	28.8%
52	10,70,439.10	9,33,134.43	-12.8%
51	10,26,549.11	10,70,439.10	4.3%
50	9,80,152.37	10,26,549.11	4.7%
49	10,08,776.60	9,80,152.37	-2.8%

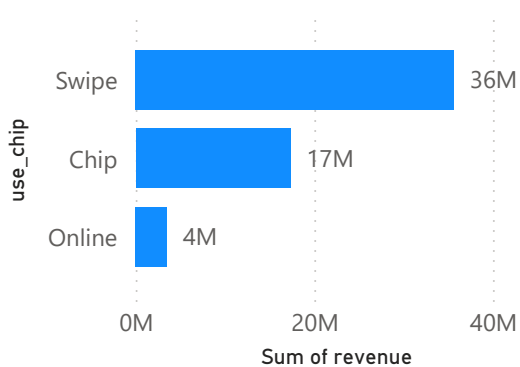
Sum of revenue by card\_category



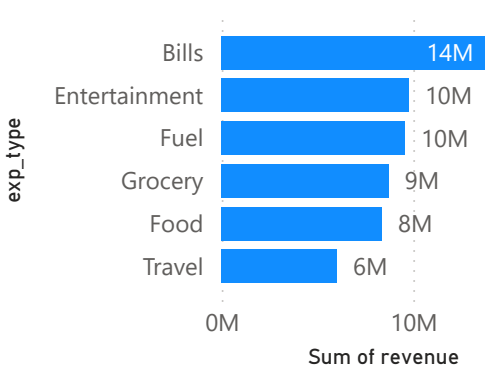
Sum of revenue by customer\_job



Sum of revenue by use\_chip



Sum of revenue by exp\_type

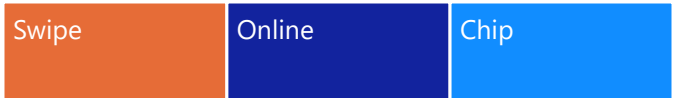


# Credit Card Customer Report

week\_start\_date  
All

Qtr 4 Qtr 3 Qtr 2 Qtr 1

Average of client\_num by use\_chip



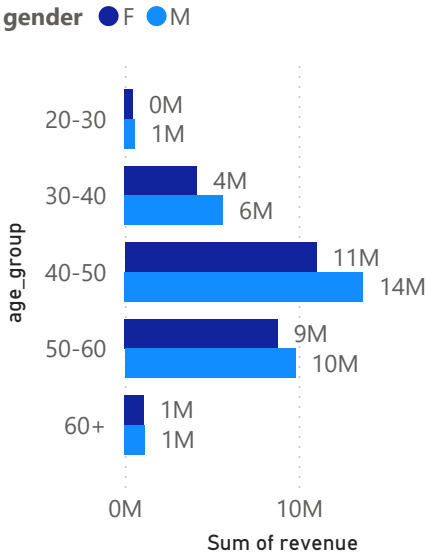
Total Revenue  
57M

Amount  
588M

Total interest  
8M

Customer satisfaction  
3.19

Revenue by age group



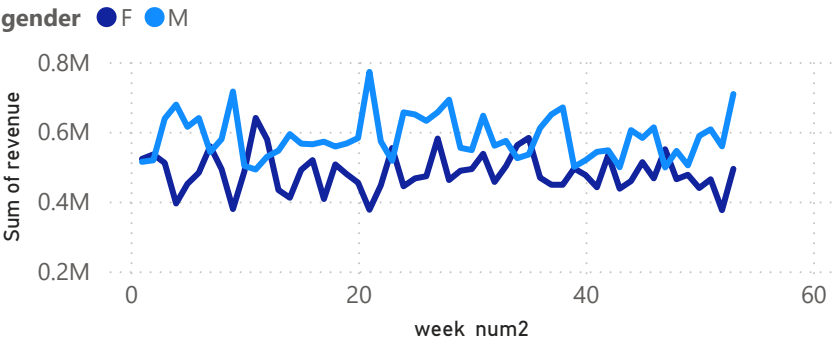
M  
31M

F  
26M

Average of client\_num by card\_category

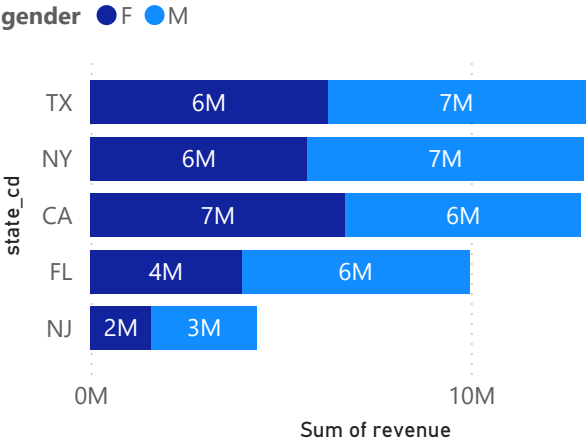


Revenue by week and gender

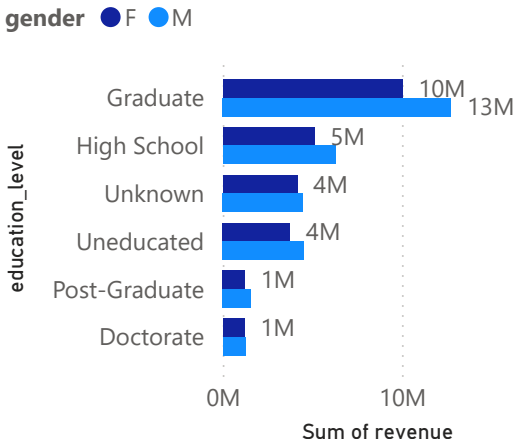


customer_job	Sum of revenue	Sum of income	Sum of interest_earned
Blue-collar	70,40,606.42	73516911	9,67,751.42
Businessman	1,76,97,472.01	190350431	25,84,604.01
Govt	83,35,533.84	90834727	11,82,230.84
Retirees	46,17,448.22	49619308	6,41,692.22
Selfemployed	85,42,826.40	77659931	11,41,510.40
White-collar	1,02,83,123.92	105618475	14,64,690.92

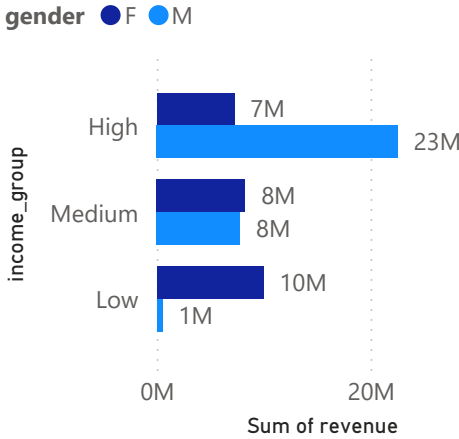
Top 5 states revenue



Revenue by education level



Revenue by income



Revenue by dependent

