

HR ANALYTICS- EMPLOYEE ATTRITION REPORT

Human Resources

Research & Develo...

Sales

TOTAL
EMPLOYEES

1413

COUNT OF
ATTRITION

229

ATTRITION
RATE

16.2%

AVERAGE AGE
OF EMPLOYEE

37

AVERAGE
MONTHLY
INCOME

6.52K

AVERAGE
YEAR AT
COMPANY

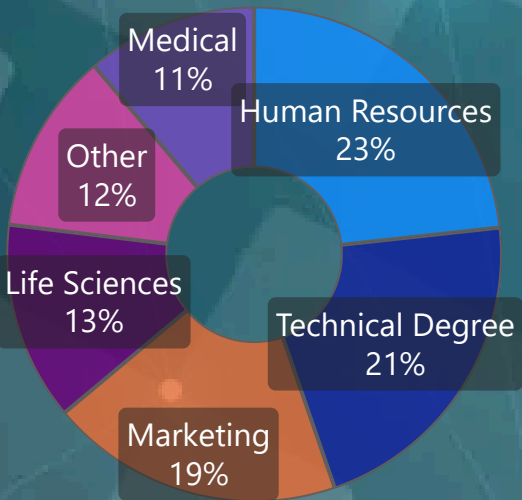
7

GENDER

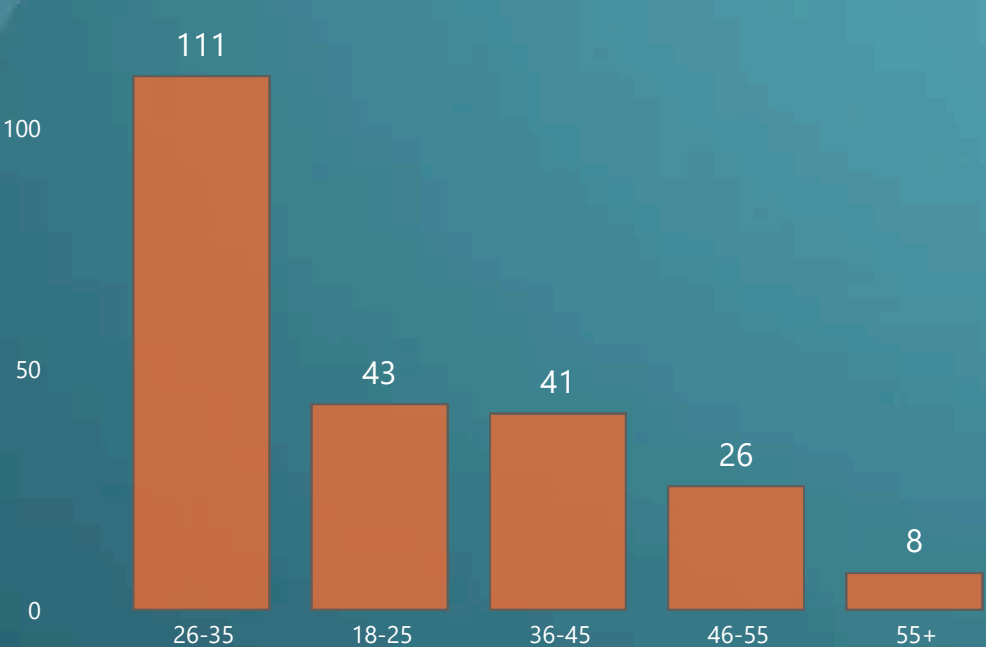
Male

Female

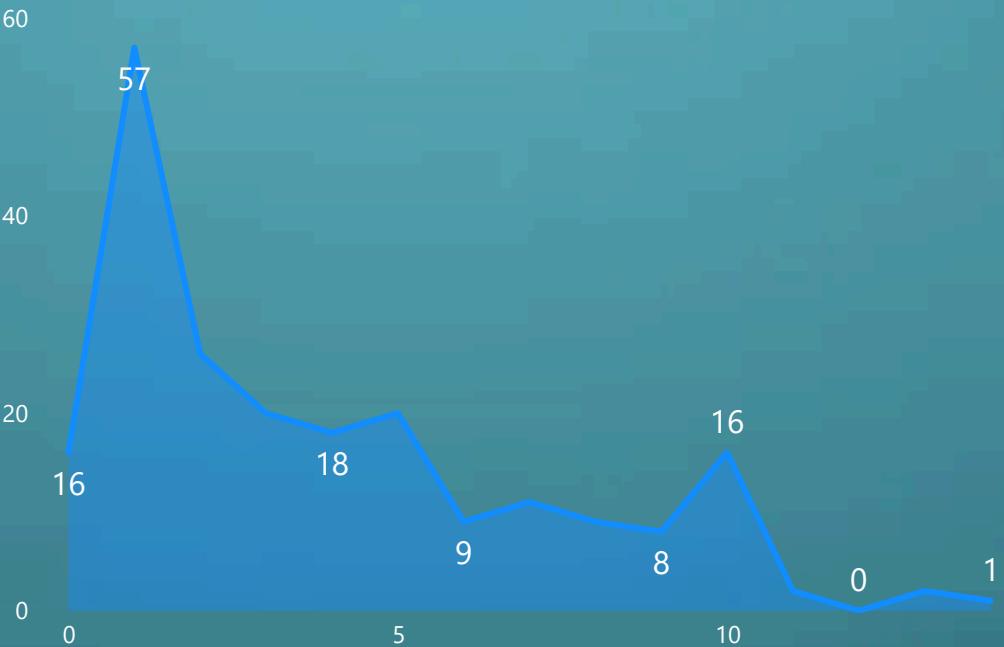
Attrition by EducationField



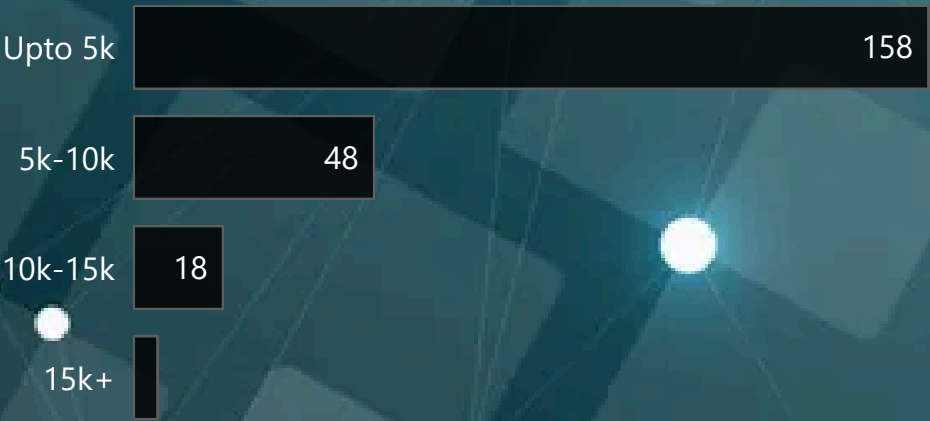
Attrition by Age Group



Attrition by Age Group



Attrition by EducationField



Attrition by Job Role



JobRole	1	2	3	4	Total
Healthcare Representative	2	2	1	4	9
Human Resources	5	2	3	2	12
Laboratory Technician	18	8	21	13	60
Manager	1	2	1	1	5
Manufacturing Director	2	2	3	2	9
Research Director	0	1	1	0	2
Research Scientist	11	10	14	9	44
Sales Executive	16	9	18	12	55
Sales Representative	7	10	9	7	33
Total	62	46	71	50	229