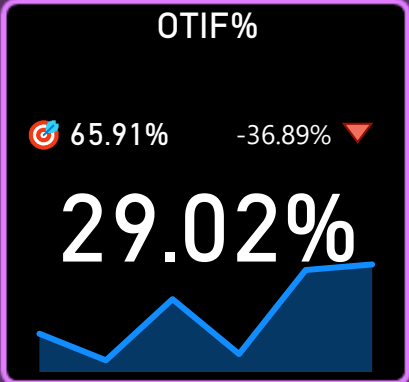
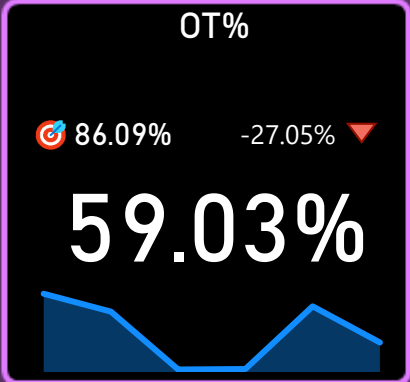
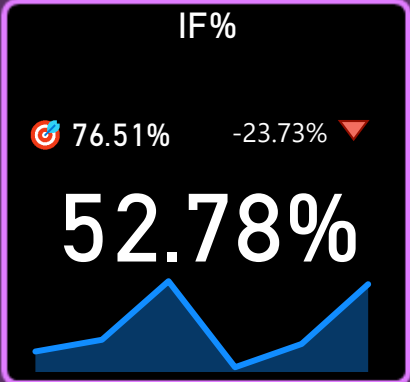


ATLIQ MARTS
DASHBOARD





Dashboard

Order

Line

LiFR65.96%

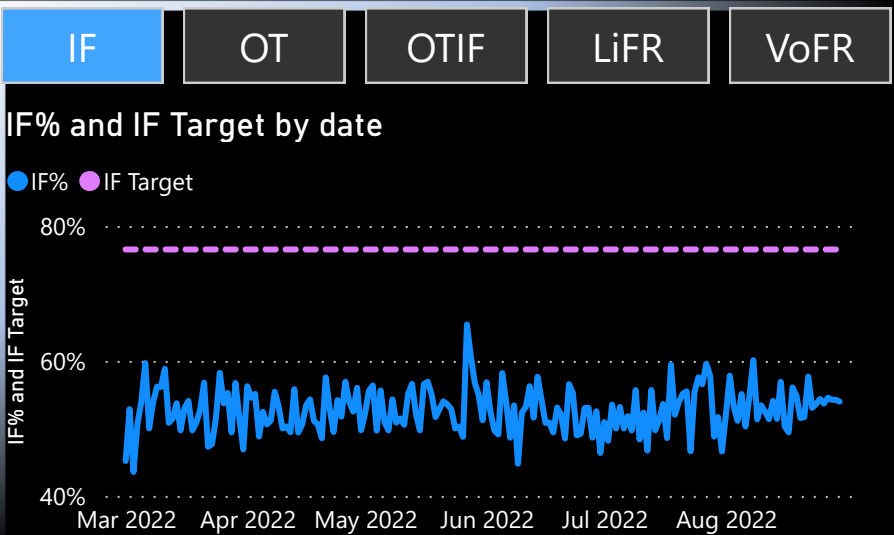
VoFR96.59%







































Monthcity3/1/20228/30/2022

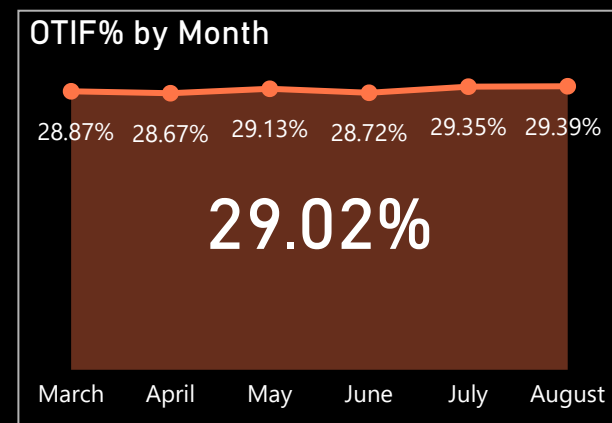
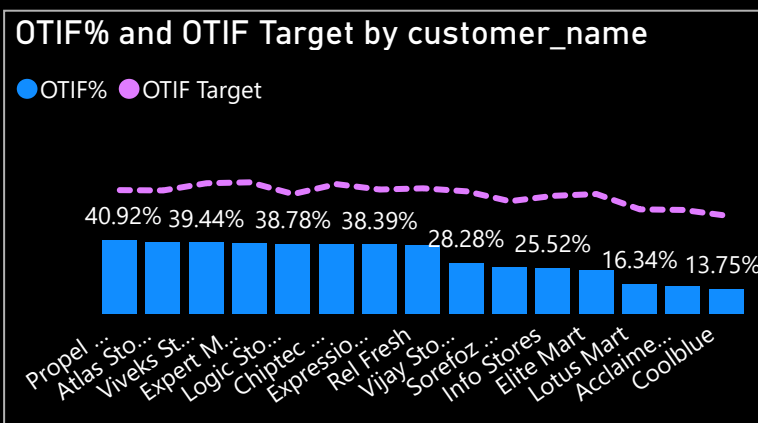
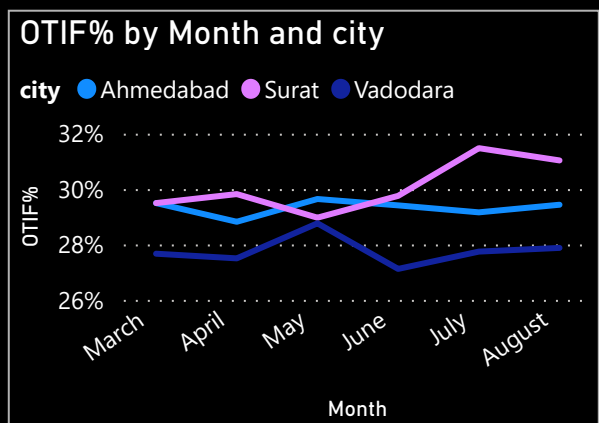
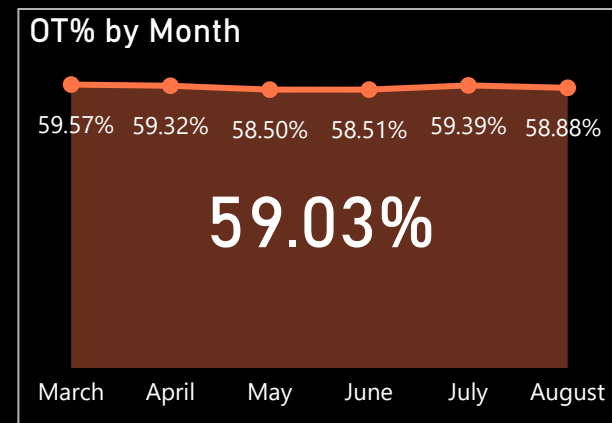
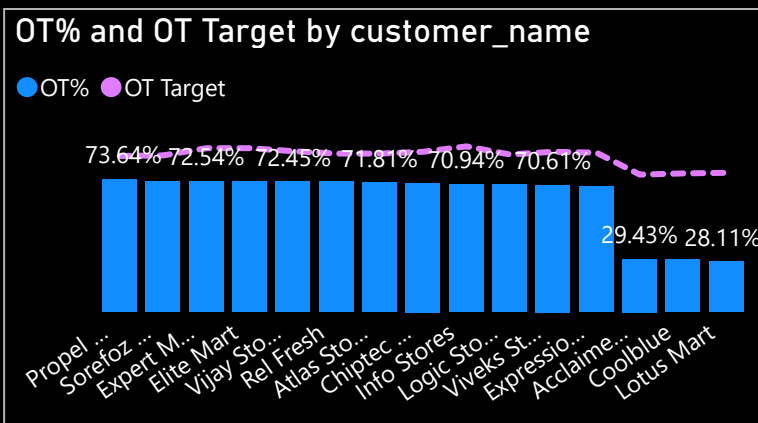
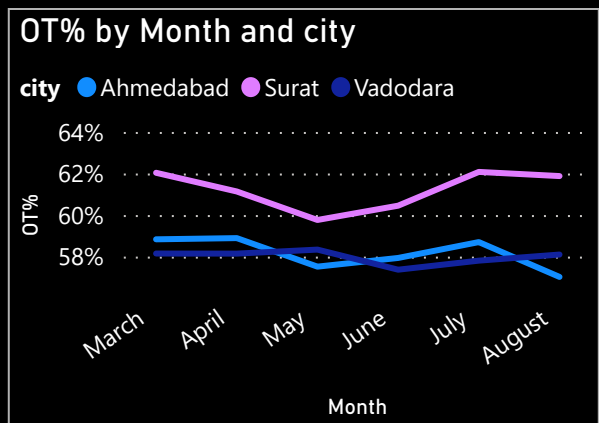
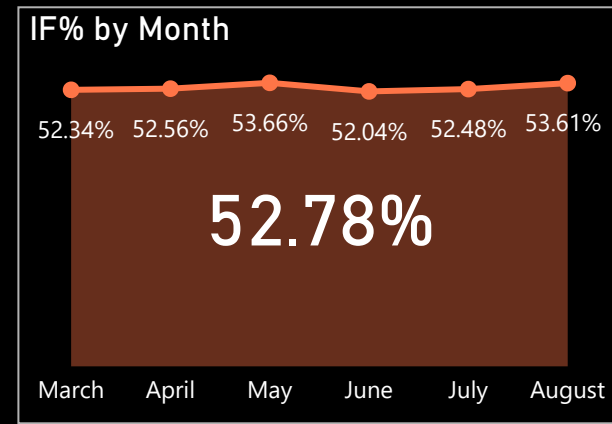
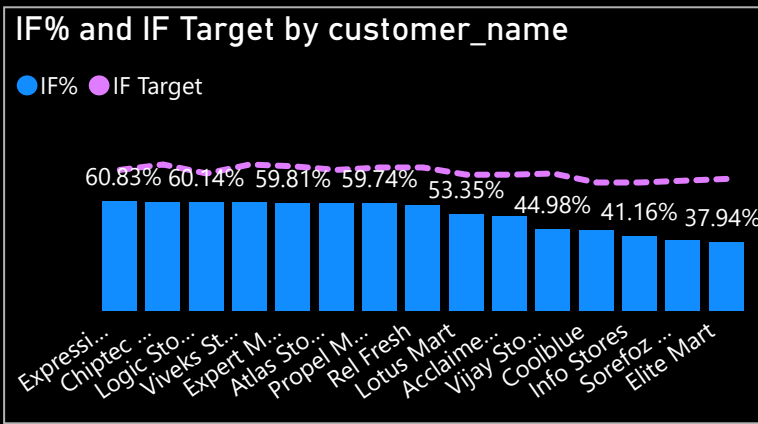
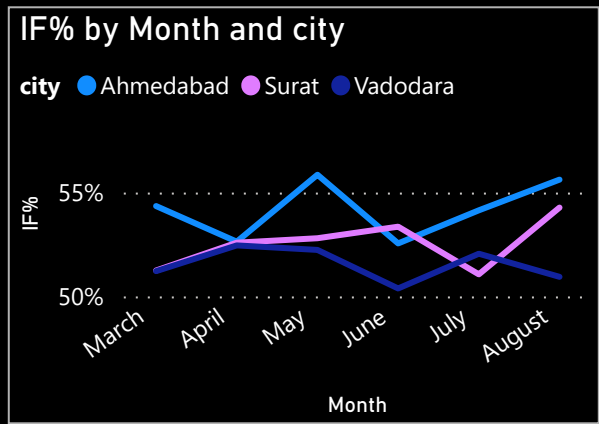
AllAll

customer_name	IF%	OT%	OTIF%	LiFR	VoFR
Acclaimed Stores	52.36%	29.43%	15.47%	58.93%	95.85%
Atlas Stores	59.78%	71.81%	39.55%	75.48%	97.58%
Chiptec Stores	60.35%	71.62%	38.73%	75.61%	97.58%
Coolblue	44.73%	29.13%	13.75%	51.53%	95.08%
Elite Mart	37.94%	72.45%	24.37%	52.74%	95.29%
Expert Mart	59.81%	72.54%	39.11%	75.48%	97.44%
Expression Stores	60.83%	69.92%	38.39%	75.28%	97.54%
Info Stores	41.16%	70.94%	25.52%	53.05%	95.24%
Logic Stores	60.14%	70.82%	38.78%	74.39%	97.45%
Lotus Mart	53.35%	28.11%	16.34%	60.08%	96.01%
Propel Mart	59.74%	73.64%	40.92%	75.62%	97.70%
Rel Fresh	58.69%	72.32%	38.18%	74.54%	97.43%
Sorefoz Mart	39.19%	72.67%	25.89%	53.40%	95.33%
Vijay Stores	44.98%	72.45%	28.28%	59.23%	95.87%
Viveks Stores	60.07%	70.61%	39.44%	75.06%	97.57%
Total	52.78%	59.03%	29.02%	65.96%	96.59%

city	IF%	IF Target	OT%	OT Target	OTIF%	OTIF Target
Ahmedabad	54.20%	77.33%	58.16%	85.83%	29.33%	66.50%
Surat	52.55%	76.91%	61.21%	86.27%	30.07%	66.36%
Vadodara	51.56%	75.33%	57.98%	86.17%	27.78%	64.92%
Total	52.78%	76.51%	59.03%	86.09%	29.02%	65.91%



product_id	LiFR	LiFR by Month	VoFR	VoFR by Month
25891101	67.51%		96.71%	
25891102	65.91%		96.61%	
25891103	65.55%		96.54%	
25891201	66.66%		96.59%	
25891202	63.52%		96.36%	
25891203	65.19%		96.46%	
25891301	65.25%		96.53%	
25891302	66.72%		96.69%	
25891303	65.75%		96.59%	
25891401	67.05%		96.72%	
25891402	66.73%		96.62%	
25891403	65.55%		96.62%	
25891501	68.05%		96.85%	
25891502	66.10%		96.49%	
25891503	65.16%		96.58%	
25891601	66.14%		96.52%	
25891602	65.16%		96.52%	
25891603	65.32%		96.59%	
Total	65.96%		96.59%	



Dashboard

Order

Line

city	
Ahmedabad	
IF%	54.20%
OT%	58.16%
OTIF%	29.33%
Surat	
IF%	52.55%
OT%	61.21%
OTIF%	30.07%
Vadodara	
IF%	51.56%
OT%	57.98%
OTIF%	27.78%

ATLIQ MARTS DASHBOARD



ATLIQ MARTS
DASHBOARD



category	Beverages		Dairy		Food		Total	
city	LiFR	VoFR	LiFR	VoFR	LiFR	VoFR	LiFR	VoFR
Ahmedabad	66.97%	96.71%	67.60%	96.76%	67.99%	96.83%	67.56%	96.76%
Surat	66.56%	96.65%	66.64%	96.64%	66.98%	96.69%	66.69%	96.65%
Vadodara	63.19%	96.28%	63.65%	96.37%	64.38%	96.41%	63.69%	96.37%
Total	65.54%	96.54%	65.95%	96.59%	66.43%	96.64%	65.96%	96.59%

Dashboard

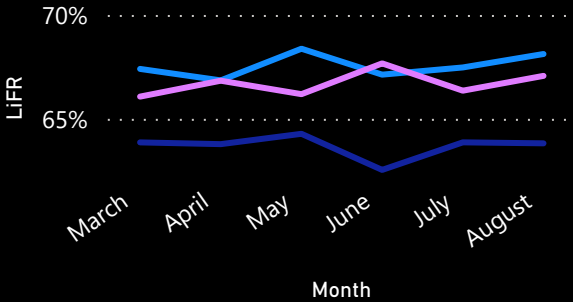
Order

Line

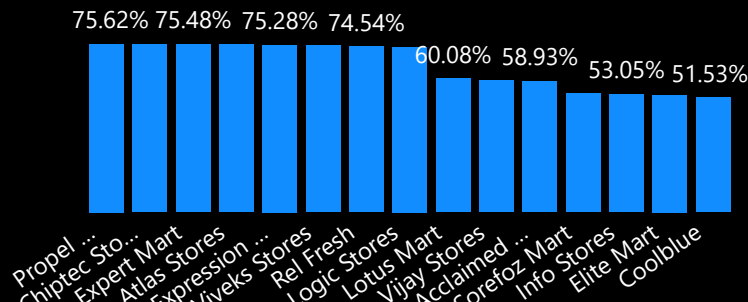
city	LiFR	VoFR
Ahmedabad	67.56%	96.76%
Surat	66.69%	96.65%
Vadodara	63.69%	96.37%

LiFR by Month and city

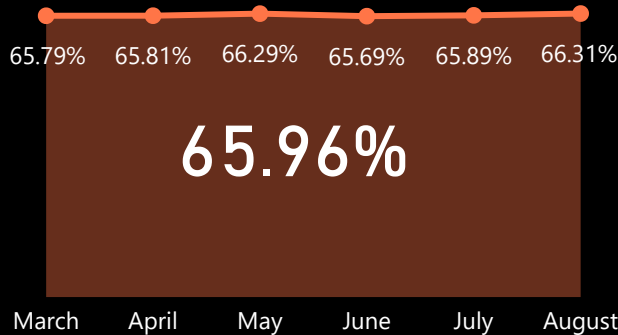
city ● Ahmedabad ● Surat ● Vadodara



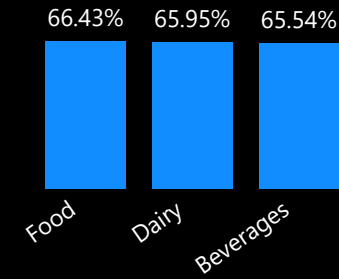
LiFR by customer_name



LiFR by Month

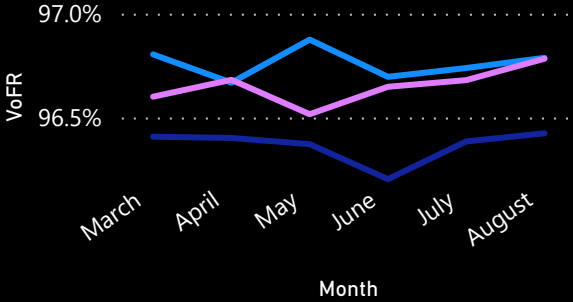


LiFR by category

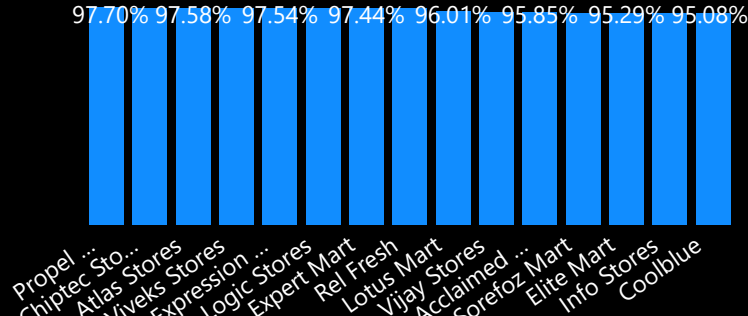


VoFR by Month and city

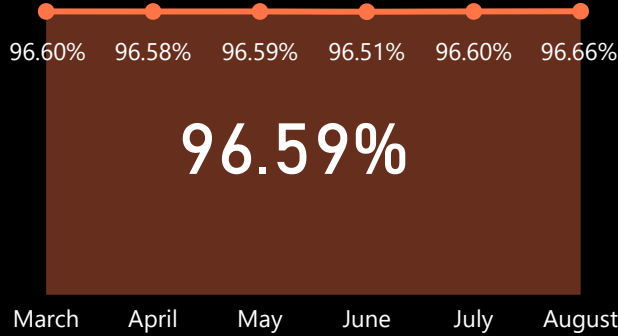
city ● Ahmedabad ● Surat ● Vadodara



VoFR by customer_name



VoFR by Month



VoFR by category

