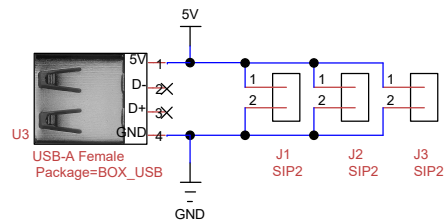
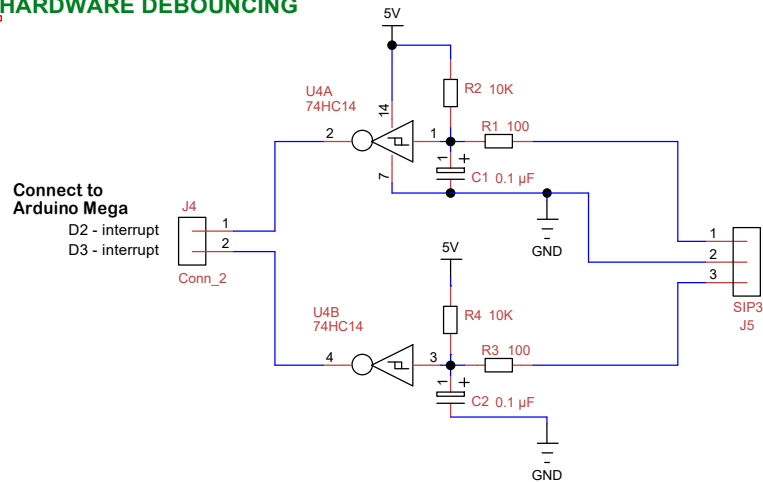


5.1V POWER TO EVERYTHING

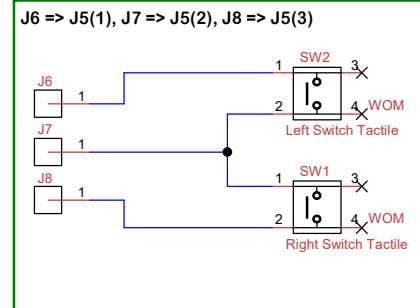


J1 to Arduino MEGA 5V and GND in POWER section
J2 to GPS VCC and GND pins
J3 to LCD VCC and GND pins (2 and 1)

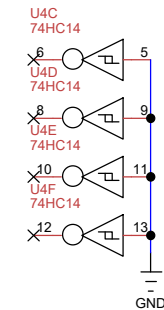
HARDWARE DEBOUNCING



2 Buttons on seperate mini circuit board



GROUND UNUSED LOGIC INPUTS



| | | |
|--|-------------------------|------------------|
| Title GPS unit power and debouncing | | |
| Author Romabn Groblicki Rational Investments Pty Ltd | | |
| File C:\Users\roman\Documents\Gi ... GPSboardA.dsn | Document git located | |
| Revision 1.0 | Date 24/11/2021 | Sheets 1 of 1 |