



# **K. V. MUZAFFARPUR**

## **SECOND SHIFT**

**Namrata Sinha , TGT (AE)**

# LANDSCAPE PAINTING


## **MATERIALS**

- Drawing copy
- Oil Pastels
- Paint Brush
- White water colour
- Tissue paper (for merging)




# Step - 1

Use blue colour shades  
to colour your sheet as  
shown



# Step - 2

Merge the colours  
using a tissue paper to  
get a smooth  
background






# Step - 3

Use Prussian blue colour at the top of the sheet and merge it with the rest of the colours



# Step - 4

Draw the skyline using  
black colour





# Step - 5

Use white water colour  
to make windows .  
Paint the moon using  
white oil pastel



# Step - 6

Using white water colour, paint stars and your landscape painting is complete.





**THANK YOU**