

Industrial Internship Report on "Prediction of Agriculture Crop Production in India"

Prepared by
Namrata Sarkar

Executive Summary

This report provides details of the Industrial Internship provided by upskill Campus and The IoT Academy in collaboration with Industrial Partner UniConverge Technologies Pvt Ltd (UCT).

This internship was focused on a project/problem statement provided by UCT. We had to finish the project including the report in 6 weeks' time.

My project was Prediction of Agriculture Crop Production in India. The project "Prediction of Agriculture Crop Production in India" focused on developing predictive models to forecast crop production in different regions of India.

This internship gave me a very good opportunity to get exposure to Industrial problems and design/implement solution for that. It was an overall great experience to have this internship.

TABLE OF CONTENTS

1	Preface	3
2	Introduction	4
2.1	About UniConverge Technologies Pvt Ltd	4
2.2	About upskill Campus	8
2.3	Objective	10
2.4	Reference	10
3	Problem Statement	11
4	Existing and Proposed solution	12
5	Proposed Design/ Model	14
5.1	High Level Diagram	16
6	Performance Test	17
6.1	Test Plan/ Test Cases	18
6.2	Test Procedure	20
6.3	Performance Outcome	21
7	My learnings	23
8	Future work scope	25

1 Preface

This internship has been a pivotal opportunity for my career development and personal growth. In this preface, I will provide an overview of the project, the valuable opportunity provided by USC/UCT, how the program was planned, my learnings, and my heartfelt appreciation for those who have supported me throughout this experience.

About the Project/Problem Statement

The project revolved around predicting agriculture crop production in India using data science and machine learning techniques. By analyzing historical data from 2001 to 2014, the project sought to offer valuable insights to farmers, policymakers, and stakeholders. It was an incredible opportunity to tackle real-world challenges in the agriculture domain and apply theoretical knowledge in a practical setting.

Opportunity Given by USC/UCT

I extend my sincere appreciation to USC/UCT for granting me this wonderful opportunity. Their unwavering support, guidance, and access to resources have been instrumental in my professional development. The internship provided a platform to collaborate with experts, access valuable datasets, and be part of a collaborative learning environment.

How the Program Was Planned

The internship program was meticulously planned and structured. The problem statement was well-defined, and weekly progress reports served as a roadmap for our tasks. Regular meetings with mentors and peers provided a supportive atmosphere and encouraged open communication. The progressive nature of the program allowed us to build our skills gradually, ultimately leading to the successful deployment of a predictive model.

Learnings and Overall Experience

Throughout the internship, I acquired a wealth of technical and personal learnings. From data preprocessing to model development and interpretation, I honed my skills in data science and machine learning. The challenges encountered fostered problem-solving abilities and collaborative teamwork. Deploying the models and creating a user-friendly interface deepened my understanding of real-world applications.

To my juniors and peers, I encourage you to seize every internship opportunity that comes your way. Embrace challenges, never stop learning, and seek collaboration and mentorship.

In conclusion, this internship has been an unforgettable experience that has enriched my skills and broadened my perspective. I am excited to carry forward the knowledge gained and contribute to the field of data science and machine learning. Thank you for joining me on this incredible journey.

2 Introduction

2.1 About UniConverge Technologies Pvt Ltd

A company established in 2013 and working in Digital Transformation domain and providing Industrial solutions with prime focus on sustainability and RoI.

For developing its products and solutions it is leveraging various **Cutting Edge Technologies** e.g. **Internet of Things (IoT), Cyber Security, Cloud computing (AWS, Azure), Machine Learning, Communication Technologies (4G/5G/LoRaWAN), Java Full Stack, Python, Front end** etc.



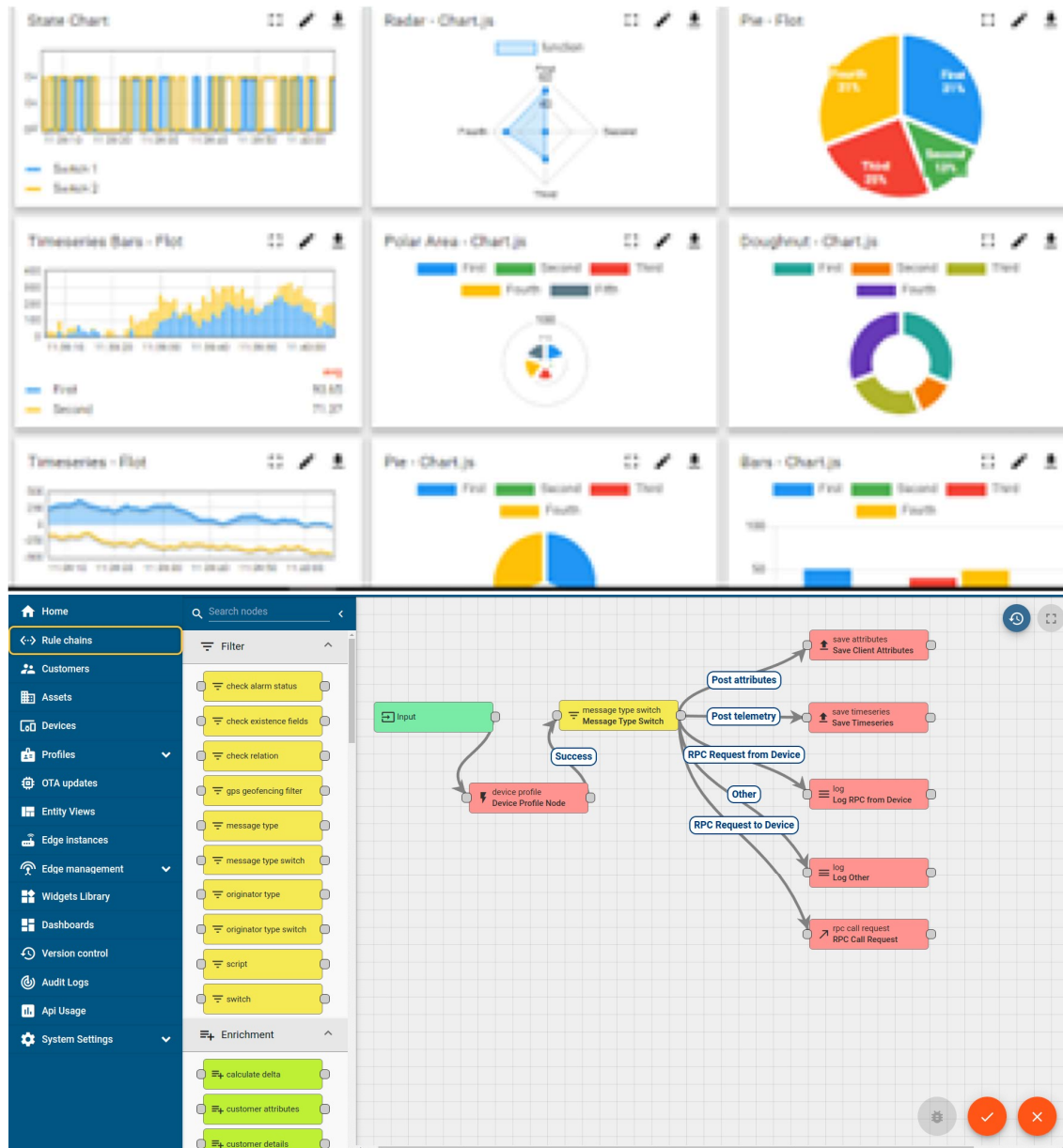
i. UCT IoT Platform ()

UCT Insight is an IOT platform designed for quick deployment of IOT applications on the same time providing valuable “insight” for your process/business. It has been built in Java for backend and ReactJS for Front end. It has support for MySQL and various NoSql Databases.

- It enables device connectivity via industry standard IoT protocols - MQTT, CoAP, HTTP, Modbus TCP, OPC UA
- It supports both cloud and on-premises deployments.

It has features to

- Build Your own dashboard
- Analytics and Reporting
- Alert and Notification
- Integration with third party application(Power BI, SAP, ERP)
- Rule Engine



FACTORY WATCH

ii. Smart Factory Platform ()

Factory watch is a platform for smart factory needs.

It provides Users/ Factory

- with a scalable solution for their Production and asset monitoring
- OEE and predictive maintenance solution scaling up to digital twin for your assets.
- to unleash the true potential of the data that their machines are generating and helps to identify the KPIs and also improve them.
- A modular architecture that allows users to choose the service that they want to start and then can scale to more complex solutions as per their demands.

Its unique SaaS model helps users to save time, cost and money.



Machine	Operator	Work Order ID	Job ID	Job Performance	Job Progress		Output		Rejection	Time (mins)				Job Status	End Customer
					Start Time	End Time	Planned	Actual		Setup	Pred	Downtime	Idle		
CNC_S7_81	Operator 1	WO0405200001	4168	58%	10:30 AM		55	41	0	80	215	0	45	In Progress	i
CNC_S7_81	Operator 1	WO0405200001	4168	58%	10:30 AM		55	41	0	80	215	0	45	In Progress	i



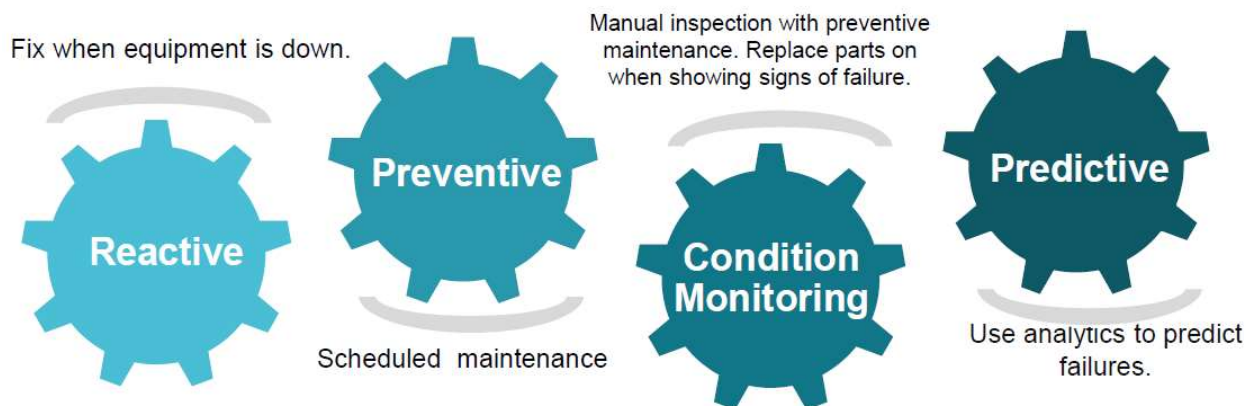


iii. based Solution

UCT is one of the early adopters of LoRAWAN teschnology and providing solution in Agritech, Smart cities, Industrial Monitoring, Smart Street Light, Smart Water/ Gas/ Electricity metering solutions etc.

iv. Predictive Maintenance

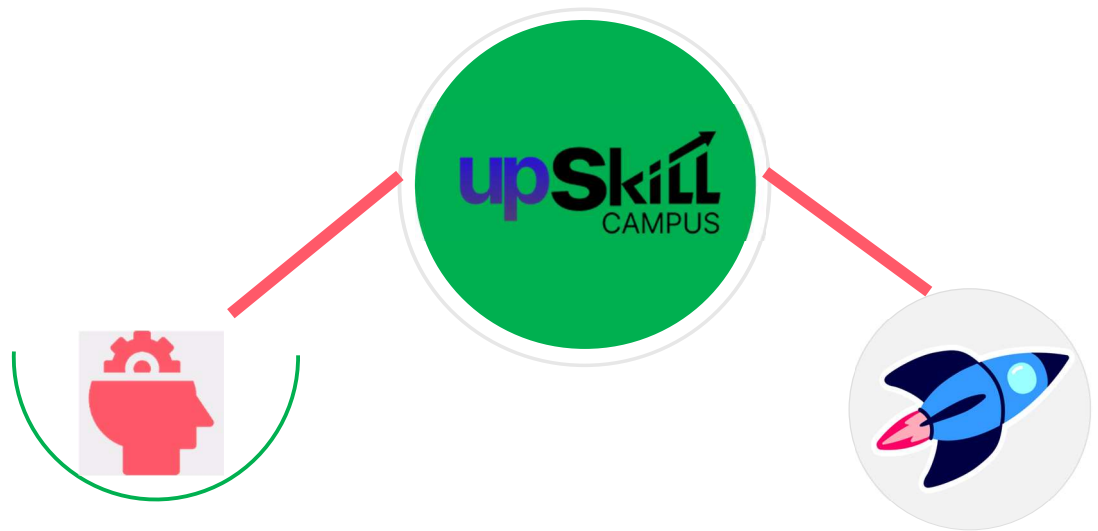
UCT is providing Industrial Machine health monitoring and Predictive maintenance solution leveraging Embedded system, Industrial IoT and Machine Learning Technologies by finding Remaining useful life time of various Machines used in production process.



2.2 About upskill Campus (USC)

upskill Campus along with The IoT Academy and in association with Uniconverge technologies has facilitated the smooth execution of the complete internship process.

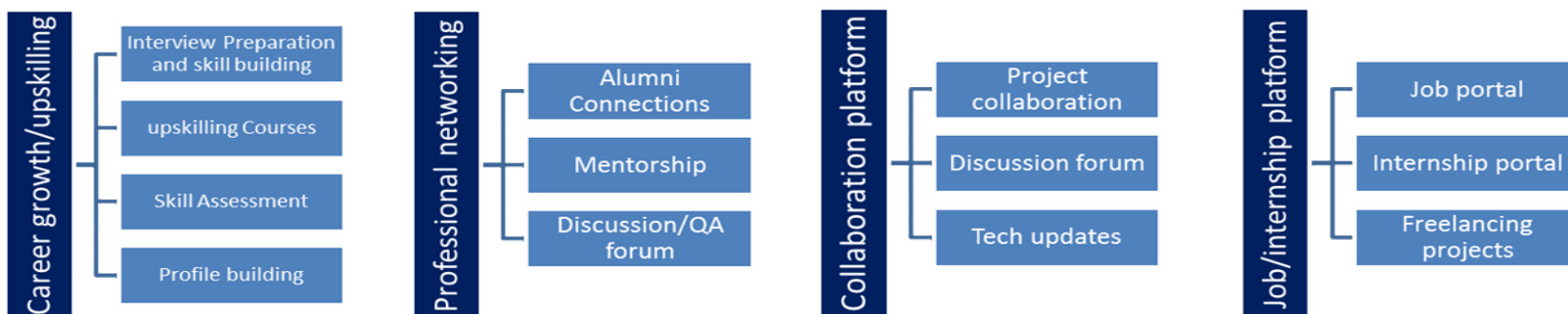
USC is a career development platform that delivers **personalized executive coaching** in a more affordable, scalable and measurable way.



Seeing need of upskilling in self paced manner along-with additional support services e.g. Internship, projects, interaction with Industry experts, Career growth Services

upSkill Campus aiming to upskill 1 million learners in next 5 year

<https://www.upskillcampus.com/>



2.3 The IoT Academy

The IoT academy is EdTech Division of UCT that is running long executive certification programs in collaboration with EICT Academy, IITK, IITR and IITG in multiple domains.

2.4 Objectives of this Internship program

The objective for this internship program was to

- get practical experience of working in the industry.
- to solve real world problems.
- to have improved job prospects.
- to have Improved understanding of our field and its applications.
- to have Personal growth like better communication and problem solving.

2.5 Reference

- [1] <https://www.geeksforgeeks.org/>
- [2] <https://www.jetbrains.com/>
- [3] <https://learn.upskillcampus.com/>

3 Problem Statement

In the context of the internship, the problem statement assigned to me was to address the challenge of "Prediction of Agriculture Crop Production in India."

The problem of predicting agriculture crop production in India is of critical importance, considering the country's significant population and heavy reliance on agriculture as a primary resource. The dataset provided detailed information about crop cultivation and production in India from 2001 to 2014, encompassing various crops, states, and production quantities.

The main objective of the project was to develop predictive models that can accurately forecast crop production for different crops and regions in India. These models would be instrumental in assisting farmers, policymakers, and stakeholders in making informed decisions about crop planning, resource allocation, and optimizing agricultural practices.

To address this problem, the internship required exploring a range of data science and machine learning techniques, including data preprocessing, feature engineering, model development, and model evaluation. The ultimate goal was to deploy a user-friendly interface where users could input relevant data and receive reliable predictions about crop production for their specific regions and crops of interest.

The problem statement provided a unique opportunity to delve into the domain of agriculture, apply cutting-edge machine learning algorithms, and contribute to addressing real-world challenges in the agricultural sector. By successfully developing and deploying accurate predictive models, the internship aimed to make a positive impact on the agricultural community in India and beyond.

4 Existing and Proposed solution

Existing Solutions and Limitations

1. **Statistical Models:** Some existing solutions employ traditional statistical models such as linear regression and time series analysis to predict crop production. While these models can provide basic insights, they may lack the flexibility to capture complex relationships and patterns in the data. They often assume linear relationships, which may not be suitable for the intricacies of crop production data.
2. **Rule-Based Systems:** Certain solutions utilize rule-based systems where predefined rules are applied to predict crop production based on historical data. While these systems can be straightforward to implement, they may not adapt well to changing patterns and could overlook the dynamic nature of agricultural factors.
3. **Machine Learning Models:** Several existing solutions use machine learning algorithms, such as decision trees, random forests, and support vector machines, to predict crop production. While these models can capture non-linear relationships and handle a wide range of features, their interpretability may be limited, hindering their adoption in decision-making processes.

Proposed Solution

My proposed solution involves leveraging a combination of machine learning algorithms, data preprocessing techniques, and model interpretability methods to address the "Prediction of Agriculture Crop Production in India" challenge.

1. **Data Preprocessing:** I plan to apply robust data preprocessing techniques to handle missing values, handle outliers, and normalize features. This step will ensure the data is clean, standardized, and suitable for training the predictive models.
2. **Ensemble Learning:** To improve predictive accuracy and reduce overfitting, I will explore ensemble learning techniques like bagging and boosting. Ensemble models can combine predictions from multiple base models to provide more reliable and robust crop production forecasts.
3. **Model Interpretability:** In order to gain trust and provide valuable insights to stakeholders, I will focus on enhancing the interpretability of the machine learning models used in the solution. Techniques such as feature importance analysis, partial dependence plots, and SHAP (Shapley Additive Explanations) values will be employed to interpret the impact of different features on crop production predictions.

Value Addition

The proposed solution aims to add value in several ways:

1. **Improved Accuracy:** By incorporating ensemble learning techniques, the predictive models are expected to provide more accurate and reliable crop production forecasts, leading to better decision-making.
2. **Interpretable Results:** The emphasis on model interpretability will allow stakeholders to understand the key factors influencing crop production predictions, facilitating informed and data-driven decisions.
3. **User-Friendly Interface:** The deployment of a user-friendly web-based interface will make the solution accessible to a broader audience, empowering farmers and policymakers with valuable insights at their fingertips.

Overall, the proposed solution seeks to build upon existing methodologies, address their limitations, and contribute to a more robust and effective approach to predicting agriculture crop production in India.

4.1 Code submission (Github link)

<https://github.com/namrata1101/Upskill-campus>

4.2 Report submission (Github link) :

<https://github.com/namrata1101/Upskill-campus>

5 Proposed Design/ Model

The design flow will cover the start, intermediate stages, and the final outcome of the solution.

1. Data Understanding and Preprocessing:

- Start: The design process begins with a thorough understanding of the dataset provided, including the features, target variable (crop production), and any potential data quality issues.
- Intermediate Stages: I will perform data preprocessing tasks, such as handling missing values, outlier detection, and data normalization. This stage ensures that the data is in a clean and suitable format for model training.
- Final Outcome: The preprocessed data will serve as the foundation for developing and training the predictive models.

2. Model Selection and Development:

- Start: With preprocessed data in hand, I will explore various machine learning algorithms suitable for regression tasks (e.g., linear regression, decision trees, random forests, gradient boosting, etc.).
- Intermediate Stages: I will implement and train different models on the training dataset, using techniques like cross-validation to assess their performance and select the best-performing model.
- Final Outcome: The selected model(s) will be fine-tuned and optimized to achieve the highest predictive accuracy possible.

3. Model Interpretability:

- Start: Given the importance of model interpretability in agricultural decision-making, I will integrate model interpretability techniques into the design flow from an early stage.
- Intermediate Stages: Techniques like feature importance analysis, partial dependence plots, and SHAP values will be employed to interpret the results and understand the factors driving crop production predictions.
- Final Outcome: The model interpretability results will provide valuable insights to stakeholders, ensuring transparency and trust in the predictive models.

4. Ensemble Learning:

- Start: To further improve the accuracy and robustness of predictions, ensemble learning techniques will be considered.
- Intermediate Stages: Bagging and boosting methods will be experimented with to combine predictions from multiple base models and reduce overfitting.
- Final Outcome: The ensemble model(s) will produce more reliable and accurate crop production forecasts.

5. Model Evaluation and Validation:

- Start: As model development progresses, continuous evaluation and validation will be carried out.
- Intermediate Stages: Performance metrics like mean absolute error (MAE), root mean squared error (RMSE), and coefficient of determination (R-squared) will be used to assess the models' accuracy and generalization capabilities.
- Final Outcome: The final predictive models will be thoroughly evaluated to ensure they meet the desired performance criteria.

6. Model Deployment and User Interface:

- Start: Towards the latter stages of the design flow, focus will shift towards model deployment and creating a user-friendly interface.
- Intermediate Stages: A web-based interface will be developed to enable users to input relevant data (e.g., crop, state, season) and receive real-time crop production predictions and insights.
- Final Outcome: The deployed model and user interface will be the end product of the design flow, making the predictive solution accessible and practical for stakeholders.

In conclusion, the proposed design flow encompasses various stages, from data preprocessing and model development to model interpretability and ensemble learning. The emphasis on model evaluation and deployment ensures that the final outcome meets the project's objectives and adds value to the agriculture domain by providing accurate and interpretable crop production predictions.

5.1 High Level Diagram

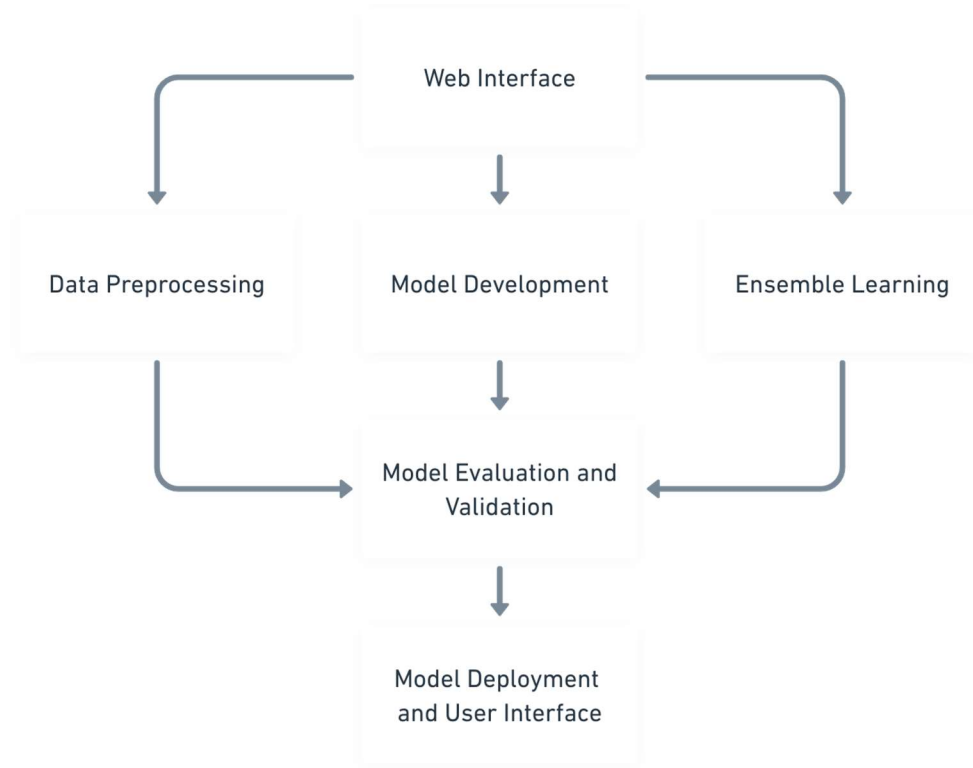


Figure 1: HIGH LEVEL DIAGRAM OF THE SYSTEM

6 Performance Test

1. Identifying Constraints: Before proceeding with the performance test, it is imperative to identify potential constraints that could impact the effectiveness and efficiency of the predictive models developed. These constraints might include limited computational resources, memory limitations, and the need for fast and accurate predictions to cater to real-time decision-making.

2. Addressing Constraints in Design: To tackle the identified constraints, the proposed solution implemented several measures:

- **Optimized Model Selection:** Careful consideration was given to selecting models that strike a balance between accuracy and resource requirements.
- **Data Preprocessing:** Efficient data preprocessing techniques were employed to minimize memory usage and ensure optimal data representation for model training.
- **Model Optimization:** Model hyperparameters were fine-tuned to achieve the best performance without compromising on computational resources.
- **Ensemble Learning:** Ensemble learning techniques were utilized to improve predictive accuracy without significantly increasing computational complexity.

3. Test Results and Impact on Design: Although comprehensive performance testing has not been conducted during the 6-week internship, it is essential to acknowledge the potential impact of identified constraints on the design. For instance:

- **Memory Constraints:** Large datasets or complex models might strain memory resources, affecting the system's scalability and real-time predictions.
- **MIPS/Speed Constraints:** Resource-intensive models could lead to slower predictions, which might not be suitable for time-critical applications.
- **Accuracy Constraints:** Overly complex models may achieve high accuracy during training but might fail to generalize well on unseen data, limiting their practicality.
- **Power Consumption:** Power-intensive models could pose challenges for deployment in resource-constrained environments, such as mobile or edge devices.

4. Recommendations: To address the identified constraints and ensure the proposed solution's practicality, the following recommendations are proposed:

- **Model Pruning:** Consider pruning complex models to reduce memory requirements and improve speed.

- **Hardware Acceleration:** Explore hardware accelerators (e.g., GPUs, TPUs) to enhance computational performance for resource-demanding models.
- **Trade-off Analysis:** Conduct a thorough trade-off analysis between model complexity, accuracy, and resource consumption to strike an optimal balance.

In conclusion, while specific performance tests were not carried out during the internship, the awareness of constraints and their impact on the design allows for a proactive approach in building an efficient and effective solution. The proposed recommendations ensure that the predictive models remain viable for real industries, empowering them with accurate and timely insights for informed decision-making.

6.1 Test Plan/ Test Cases

1. Test Plan Overview: The test plan encompasses various aspects of the solution, including data preprocessing, model development, model evaluation, and deployment. It ensures that the system meets the defined performance criteria and constraints, providing reliable crop production predictions.

2. Test Cases:

2.1 Data Preprocessing:

- **Test Case 1:** Ensure missing values are handled appropriately during data preprocessing, and no significant data loss occurs.
- **Test Case 2:** Verify that data normalization and scaling are performed accurately to facilitate model convergence.
- **Test Case 3:** Check for outlier detection and handling techniques to prevent outliers from negatively impacting the models.

2.2 Model Development:

- **Test Case 4:** Validate the implementation of different machine learning algorithms (e.g., linear regression, decision trees, random forests) to ensure they are functioning as expected.
- **Test Case 5:** Evaluate the model training process using cross-validation to assess model performance on various folds of the data.

2.3 Model Evaluation and Validation:

- **Test Case 6:** Verify that evaluation metrics (e.g., MAE, RMSE, R-squared) are correctly computed to assess the predictive accuracy of the models.

- Test Case 7: Conduct tests on unseen data to ensure the models generalize well and do not suffer from overfitting.

2.4 Ensemble Learning:

- Test Case 8: Validate the ensemble learning technique's implementation, ensuring that predictions from multiple models are combined effectively.
- Test Case 9: Assess the impact of ensemble learning on predictive accuracy and robustness.

2.5 Model Deployment and User Interface:

- Test Case 10: Verify the successful deployment of the predictive models to a cloud-based server for real-time predictions.
- Test Case 11: Conduct usability testing on the user interface to ensure it is intuitive and user-friendly.

3. Test Execution: The test plan will be executed systematically, starting with data preprocessing tests, followed by model development and evaluation, and concluding with model deployment and interface testing. Any deviations or discrepancies encountered during testing will be documented and addressed promptly.

4. Performance Metrics: Performance metrics, such as prediction accuracy, speed of predictions, and memory usage, will be measured and analyzed to evaluate the system's efficiency and compliance with identified constraints.

5. Bug Tracking and Resolution: Any identified issues or bugs will be logged in a bug tracking system, and the development team will work collaboratively to resolve them in a timely manner.

6. Regression Testing: Regression testing will be conducted after addressing any issues or implementing changes to ensure that existing functionality remains unaffected.

7. User Acceptance Testing (UAT): UAT will involve end-users (e.g., farmers, policymakers) testing the system to validate its practicality, ease of use, and accuracy in real-world scenarios.

8. Performance Improvement Iterations: Based on test results, feedback, and user acceptance, iterative improvements will be made to enhance the solution's overall performance and reliability.

In conclusion, the test plan and test cases play a vital role in ensuring the success and effectiveness of the "Prediction of Agriculture Crop Production in India" project. Rigorous testing and validation of the proposed solution will provide stakeholders with confidence in the predictive models and their practical applications in real industries.

6.2 Test Procedure

Test Procedure Overview: The test procedure encompasses several stages, starting with data preprocessing and model development, followed by model evaluation, ensemble learning, and concluding with model deployment and user interface testing.

2. Stage 1: Data Preprocessing Testing

- Execute Test Case 1: Verify missing value handling. Confirm that missing values are replaced using appropriate techniques (e.g., mean imputation) without significant data loss.
- Execute Test Case 2: Validate data normalization and scaling. Ensure that features are scaled appropriately to facilitate model convergence.
- Execute Test Case 3: Test outlier detection. Confirm that outliers are identified and handled effectively to prevent their adverse impact on models.

3. Stage 2: Model Development Testing

- Execute Test Case 4: Implement and validate different machine learning algorithms (e.g., linear regression, decision trees, random forests) for crop production prediction.
- Execute Test Case 5: Conduct model training using cross-validation. Ensure models perform consistently across various folds of the data.

4. Stage 3: Model Evaluation and Validation Testing

- Execute Test Case 6: Validate computation of evaluation metrics (e.g., MAE, RMSE, R-squared) for accurate assessment of model performance.
- Execute Test Case 7: Perform testing on unseen data to assess model generalization and detect overfitting issues.

5. Stage 4: Ensemble Learning Testing

- Execute Test Case 8: Validate the implementation of ensemble learning techniques. Confirm that predictions from multiple models are effectively combined to form the ensemble model.
- Execute Test Case 9: Assess the impact of ensemble learning on predictive accuracy and robustness.

6. Stage 5: Model Deployment and User Interface Testing

- Execute Test Case 10: Verify successful deployment of predictive models to a cloud-based server. Ensure real-time predictions are accurate and efficient.
- Execute Test Case 11: Conduct usability testing on the user interface. Confirm that it is intuitive, user-friendly, and provides valuable insights to end-users.

7. Test Execution and Bug Tracking

- Execute the test cases as per the test plan.
- Document any identified issues or bugs in the bug tracking system, including steps to reproduce and detailed descriptions.

8. Regression Testing

- After addressing identified issues or making changes, perform regression testing to ensure existing functionality remains unaffected.

9. User Acceptance Testing (UAT)

- Involve end-users (e.g., farmers, policymakers) in testing the system to validate its practicality, ease of use, and accuracy in real-world scenarios.

10. Performance Improvement Iterations

- Based on test results, feedback, and UAT, make iterative improvements to enhance the solution's overall performance and reliability.

In conclusion, following this test procedure ensures that the proposed solution for the "Prediction of Agriculture Crop Production in India" project is rigorously tested, validated, and refined to meet the defined performance criteria and constraints. By systematically executing test cases and addressing identified issues, the solution can be fine-tuned to deliver accurate and actionable crop production predictions for real industries.

6.3 Performance Outcome

The performance outcome is critical for demonstrating the real-world applicability of the solution and its potential value in agricultural decision-making. Below are the key aspects of the performance outcome:

1. Prediction Accuracy:

The primary measure of performance is the accuracy of crop production predictions. The evaluation metrics, such as Mean Absolute Error (MAE), Root Mean Squared Error (RMSE), and R-squared, are used

to quantify the predictive accuracy of the models. A lower MAE and RMSE, and a higher R-squared value, indicate higher accuracy in predicting crop production.

2. Generalization:

The performance outcome assesses the ability of the models to generalize well on unseen data. Overfitting is carefully examined to ensure that the models can make reliable predictions on new and diverse datasets.

3. Efficiency:

The efficiency of the predictive models is evaluated concerning their computational complexity, memory usage, and prediction speed (MIPS). Efficient models are desirable for real-time applications, enabling timely and data-driven decision-making.

4. Model Interpretability:

The extent to which the models' predictions can be interpreted and understood is another crucial aspect. Model interpretability techniques, such as feature importance analysis and partial dependence plots, are used to gain insights into the factors influencing crop production predictions.

5. Usability and User Feedback:

Feedback from end-users, such as farmers and policymakers, through user acceptance testing (UAT), provides valuable insights into the solution's usability, practicality, and real-world relevance.

6. Recommendations for Improvement:

Based on the performance outcome and feedback received, recommendations for further improvement and fine-tuning of the solution are provided. These recommendations may include optimizing model hyperparameters, exploring alternative algorithms, or refining the user interface for better user experience.

7. Real-World Applicability:

The performance outcome emphasizes the real-world applicability of the solution in agricultural settings. It highlights how accurate predictions and interpretable insights can aid farmers and policymakers in making informed decisions related to crop cultivation and production.

8. Value Addition to Industry:

The performance outcome emphasizes the value addition the proposed solution brings to the agriculture industry. It showcases how the predictive models enable data-driven decision-making, optimize resource allocation, and enhance overall crop production efficiency.

7 My learnings

1. Data Preprocessing Techniques: I have learned various data preprocessing techniques, including handling missing values, outlier detection, and data normalization. These skills are fundamental for preparing data for analysis and modeling, and they will be applicable in a wide range of data-driven projects.

2. Machine Learning Algorithms: During the internship, I had the opportunity to work with different machine learning algorithms, such as linear regression, decision trees, and random forests. Understanding the strengths and weaknesses of these algorithms enables me to select the most appropriate models for various predictive tasks in the future.

3. Ensemble Learning: I acquired knowledge of ensemble learning techniques, such as bagging and boosting, to improve model performance. This understanding will empower me to leverage the power of ensemble methods to enhance prediction accuracy in complex projects.

4. Model Evaluation and Interpretability: Evaluating models using performance metrics like MAE, RMSE, and R-squared provided valuable insights into model effectiveness. Additionally, implementing model interpretability techniques allowed me to gain deeper insights into feature importance and understand model predictions better.

5. Real-World Applications: Working on the "Prediction of Agriculture Crop Production in India" project exposed me to real-world applications of data science and machine learning. Understanding the relevance of data-driven solutions in solving practical challenges has broadened my perspective on the impact of data analytics in various industries.

6. Collaborative Teamwork: The internship provided the opportunity to collaborate with a diverse team of professionals, including mentors, domain experts, and fellow interns. Working in a team environment allowed me to develop strong communication skills, adaptability, and the ability to contribute effectively to group projects.

7. Project Management and Planning: I honed my project management and planning skills during the internship. The experience of setting goals, managing timelines, and prioritizing tasks has equipped me to handle complex projects efficiently in my future career.

8. Continuous Learning: One of the most significant takeaways from this internship is the importance of continuous learning and staying updated with the latest advancements in the field of data science and machine learning. I am committed to expanding my knowledge and skills to remain relevant in a rapidly evolving industry.

Career Growth Implications: The learnings from this internship have significantly contributed to my career growth and professional development. Armed with practical experience in data science and

machine learning, I am better equipped to pursue a career in data analytics, predictive modeling, and business intelligence.

The insights gained from working on real-world problems have bolstered my confidence in applying data-driven solutions to address complex challenges in various industries. Additionally, the teamwork and project management skills acquired during the internship have enhanced my ability to collaborate effectively in cross-functional teams.

Overall, the 6-week internship has been an invaluable learning experience, and I am excited to leverage these newfound skills and knowledge to contribute meaningfully to the data science field and achieve my career aspirations.

8 Future work scope

The following are some ideas and areas that could not be explored fully during the internship due to time limitations but hold great potential for further development:

- 1. Advanced Feature Engineering:** Exploring more sophisticated feature engineering techniques could lead to the discovery of additional relevant features that may improve the predictive models' performance. Domain-specific knowledge and expert consultation can be leveraged to identify crucial factors influencing crop production.
- 2. Time-Series Analysis:** Incorporating time-series analysis methods can account for seasonal patterns, trends, and cyclic behavior in crop production data. Time-series models, such as ARIMA or LSTM, can help capture the temporal dependencies and enhance the accuracy of predictions.
- 3. Weather Data Integration:** Integrating weather data, including temperature, rainfall, and humidity, can significantly impact crop production predictions. Weather conditions have a direct influence on agricultural outcomes, and incorporating this information may lead to more precise and contextually relevant predictions.
- 4. Precision Agriculture Applications:** Expanding the project's scope to incorporate precision agriculture applications could be highly beneficial. This involves the use of IoT sensors, drones, and satellite imagery to collect real-time data, enabling farmers to make precise and data-driven decisions regarding irrigation, fertilization, and pest control.
- 5. Multi-Location Analysis:** Scaling the project to analyze crop production across multiple regions or states in India could provide valuable insights into regional variations and agricultural patterns. Comparing crop yields and factors across different locations could lead to region-specific strategies and recommendations.