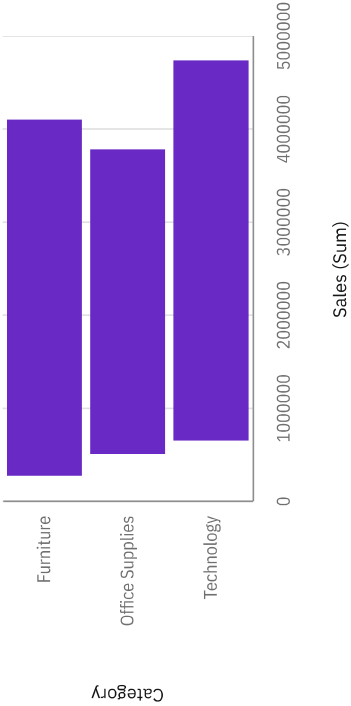


Tab 1

Order ID

Sales by Category



25K

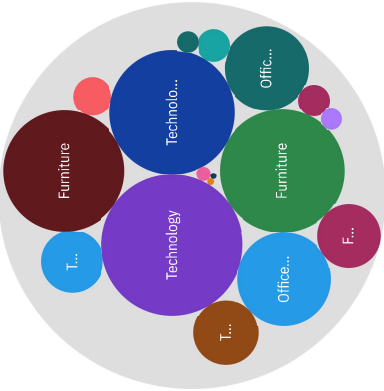

Order ID

Category hierarchy colored by Sub-Category and sized by


Sales



Order ID by Region



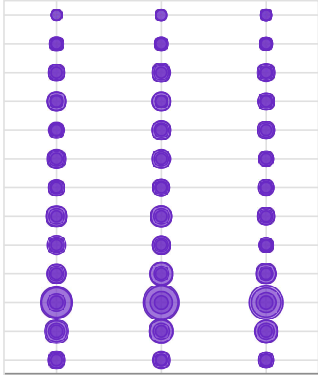
Region colored by Profit sized by Sales



South Asia

Region by Category with points for Order Priority

Shipping Cost (Sum)



W... Cent... Cent... East Africa EMEA
South North Oce... Nort... Sout... Car...

Region