


Hack-a-thon Solving for India - NIT Jamshedpur



TEAM NAME: Dev_OP



PROJECT NAME: FinTrack

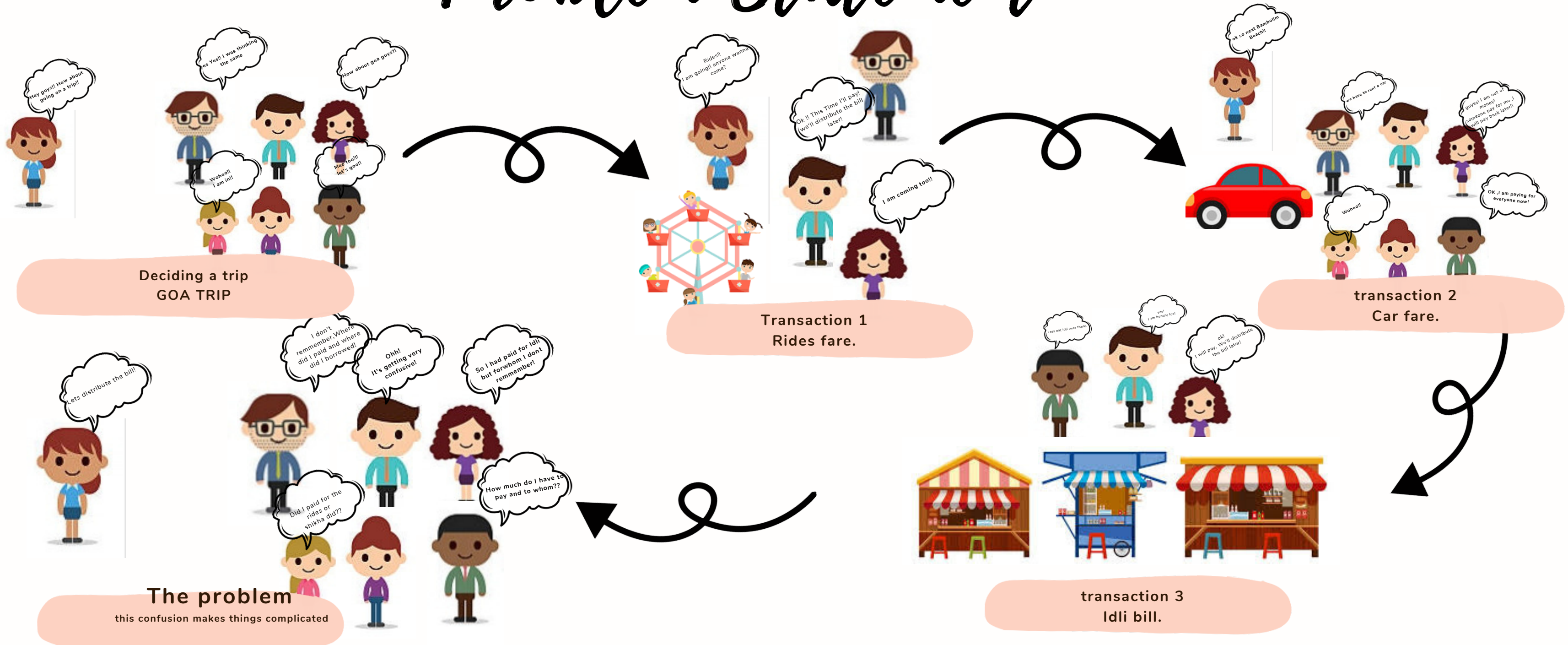


TEAM MEMBERS: Nand Raj

Ekta Kumari




Problem Statement



● The procedure of dividing the bill among a large group of persons during a trip is sometimes complicated and time-consuming.

● It's up to each person to figure out what their fair share is, which can lead to confusion and arguments.

Solution: The Idea.



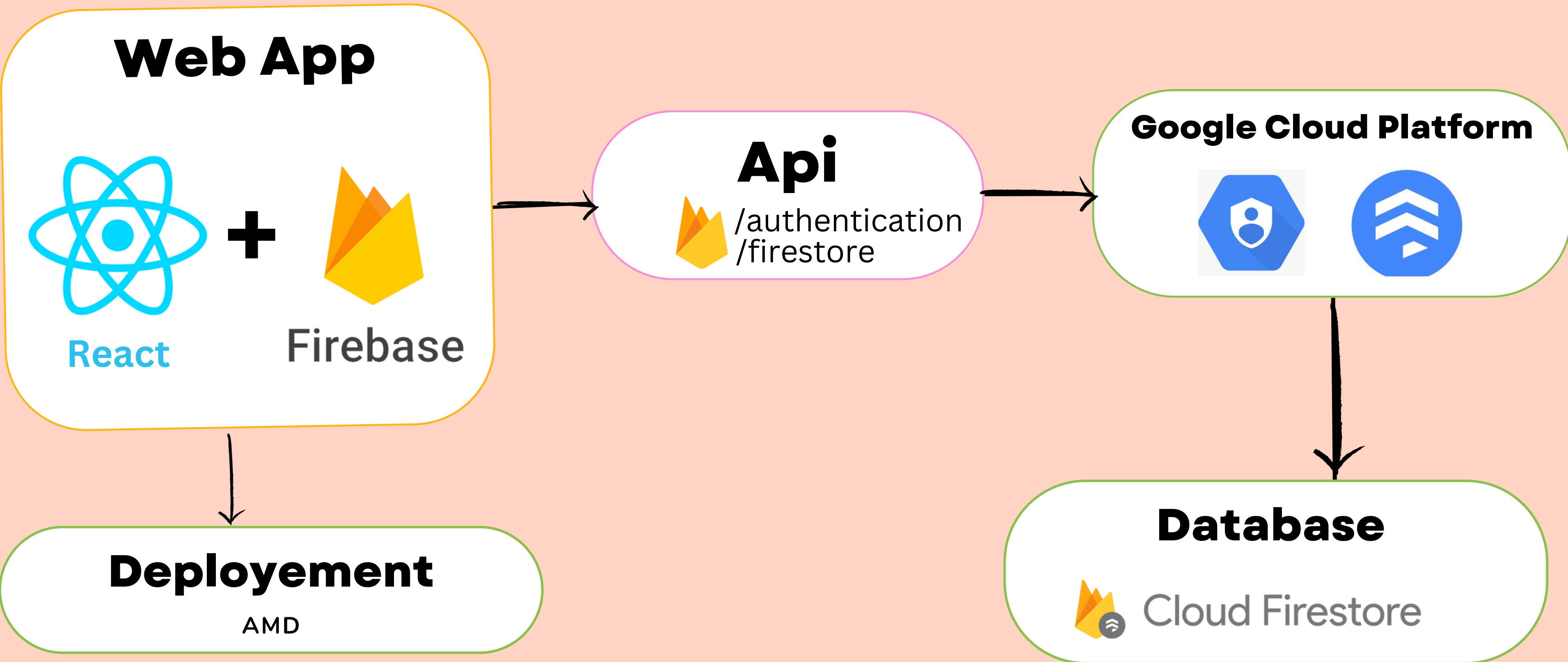
● This website is designed to make it easier to divide up the bill among multiple persons by giving a simple interface for doing so.

The website then determines how much each participant should pay after considering everyone's share.

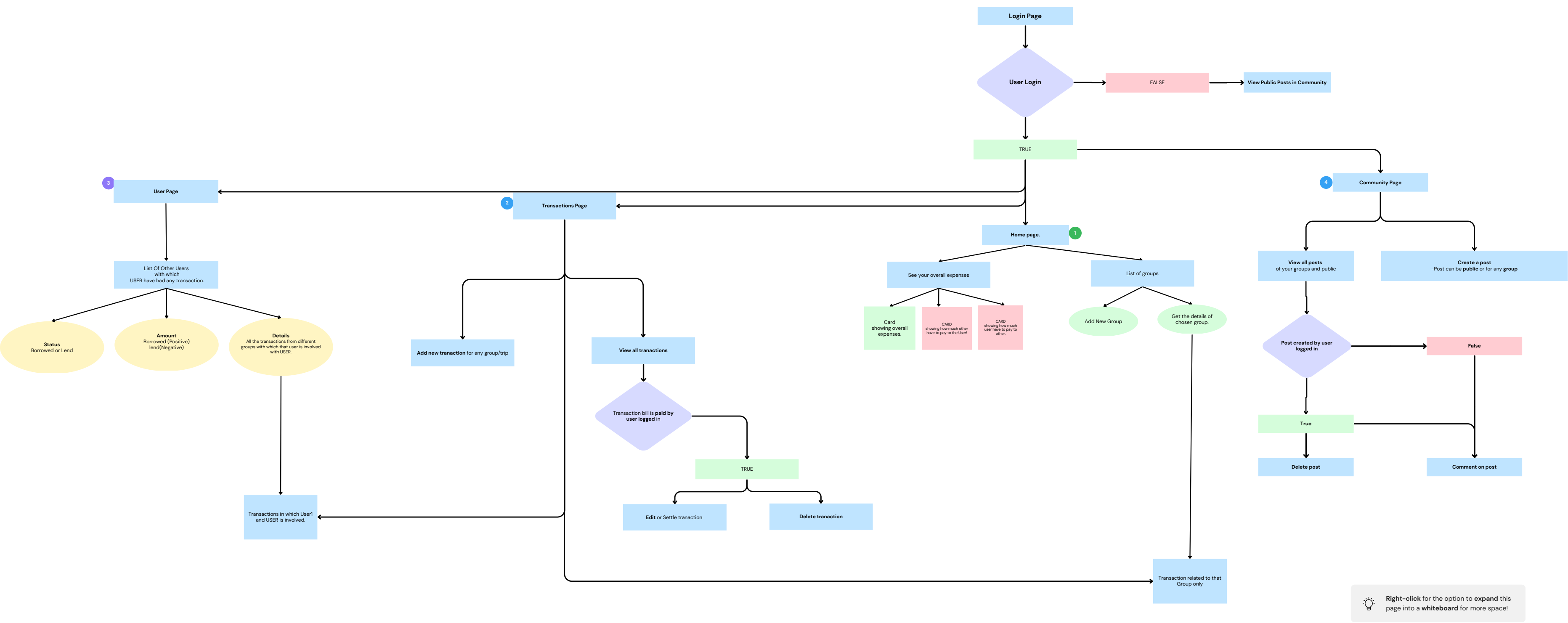
● The intention is to facilitate effortless bill sharing by doing away with time-consuming laborious calculations, hence minimizing room for error and maximizing openness."

As we say,
"Split the Bill, not the Friendships!!"

Technical Architecture



Let's visualize our current process and workflow of our website.



💡 Right-click for the option to **expand** this page into a **whiteboard** for more space!

Home page

Home page shows Three Cards:

a. Total Expenditure

The total money that the user has spent that is sum total of all the transactions and from all the groups wherever the user is involved.

b. I owe people

The total money that the user have lend to other users summing over all the transactions.

c. People owe me

The total money that the user has to pay to the other users summing over all the transactions.

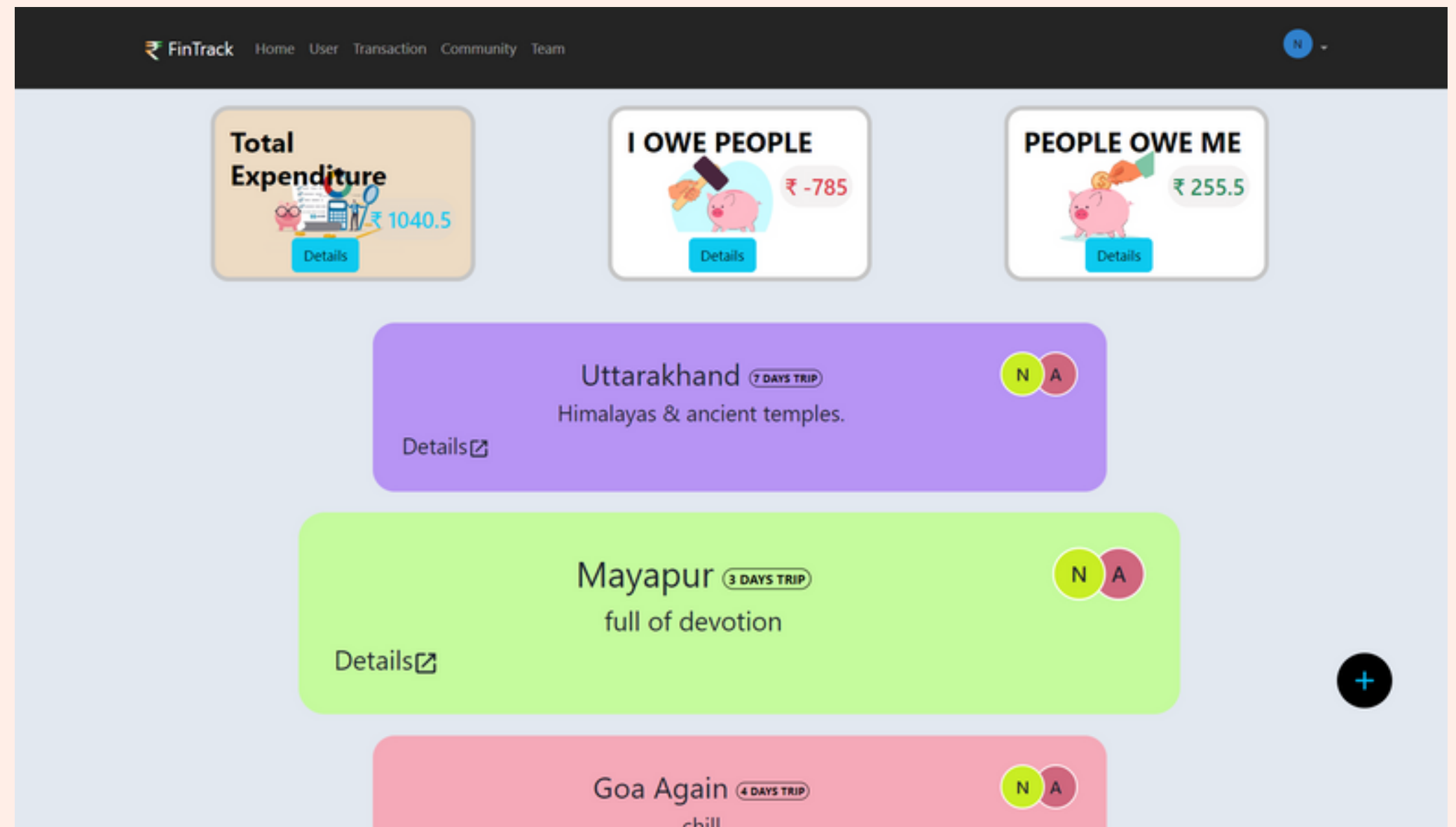
It shows different cards for different groups.

For each group, we can see

- All the transactions related to that group.
- All the users are involved in that group.
- Number of days of the trip.

We can add new Group.

Website's Home page



User page

The user page shows the list of other users with which the user is involved in any transaction.

The table shows a list of users with the following information:

a. **User**

the user with which there ever happened any transactions in any group.

b. **Status**

It shows whether

- I've lent the money(Green badge) (or)
- I have borrowed the money(red badge)

c. **Amount**

The total amount that is sum total of all the transactions ever happened between me and that user.

- if lent, the amount will be shown negative, red
- if borrowed, the amount will be shown positive, green

d. **Details**

By clicking on this button, You got to see all the transactions details where you have involved with that user.

Website's User page

FinTrack Home User Transaction Community			
Users			
Name	Status	Amount	Details
EKKRI	LENT	231.5	Details
TEST1	BORROWED	-525	Details

Copyright © 2023 FinTrack
Made with ❤️ in India

<https://fintrack-nj.netlify.app/user>

transaction page

The Transaction page shows All the transactions .

- a. User who had paid for others.
- b. Users who are involved in that transaction.
- c. Date and day
- c. **Status**
 - Pending(Red)
 - Settled(Green)
- b. **Actions**

It shows two Actions:

 - Delete
 - Settled

We can filter the transactions on the following basis:

- A. Group-wise filter
- B. User-Wise filter
- B. Group+User-Wise filter

We can add a new Transaction by clicking on the add button.

Website's transaction page

Name	Category	Day	Date	Status	Amount	Actions
Mayapur Paid by: TEST1	Drinks lassi	2	Sat Apr 15 2023	PENDING	20 N T	
Uttarakhand Paid by: TEST1	movie some desc	1	Wed Mar 15 2023	SETTLED	500 T N	
Uttarakhand YOU Paid	Test435 test	3	Mon Apr 10 2023	SETTLED	463 E N	
Mayapur Paid by: TEST1	Breakfast idli	2	Fri Apr 14 2023	PENDING	50 N T	
Goa Again Paid by: TEST1	Movie jurassic	3	Sat Apr 15 2023	PENDING	500 N T	