

## Super Store Sales Dashboard

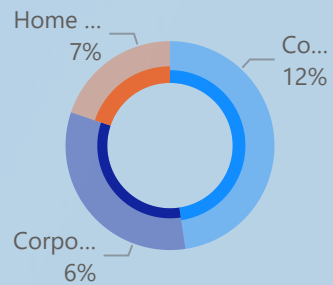
Central

East

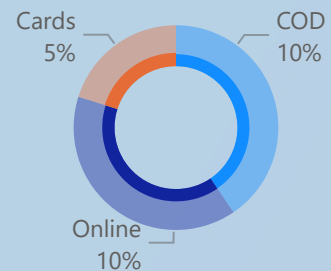
South

West

### Sum of Sales by Segment



### Sum of Sales by Payment Mode



Sales

85.35K

Quantity

905

Profit


22.51K

Avgdelivery

3.92


### Monthly sales by YOY

Year ● 2019 ● 2020




### Monthly Profit by YOY

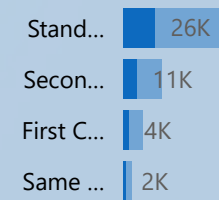
Year ● 2019 ● 2020



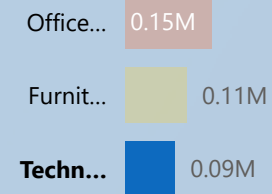
### Sales by SubCategory



### Sales by Shipmode



### Sales by Category



Sum of Sales by Order Date

