

Super Store Sales Dashboard

Central

East

South

West

3.93

Average of Averag deliev...

1.79K

Count of Sales

553.49K

Sum of Sales

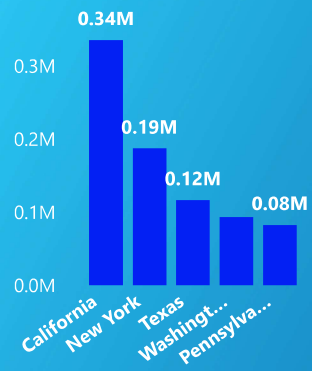
53.60K

Sum of Profit

7K


Sum of Quantity

Sum of Sales by State

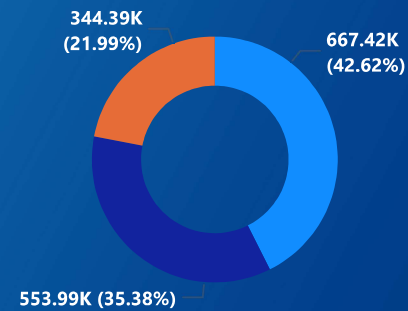


Sum of Profit by Month and Year

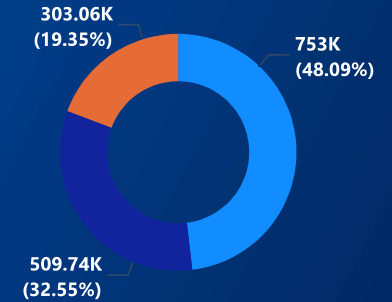
Year ● 2019 ● 2020



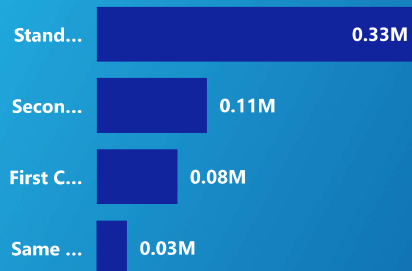
Sum of Sales by Payment Mode



Sum of Sales by Segment




Sum of Sales by Ship Mode



Sum of Sales by Month and Year

Year ● 2019 ● 2020



Sum of Sales by Category

