

SPACE IS THE PLACE

PRESTON Y. DRUM

ERIC BAILEY

NAPTAKER
NAPTIME

INTRO

$\text{♩} = 150$

BASS

DRUMS

ARP E_b^7

D^7

E_b^7

D^7

5

E_b^7

G_b^7

B_b

GROOVE

BRIDGE

14

Musical score for the Bridge section, measures 14-17. The score is written for guitar, featuring a treble clef staff with a key signature of one flat (Bb) and a common time signature (C). The bass staff is also in common time. The guitar part includes a melodic line with a trill in measure 15, a double bar line in measure 16, and a final melodic phrase in measure 17. The bass part provides a rhythmic accompaniment with eighth and sixteenth notes. The guitar part is marked with a 'T' (Tremolo) and a 'B' (Bend) in measure 14, and a 'T' (Tremolo) in measure 15. The bass part is marked with a 'T' (Tremolo) in measure 14, and a 'B' (Bend) in measure 15. The guitar part is marked with a 'T' (Tremolo) in measure 16, and a 'B' (Bend) in measure 17. The bass part is marked with a 'T' (Tremolo) in measure 16, and a 'B' (Bend) in measure 17.

FUZZ BRIDGE

B



F#



B



F#



B




F#



F



18



DOUBLE TIME
B



F#



B



26



F#




B



F#



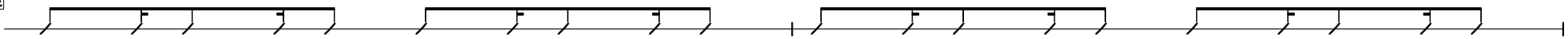
29



F

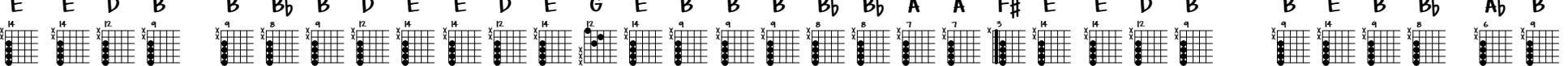


32



STONER

$\text{♩} = 69$



34



♩ = 150

Musical score for "The Rose Tree" in 3/4 time, tempo 150. The score is written for voice (Soprano, Alto, Tenor, Bass) and piano accompaniment. The key signature is one flat (B-flat). The piano part features a prominent bass line with eighth and sixteenth notes, and a treble part with chords and single notes. The vocal parts are arranged in a four-part harmony. The score includes a key signature change from one flat to two flats (B-flat and E-flat) in the final section.

50

IF YOU BURY ME A-LIVE NOW, BA - BY, WHAT'D YOU EXPECT TO HAPPEN TO ME?