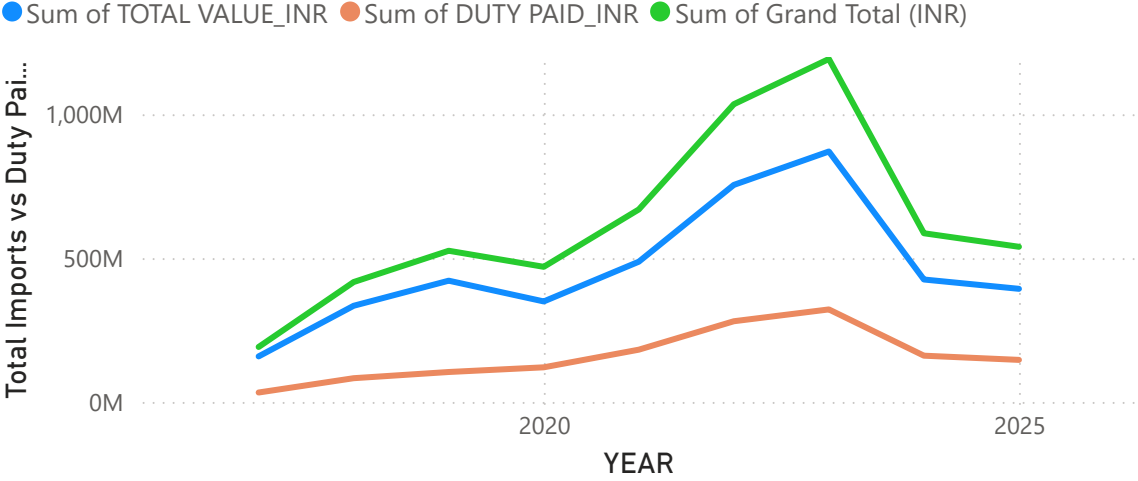



Sum of TOTAL VALUE_INR, Sum of DUTY PAID_INR and Sum of Grand Total (INR) by YEAR

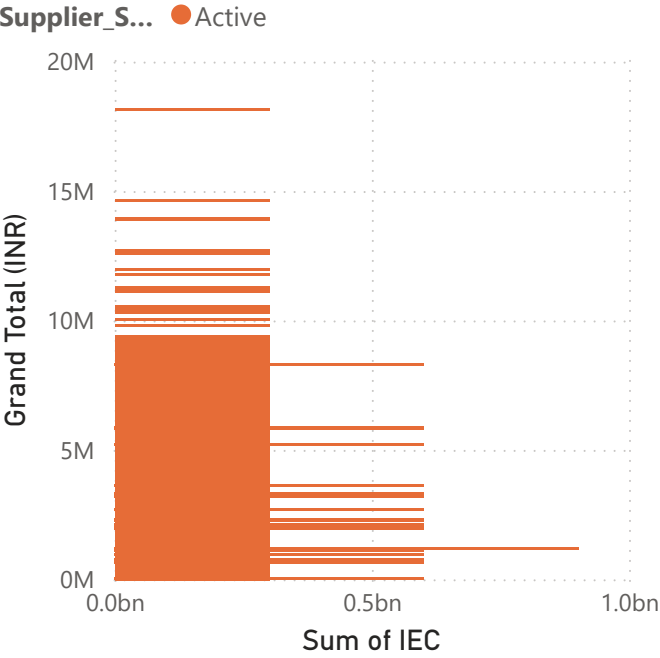


Sum of Qty by Sub-Category



Grand Total (INR)	Total		
YEAR	YoY_GrandTotal	YoY_DutyPaid	YoY_TotalValue
2018	1.18	1.52	1.11
2019	0.26	0.26	0.26
2020	-0.11	0.16	-0.17
2021	0.42	0.51	0.40
2022	0.55	0.54	0.55
2023	0.15	0.15	0.15
2024	-0.51	-0.50	-0.51
2025	-0.08	-0.09	-0.08
Total	8.59	7.90	8.86

Sum of IEC by Grand Total (INR) and Supplier_Status



Sum of CapacityNumeric and Sum of Qty by IEC and landed_cost_per_unit

