

HR ANALYTICS DASHBOARD FOR ATTRITION

Attrition by Department

Human
Resources

Research &
Development

Sales

Attrition by Gender

☐ Female

☐ Male

Overall
Employees
1470

Attrition
Count
237

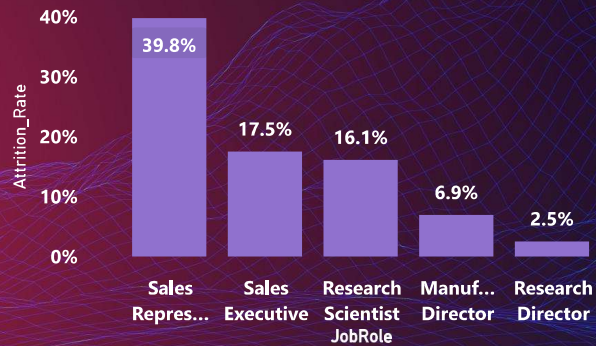
Attrition Rate
16.1%

Average Age
37

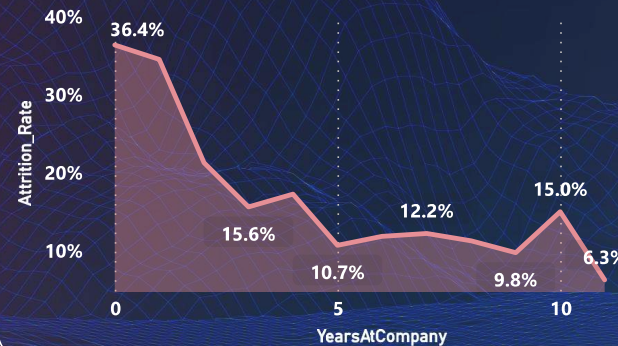
Average
Salary
₹6.5K

Years at
company
7

Attrition by Job Role

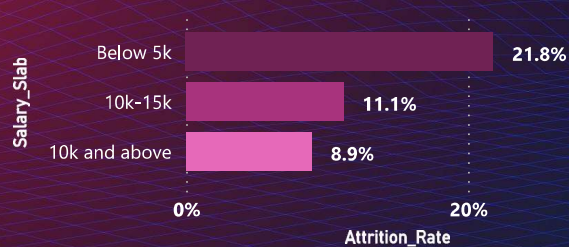


Attrition by Years at company

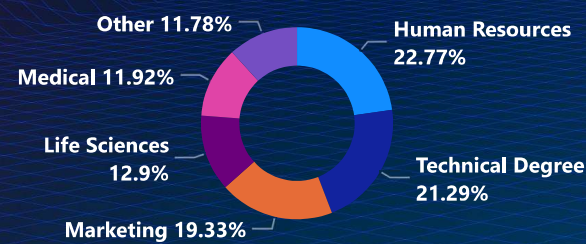


| JobRole | 1 | 2 | 3 | 4 | Total |
|---------------------------|----|----|----|----|-------|
| Sales Representative | 7 | 10 | 9 | 7 | 33 |
| Sales Executive | 16 | 9 | 18 | 14 | 57 |
| Research Scientist | 13 | 10 | 15 | 9 | 47 |
| Research Director | 0 | 1 | 1 | 0 | 2 |
| Manufacturing Director | 2 | 2 | 4 | 2 | 10 |
| Manager | 1 | 2 | 1 | 1 | 5 |
| Laboratory Technician | 20 | 8 | 21 | 13 | 62 |
| Human Resources | 5 | 2 | 3 | 2 | 12 |
| Healthcare Representative | 2 | 2 | 1 | 4 | 9 |
| Total | 66 | 46 | 73 | 52 | 237 |

Attrition by Salary slab



Attrition by Education Field



Attrition by Age group

