

sum of open
96.83K



IndianOil

Close and Open by Year
11.93K!
Goal: 11.93K (-0.05%)

Close and Open by Month
7.84K✓
Goal: 7.84K (+0.05%)

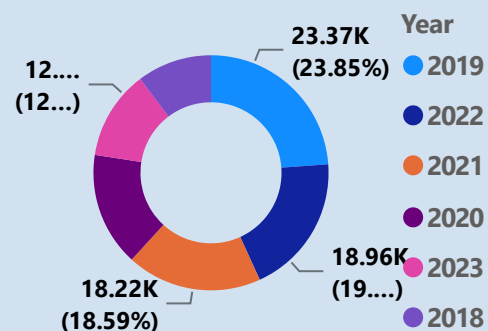
sum of high
98.00K

sum of low
95.42K

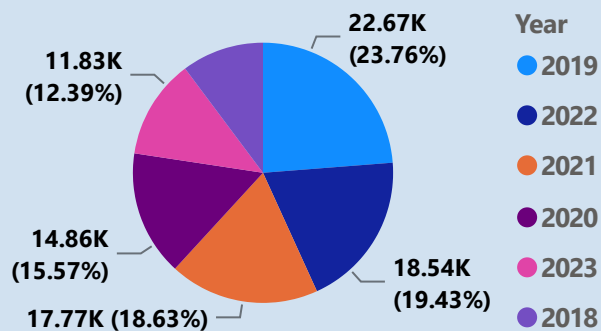
Close and Open by Month
19.21K!
Goal: 19.24K (-0.17%)

Close and Open by Quarter
24.30K!
Goal: 24.37K (-0.3%)

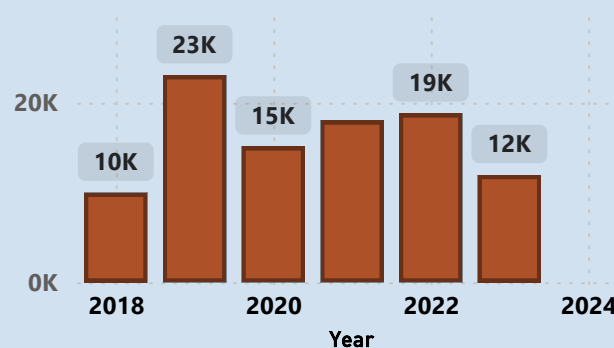
Sum of High by Year



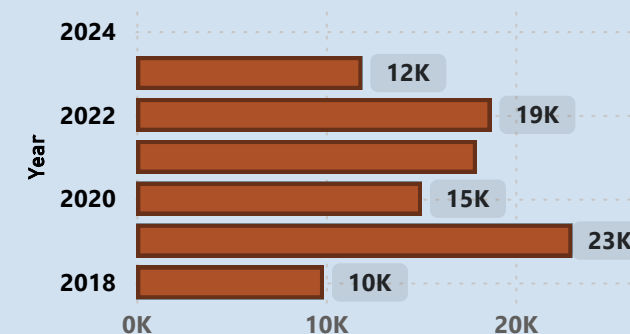
Sum of Low by Year



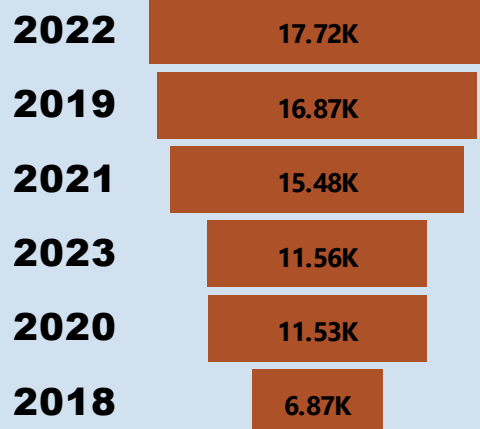
Sum of Open by Year



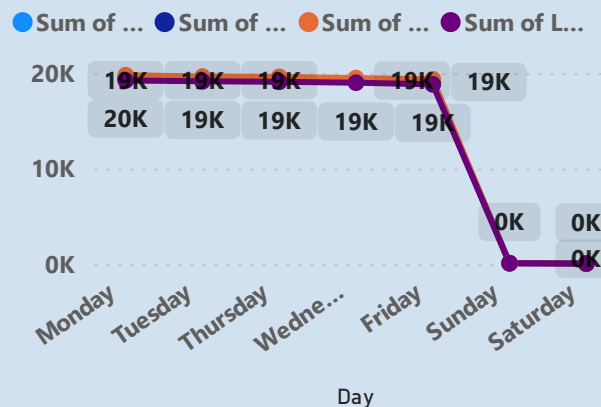
Sum of Close by Year



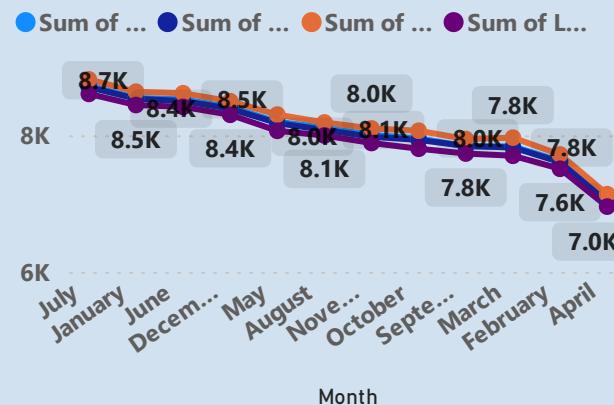
Sum of Adj Close by Year



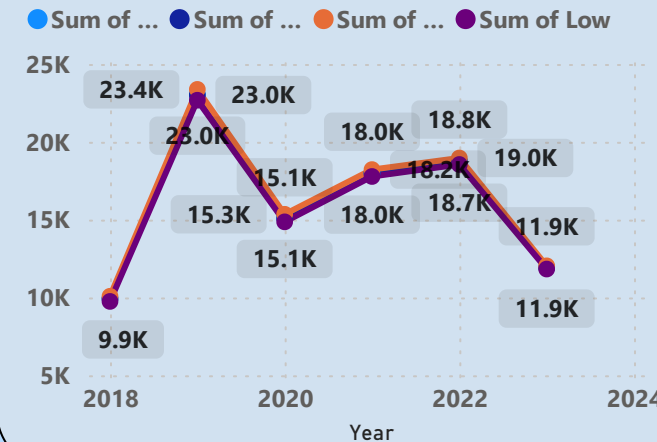
Sum of Open, Close, High and Low by Day



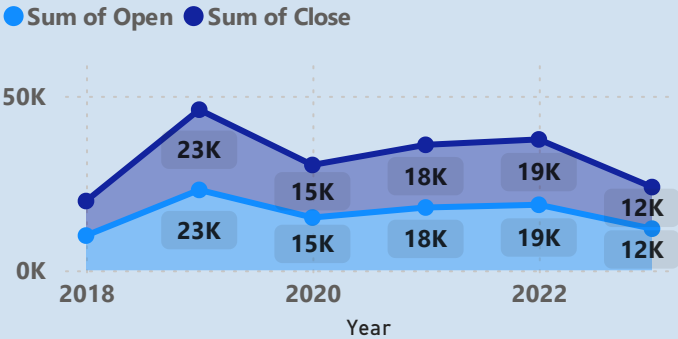
Sum of Open, Close, High and Low by Month



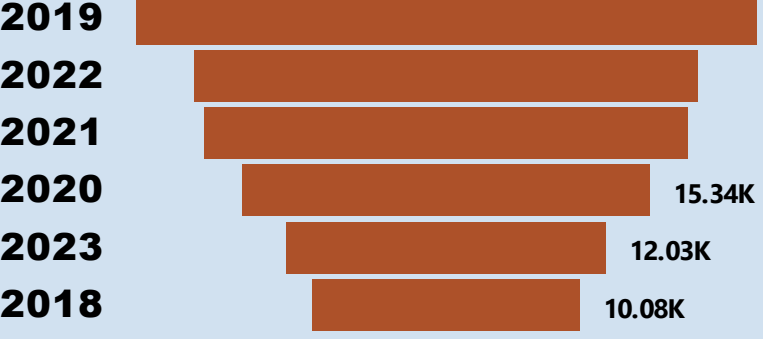
Sum of Open, Close, High and Low by Year



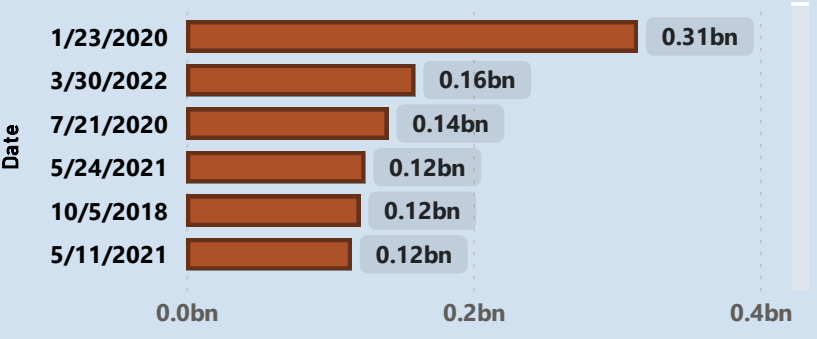
Sum of Open and Close by Year



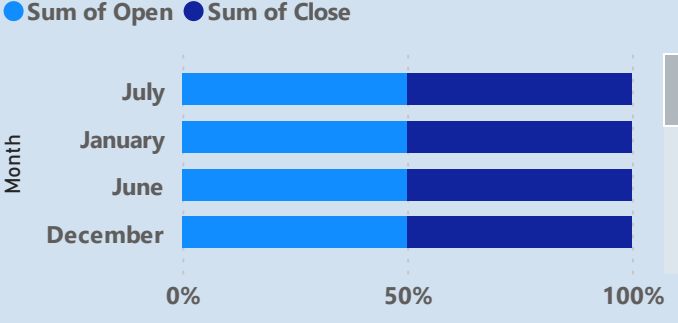
Sum of High and Low by Year



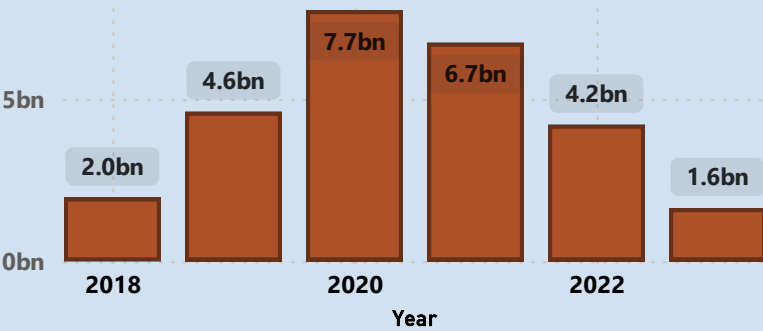
Sum of Volume by Date



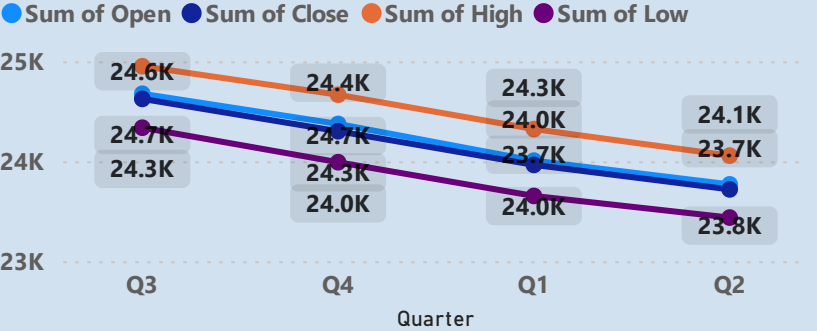
Sum of Open and Close by Month



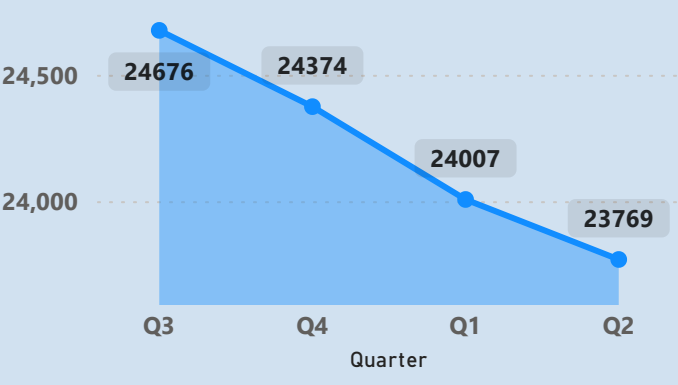
Sum of Volume by Year



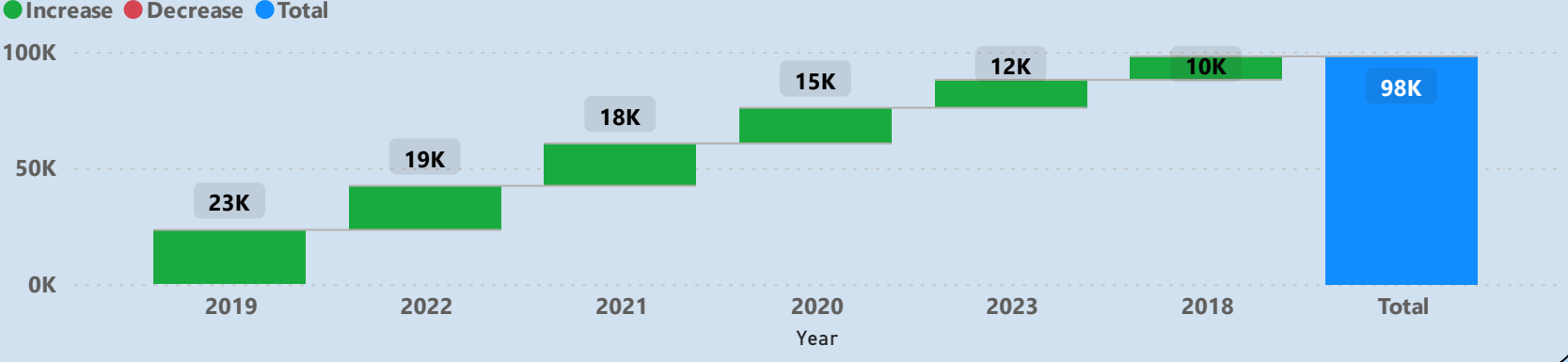
Sum of Open, Close, High and Low by Quarter



Sum of Open and Sum of High by Quarter



Sum of High by Year



Sum of Year	Quarter	Month	Sum of Open	Sum of Close	Sum of High	Sum of Low
220273	Q3	July	8,726.55	8,703.80	8,818.07	8,606.18
218166	Q4	December	8,412.38	8,390.05	8,499.12	8,300.28
216240	Q1	January	8,546.38	8,535.22	8,638.07	8,443.38
214230	Q2	June	8,524.55	8,500.50	8,615.75	8,415.90
210186	Q2	May	8,197.95	8,177.88	8,302.88	8,065.58
208059	Q3	August	8,110.70	8,077.97	8,188.03	7,996.75
206148	Q1	March	7,836.82	7,821.28	7,965.10	7,700.40
206050	Q3	September	7,838.60	7,842.68	7,944.98	7,733.27
204022	Q4	November	8,007.20	7,978.27	8,099.95	7,887.15
204016	Q4	October	7,954.50	7,932.62	8,066.73	7,803.37
198061	Q1	February	7,623.55	7,607.68	7,719.23	7,509.88
185929	Q2	April	7,046.85	7,040.80	7,138.15	6,955.68
2491380			96,826.03	96,608.75	97,996.07	95,417.83