



# Dashboard Analisis Kinerja Kimia Farma 2020-2023

date

▼

provinsi

▼

branch\_name

▼

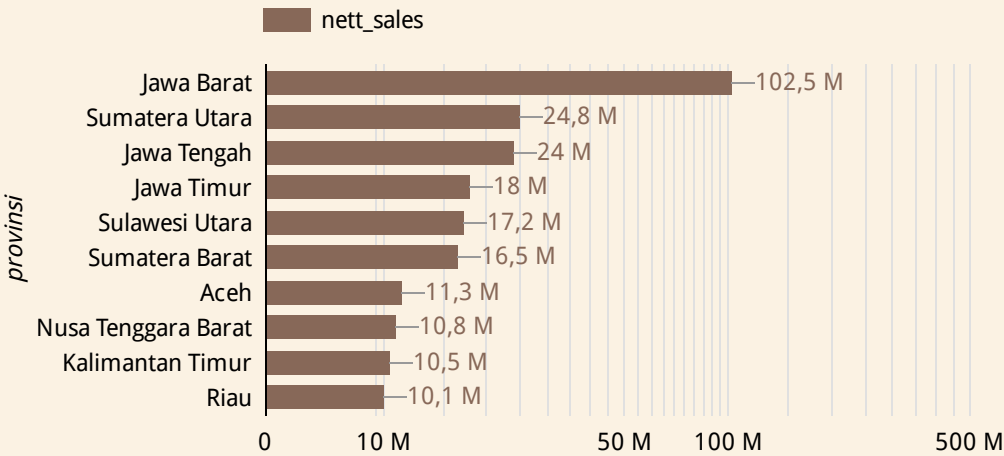
Tags (enter keyword to search)

Berisi

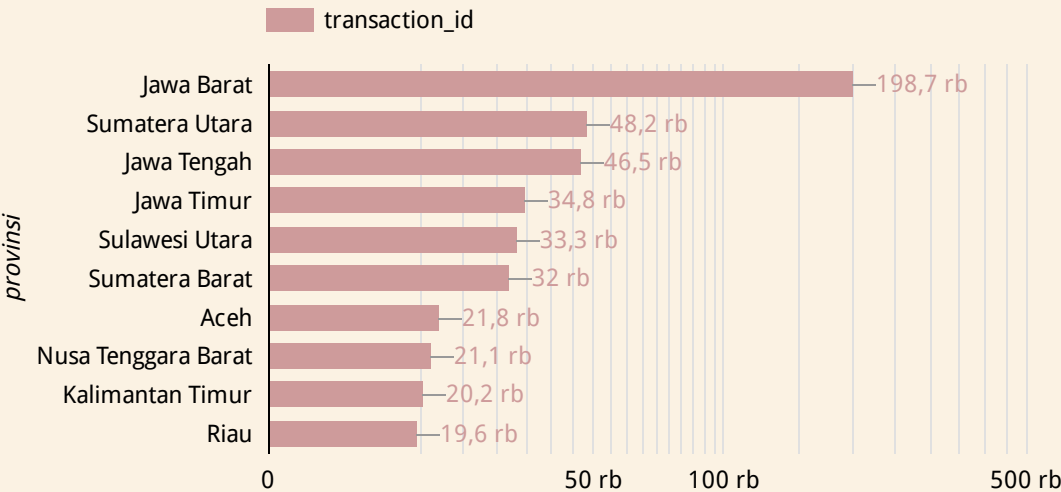
▼

Masukkan nilai

Top 10 Nett Sales per Provinsi



Top 10 Total Transaksi per Provinsi



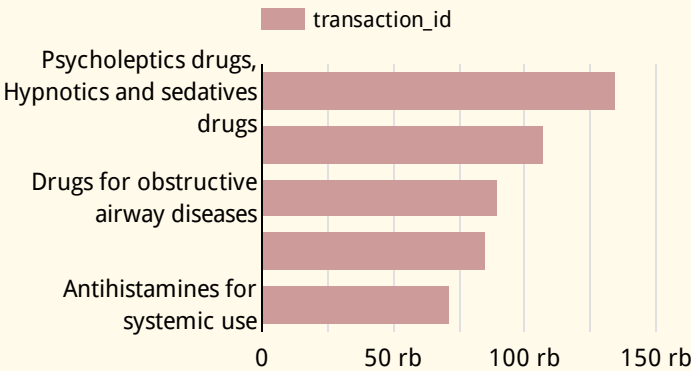
total transaksi

transaction\_id  
672,5 rb

total nett profit

nett\_profit  
98,5 M

Top 5 Produk Paling Populer

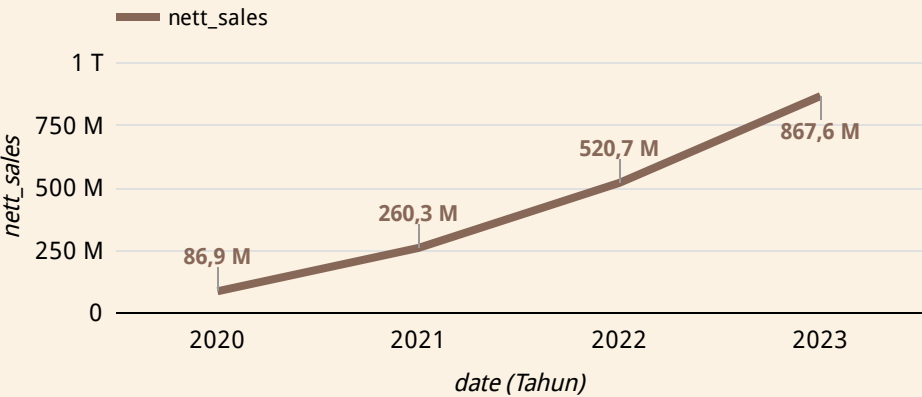


Top 5 Cabang: Rating Tinggi - Rating Transaks...

branch_name	kota	rating_caba ng	rating_transa ksi
1.. Kimia Farma - Klin...	Subang	42,5 rb	39 rb
2.. Kimia Farma - Apo...	Subang	43,2 rb	37,4 rb
3.. Kimia Farma - Klin...	Garut	38,3 rb	34,7 rb
4.. Kimia Farma - Klin...	Sukab...	34,8 rb	31 rb
5.. Kimia Farma - Apo...	Garut	33,5 rb	30,6 rb

1 - 5 / 210

Tren Pendapatan Tahunan (2020-2023)



Peta Persebaran Nett Profit per Provinsi

