

Sales Analysis Dashboard

Product Category

Drink

Food

Order

Distribu...

Online

Retail

Year

2019

2020

2021

Revenue

17,91M

Average Price

340,73

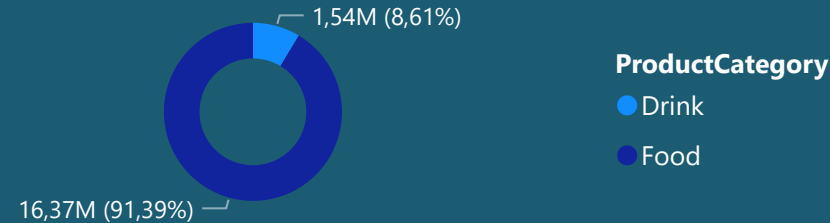
Total Order

52 561,00

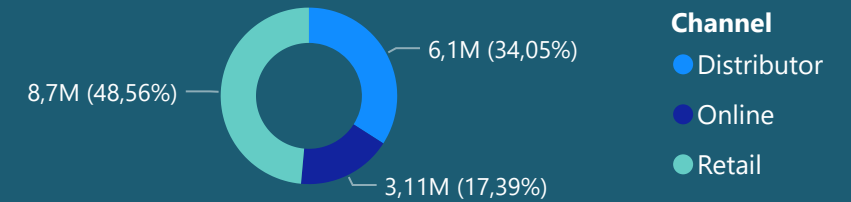
Revenue by ProductGroup



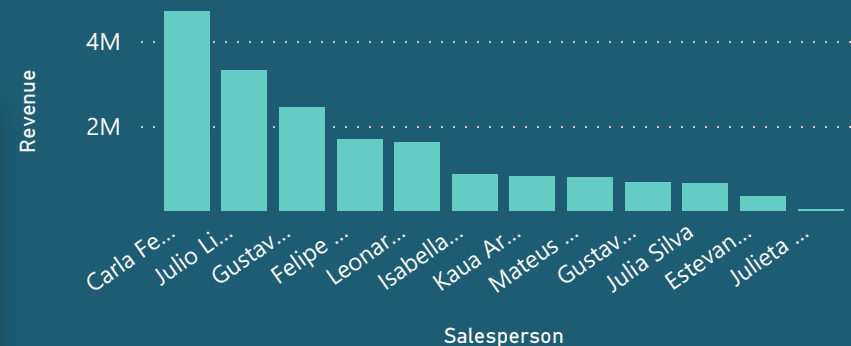
Revenue by Product Category



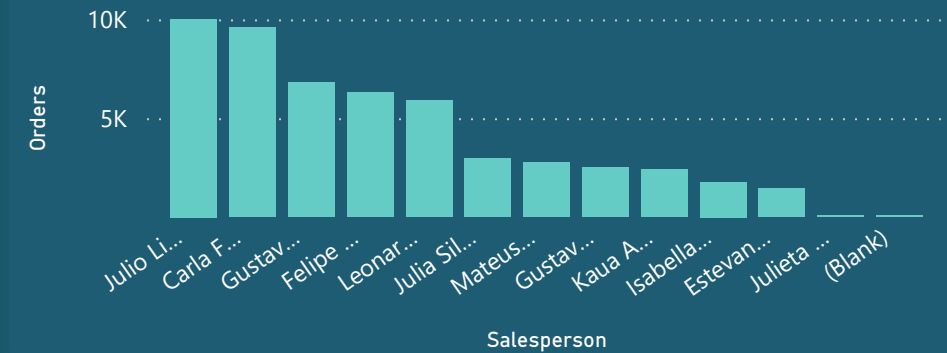
Revenue by Channel



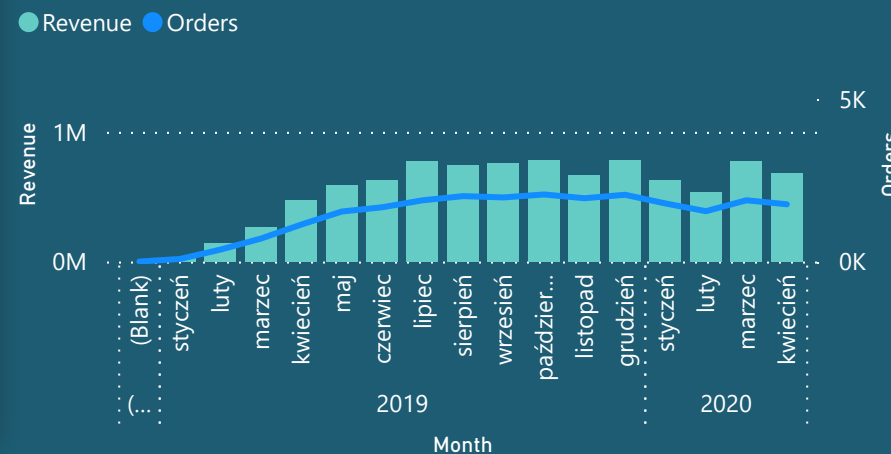
Revenue by Salesperson



Orders by Salesperson



Revenue i Orders by Years and Months



Salesperson	Orders	Revenue	AverageTicketPrice
Julia Silva	2973	652 072,53	219,33
Estevan Souza	1455	349 897,22	240,48
Julieta Gomes	99	26 053,51	263,17
Gustavo Barros	2497	664 172,30	265,99
Felipe Goncalves	6285	1 676 337,10	266,72
Leonardo Cardoso	5901	1 607 711,70	272,45
Mateus Costa	2767	785 240,57	283,79
Julio Lima	10022	3 301 482,32	329,42
Kaua Araujo	2429	821 424,61	338,17
Gustavo Gomes	6790	2 447 136,24	360,40
Isabella Sousa	1772	870 301,84	491,14
Carla Ferreira	9570	4 707 402,55	491,89
Total	52560	17 909 232,49	340,74