










test scenario	test case	pre-conditions	test steps	test data	expected result	actual result	date	pass/fail	attachment	comments				
Check Login Functionality	Check Manager Login with valid data		1. Go to the site <a href="http://demo.guru99.com">http://demo.guru99.com</a>	UserID = mngr443217	User should Login into an application	As Expected	26/09/22	pass						
			2. Enter UserID	Password = upYzaqA										
			3. Enter password											
			4. Click Login											
Check Login Functionality	Check Manager Login with invalid data (empty fields)		1. Go to the site <a href="http://demo.guru99.com">http://demo.guru99.com</a>	empty data	The error: "User-ID must not be blank" and "Password must not be blank" are displayed. The System displays an error: "User is not valid"	As Expected	26/09/22	pass						
			2. Leave required login and											
			3. Enter password											
			4. Click Login											
Check Login Functionality	Check Manager Login with invalid data (empty UserID and valid password)		1. Go to the site <a href="http://demo.guru99.com">http://demo.guru99.com</a>	Password = upYzaqA	The error: "User-ID must not be blank". The System displays an error: "User is not valid"	As Expected	26/09/22	pass						
			2. Leave UserID field empty											
			3. Enter password											
			4. Click Login											
Check Login Functionality	Check Manager Login with invalid data (valid UserID and empty password)		1. Go to the site <a href="http://demo.guru99.com">http://demo.guru99.com</a>	UserID = mngr443217	The error: "Password must not be blank" is displayed. The System displays an error: "User is not valid"	As Expected	26/09/22	pass						
			2. Enter UserID											
			3. Leave password field empty											
			4. Click Login											
Check Login Functionality	Check Manager Login with invalid data (invalid UserID and invalid password)		1. Go to the site <a href="http://demo.guru99.com">http://demo.guru99.com</a>	UserID = mngr453217	User shouldn't Login into an application. The System displays an error: "User is not valid"	As Expected	26/09/22	pass						
			2. Enter UserID	Password = downYzaqA										
			3. Enter password											
			4. Click Login											
Check Login Functionality	Check Manager Login with invalid data (valid UserID and invalid password)		1. Go to the site <a href="http://demo.guru99.com">http://demo.guru99.com</a>	UserID = mngr443217	User shouldn't Login into an application. The System displays an error: "User is not valid"	As Expected	26/09/22	pass						
			2. Enter UserID	Password = downYzaqA										
			3. Enter password											
			4. Click Login											
Check Login Functionality	Check Manager Login with invalid data (invalid UserID and valid password)		1. Go to the site <a href="http://demo.guru99.com">http://demo.guru99.com</a>	UserID = mngr453217	User shouldn't Login into an application. The System displays an error: "User is not valid"	As Expected	26/09/22	pass						
			2. Enter UserID	Password = upYzaqA										
			3. Enter password											
			4. Click Login											
Check Login Functionality	Check The Reset button in the Manager Login Page		1. Go to the site <a href="http://demo.guru99.com">http://demo.guru99.com</a>	any data	The data should be cleared from the fields	As Expected	26/09/22	pass						
			2. Enter UserID											
			3. Enter password											
			4. Click Reset											
Check Add New Customer Functionality for Manager	Check Add New Customer with valid data	The manager is Login (BP01)	1. Enter Customer Name	Customer Name = NataliKazichuk	The New Customer should be created	The error: "Please fill all	26/09/22	fail	bug	The space not accepted to Customer Name field				
		The "Add New Customer" form is opened	2. Enter Date of Birth	Date of Birth = 24.02.1990	The New Customer created	As expected	30/09/22	pass				CustomerID 888; 88825		
			3. Enter Address	Address = KnOlgi 70										
			4. Enter City	City = Rivne										
Check Add New Customer Functionality for Manager	Check Add New Customer with invalid data (all empty fields)		The "Add New Customer" form is opened	5. Enter State	State = Ukraine									
		6. Enter PIN		Pin = 123456										
		7. Enter Telephone Number		Telephone N = 380975060112										
		8. Enter Email		Email = cisera4426@orlydns.com										
Check Add New Customer Functionality for Manager	Check Add New Customer with invalid data (all empty fields)	The "Add New Customer" form is opened	9. Click Submit											
			1. Leave all the fields empty	empty data	The New Customer shouldn't be created. The "Please fill all fields" error is displayed.	As Expected	26/09/22	pass	bug	The " " symbol not shown in the Telephone Number field				
			2. Click Submit											
			3. Enter Address	Address = KnOlgi 70										
4. Enter City	City = Rivne													
Check Add New Customer Functionality for Manager	Check Add New Customer with invalid data ("Customers Name", "City", "State" fields type only numbers)	The "Add New Customer" form is opened	5. Enter State	State = 123456	The New Customer shouldn't be created. The "Numbers are not allowed" error is displayed on the "Customers Name", "City", "State" fields.	As Expected	26/09/22	pass	bug	demo.guru99.com	Please fill all fields			
			6. Enter PIN	Pin = 123456										
			7. Enter Telephone Number	Telephone N = 380975060112										
			8. Enter Email	Email = cisera4426@orlydns.com										
Check Add New Customer Functionality for Manager	Check Add New Customer with invalid data ("Customers Name", "City", "State" fields type only numbers)	The "Add New Customer" form is opened	9. Click Submit											
			1. Enter Customer Name	Customer Name = 123456789										
			2. Enter Date of Birth	Date of Birth = 24.02.1990										
			3. Enter Address	Address = KnOlgi 70										
Check Add New Customer Functionality for Manager	Check Add New Customer with invalid data ("Customers Name", "City", "State" fields type only numbers)	The "Add New Customer" form is opened	4. Enter City	City = 123456										
			5. Enter State	State = 123456										
			6. Enter PIN	Pin = 123456										
			7. Enter Telephone Number	Telephone N = 380975060112										
Check Add New Customer Functionality for Manager	Check Add New Customer with invalid data ("Customers Name", "City", "State" fields type only numbers)	The "Add New Customer" form is opened	8. Enter Email	Email = cisera4426@orlydns.com										
			9. Click Submit											
			1. Enter Customer Name	Customer Name = 123456789										
			2. Enter Date of Birth	Date of Birth = 24.02.1990										
Check Add New Customer Functionality for Manager	Check Add New Customer with invalid data ("Customers Name", "City", "State" fields type only numbers)	The "Add New Customer" form is opened	3. Enter Address	Address = KnOlgi 70										
			4. Enter City	City = 123456										
			5. Enter State	State = 123456										
			6. Enter PIN	Pin = 123456										
Check Add New Customer Functionality for Manager	Check Add New Customer with invalid data ("Customers Name", "City", "State" fields type only numbers)	The "Add New Customer" form is opened	7. Enter Telephone Number	Telephone N = 380975060112										
			8. Enter Email	Email = cisera4426@orlydns.com										
			9. Click Submit											
			1. Enter Customer Name	Customer Name = 123456789										
Check Add New Customer Functionality for Manager	Check Add New Customer with invalid data ("Customers Name", "City", "State" fields type only numbers)	The "Add New Customer" form is opened	2. Enter Date of Birth	Date of Birth = 24.02.1990										
			3. Enter Address	Address = KnOlgi 70										
			4. Enter City	City = 123456										
			5. Enter State	State = 123456										
Check Add New Customer Functionality for Manager	Check Add New Customer with invalid data ("Customers Name", "City", "State" fields type only numbers)	The "Add New Customer" form is opened	6. Enter PIN	Pin = 123456										
			7. Enter Telephone Number	Telephone N = 380975060112										
			8. Enter Email	Email = cisera4426@orlydns.com										
			9. Click Submit											
Check Add New Customer Functionality for Manager	Check Add New Customer with invalid data ("Customers Name", "City", "State" fields type only numbers)	The "Add New Customer" form is opened	1. Enter Customer Name	Customer Name = 123456789										
			2. Enter Date of Birth	Date of Birth = 24.02.1990										
			3. Enter Address	Address = KnOlgi 70										
			4. Enter City	City = 123456										
Check Add New Customer Functionality for Manager	Check Add New Customer with invalid data ("Customers Name", "City", "State" fields type only numbers)	The "Add New Customer" form is opened	5. Enter State	State = 123456										
			6. Enter PIN	Pin = 123456										
			7. Enter Telephone Number	Telephone N = 380975060112										
			8. Enter Email	Email = cisera4426@orlydns.com										
Check Add New Customer Functionality for Manager	Check Add New Customer with invalid data ("Customers Name", "City", "State" fields type only numbers)	The "Add New Customer" form is opened	9. Click Submit											
			1. Enter Customer Name	Customer Name = 123456789										
			2. Enter Date of Birth	Date of Birth = 24.02.1990										
			3. Enter Address	Address = KnOlgi 70										
Check Add New Customer Functionality for Manager	Check Add New Customer with invalid data ("Customers Name", "City", "State" fields type only numbers)	The "Add New Customer" form is opened	4. Enter City	City = 123456										
			5. Enter State	State = 123456										
			6. Enter PIN	Pin = 123456										
			7. Enter Telephone Number	Telephone N = 380975060112										
Check Add New Customer Functionality for Manager	Check Add New Customer with invalid data ("Customers Name", "City", "State" fields type only numbers)	The "Add New Customer" form is opened	8. Enter Email	Email = cisera4426@orlydns.com										
			9. Click Submit											
			1. Enter Customer Name	Customer Name = 123456789										
			2. Enter Date of Birth	Date of Birth = 24.02.1990										
Check Add New Customer Functionality for Manager	Check Add New Customer with invalid data ("Customers Name", "City", "State" fields type only numbers)	The "Add New Customer" form is opened	3. Enter Address	Address = KnOlgi 70										
			4. Enter City	City = 123456										
			5. Enter State	State = 123456										
			6. Enter PIN	Pin = 123456										
Check Add New Customer Functionality for Manager	Check Add New Customer with invalid data ("Customers Name", "City", "State" fields type only numbers)	The "Add New Customer" form is opened	7. Enter Telephone Number	Telephone N = 380975060112										
			8. Enter Email	Email = cisera4426@orlydns.com										
			9. Click Submit											
			1. Enter Customer Name	Customer Name = 123456789										
Check Add New Customer Functionality for Manager	Check Add New Customer with invalid data ("Customers Name", "City", "State" fields type only numbers)	The "Add New Customer" form is opened	2. Enter Date of Birth	Date of Birth = 24.02.1990										
			3. Enter Address	Address = KnOlgi 70										
			4. Enter City	City = 123456										
			5. Enter State	State = 123456										
Check Add New Customer Functionality for Manager	Check Add New Customer with invalid data ("Customers Name", "City", "State" fields type only numbers)	The "Add New Customer" form is opened	6. Enter PIN	Pin = 123456										
			7. Enter Telephone Number	Telephone N = 380975060112										
			8. Enter Email	Email = cisera4426@orlydns.com										
			9. Click Submit											
Check Add New Customer Functionality for Manager	Check Add New Customer with invalid data ("Customers Name", "City", "State" fields type only numbers)	The "Add New Customer" form is opened	1. Enter Customer Name	Customer Name = 123456789										
			2. Enter Date of Birth	Date of Birth = 24.02.1990										
			3. Enter Address	Address = KnOlgi 70										
			4. Enter City	City = 123456										
Check Add New Customer Functionality for Manager	Check Add New Customer with invalid data ("Customers Name", "City", "State" fields type only numbers)	The "Add New Customer" form is opened	5. Enter State	State = 123456										
			6. Enter PIN	Pin = 123456										
			7. Enter Telephone Number	Telephone N = 380975060112										
			8. Enter Email	Email = cisera4426@orlydns.com										
Check Add New Customer Functionality for Manager	Check Add New Customer with invalid data ("Customers Name", "City", "State" fields type only numbers)	The "Add New Customer" form is opened	9. Click Submit											
			1. Enter Customer Name	Customer Name = 123456789										
			2. Enter Date of Birth	Date of Birth = 24.02.1990										
			3. Enter Address	Address = KnOlgi 70										
Check Add New Customer Functionality for Manager	Check Add New Customer with invalid data ("Customers Name", "City", "State" fields type only numbers)	The "Add New Customer" form is opened	4. Enter City	City = 123456										
			5. Enter State	State = 123456										
			6. Enter PIN	Pin = 123456										
			7. Enter Telephone Number	Telephone N = 380975060112										
Check Add New Customer Functionality for Manager	Check Add New Customer with invalid data ("Customers Name", "City", "State" fields type only numbers)	The "Add New Customer" form is opened	8. Enter Email	Email = cisera4426@orlydns.com										
			9. Click Submit											
			1. Enter Customer Name	Customer Name = 123456789										
			2. Enter Date of Birth	Date of Birth = 24.02.1990										
Check Add New Customer Functionality for Manager	Check Add New Customer with invalid data ("Customers Name", "City", "State" fields type only numbers)	The "Add New Customer" form is opened	3. Enter Address	Address = KnOlgi 70										
			4. Enter City	City = 123456										
			5. Enter State	State = 123456										
			6. Enter PIN	Pin = 123456										
Check Add New Customer Functionality for Manager	Check Add New Customer with invalid data ("Customers Name", "City", "State" fields type only numbers)	The "Add New Customer" form is opened	7. Enter Telephone Number	Telephone N = 380975060112										
			8. Enter Email	Email = cisera4426@orlydns.com										
			9. Click Submit											
			1. Enter Customer Name	Customer Name = 123456789										
Check Add New Customer Functionality for Manager	Check Add New Customer with invalid data ("Customers Name", "City", "State" fields type only numbers)	The "Add New Customer" form is opened	2. Enter Date of Birth	Date of Birth = 24.02.1990										
			3. Enter Address	Address = KnOlgi 70										
			4. Enter City	City = 123456										
			5. Enter State	State = 123456										
Check Add New Customer Functionality for Manager	Check Add New Customer with invalid data ("Customers Name", "City", "State" fields type only numbers)	The "Add New Customer" form is opened	6. Enter PIN	Pin = 123456										
			7. Enter Telephone Number	Telephone N = 380975060112										
			8. Enter Email	Email = cisera4426@orlydns.com										
			9. Click Submit											
Check Add New Customer Functionality for Manager	Check Add New Customer with invalid data ("Customers Name", "City", "State" fields type only numbers)	The "Add New Customer" form is opened	1. Enter Customer Name	Customer Name = 123456789										
			2. Enter Date of Birth	Date of Birth = 24.02.1990										
			3. Enter Address	Address = KnOlgi 70										
			4. Enter City	City = 123456										
Check Add New Customer Functionality for Manager	Check Add New Customer with invalid data ("Customers Name", "City", "State" fields type only numbers)	The "Add New Customer" form is opened	5. Enter State	State = 123456										
			6. Enter PIN	Pin = 123456										
			7. Enter Telephone Number	Telephone N = 380975060112										
			8. Enter Email	Email = cisera4426@orlydns.com										
Check Add New Customer Functionality for Manager	Check Add New Customer with invalid data ("Customers Name", "City", "State" fields type only numbers)	The "Add New Customer" form is opened	9. Click Submit											
			1. Enter Customer Name	Customer Name = 123456789										
			2. Enter Date of Birth	Date of Birth = 24.02.1990										
			3. Enter Address	Address = KnOlgi 70										
Check Add New Customer Functionality for Manager	Check Add New Customer with invalid data ("Customers Name", "City", "State" fields type only numbers)	The "Add New Customer" form is opened	4. Enter City	City = 123456										
			5. Enter State	State = 123456										
			6. Enter PIN	Pin = 123456										
			7. Enter Telephone Number	Telephone N = 380975060112										
Check Add New Customer Functionality for Manager	Check Add New Customer with invalid data ("Customers Name", "City", "State" fields type only numbers)	The "Add New Customer" form is opened	8. Enter Email	Email = cisera4426@orlydns.com										
			9. Click Submit											
			1. Enter Customer Name	Customer Name = 123456789										
			2. Enter Date of Birth	Date of Birth = 24.02.1990										



