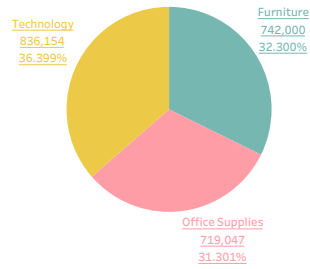


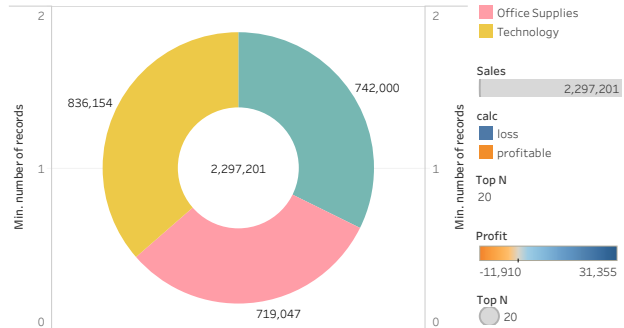
Superstore Dashboard

Highest Sale Percentage of Sales per Category

City
Jacksonville 22,638



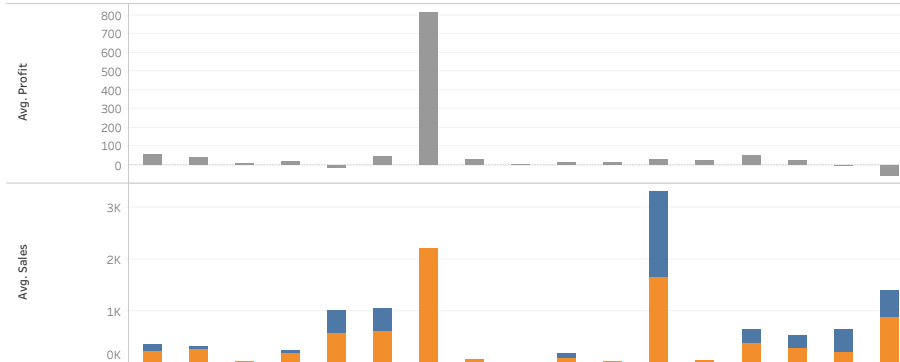
Sales



Highest Profit

City
Lafayette 8,400

Sales vs Profit



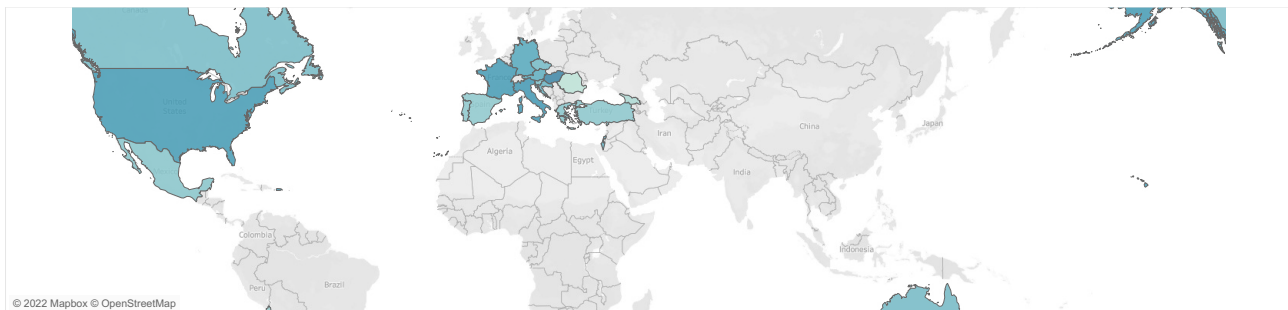
LEGEND

calc
loss
profitable

Subcategories vs Ship mode

Sub-Catego...	First Class	Same Day	Second Class	Standard Class
Accessories	5,907	3,867	8,734	23,429
Appliances	3,544	1,092	4,907	8,596
Art	750	403	1,299	4,075
Binders	4,128	1,140	5,461	19,492
Bookcases	-306	393	-1,028	-2,531
Chairs	2,645	1,136	6,766	16,043
Copiers	14,798	2,581	6,884	31,355
Envelopes	1,002	349	1,280	4,333
Fasteners	127	46	158	618
Furnishings	2,093	399	1,809	8,759
Labels	805	246	1,467	3,029
Machines	-1,603	439	2,157	2,392
Paper	4,919	2,088	7,567	19,479
Phones	8,400	1,784	8,378	25,953
Storage	3,012	980	5,434	11,852
Supplies	113	79	-506	-876
Tables	-1,365	-1,129	-3,321	-11,910

Price per Country



Data for US

