

Half-Year Sales Performance Report 2022

PT. Kimia Farma, Tbk.

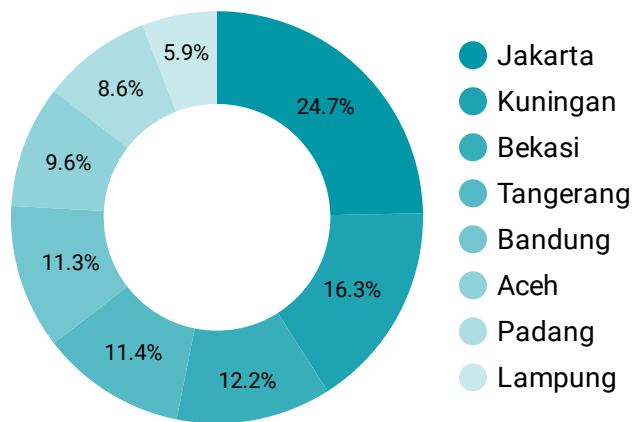


Total Revenue
49.2M

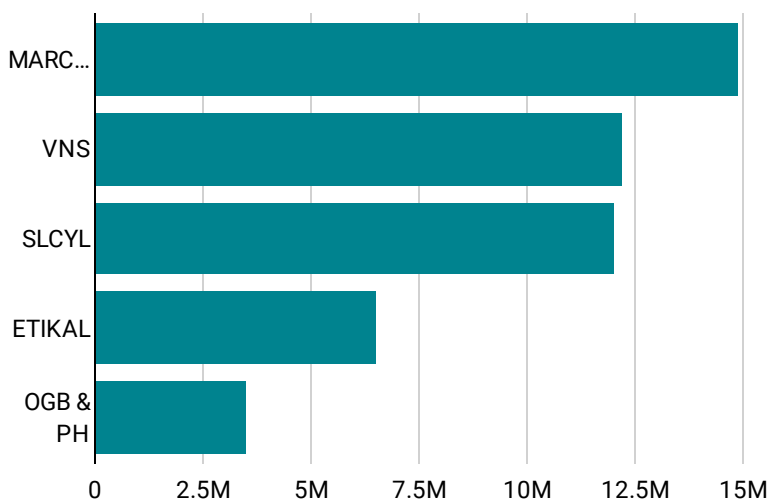
Sold Product
9.2K

Transactions
350

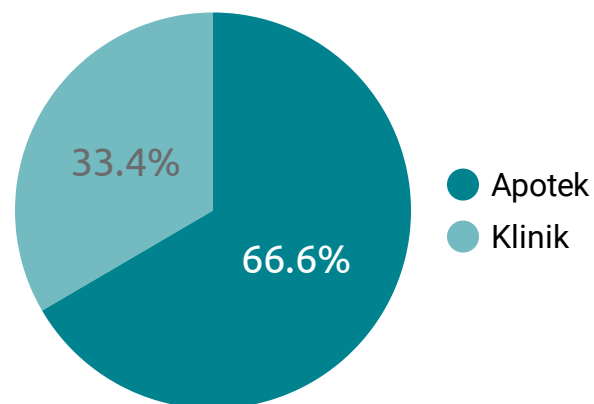
Revenue by Region



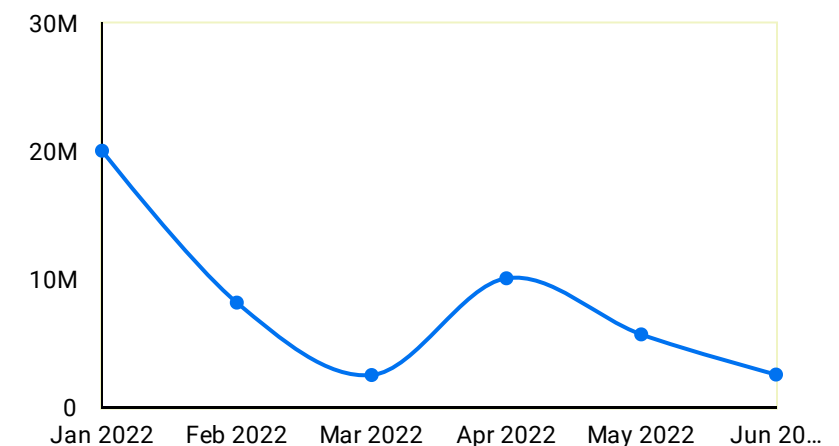
Revenue by Brand



Distribution of Branch Type



Revenue Trend by Month



| Product | Revenue | Sold Unit |
|---|---------|-----------|
| TRAMADOL KAPSUL 50 MG | 8.3M | 46 |
| TETRACYCLINE KAPSUL 250 MG | 2.6M | 24 |
| PARACETAMOL | 5.7M | 24 |
| KLORPROMAZINA TABLET SALUT SELAPUT 100 MG | 4.7M | 35 |
| KETOCONAZOLE TABLET 200 MG | 2.4M | 35 |
| ERGOTAMINE COFFEINE | 3.1M | 24 |
| AMPICILLIN | 13M | 46 |

1 - 10 / 10

| Branch | Revenue | Transactions |
|-------------------|---------|--------------|
| KLINIK GM | 12.2M | 47 |
| APOTEK MAJA | 8M | 47 |
| APOTEK SINAR JAYA | 6M | 46 |
| KLINIK SAHABAT | 5.6M | 47 |
| APOTEK MERDEKA | 5.6M | 47 |
| APOTEK TAPAK | 4.7M | 47 |

1 - 8 / 8