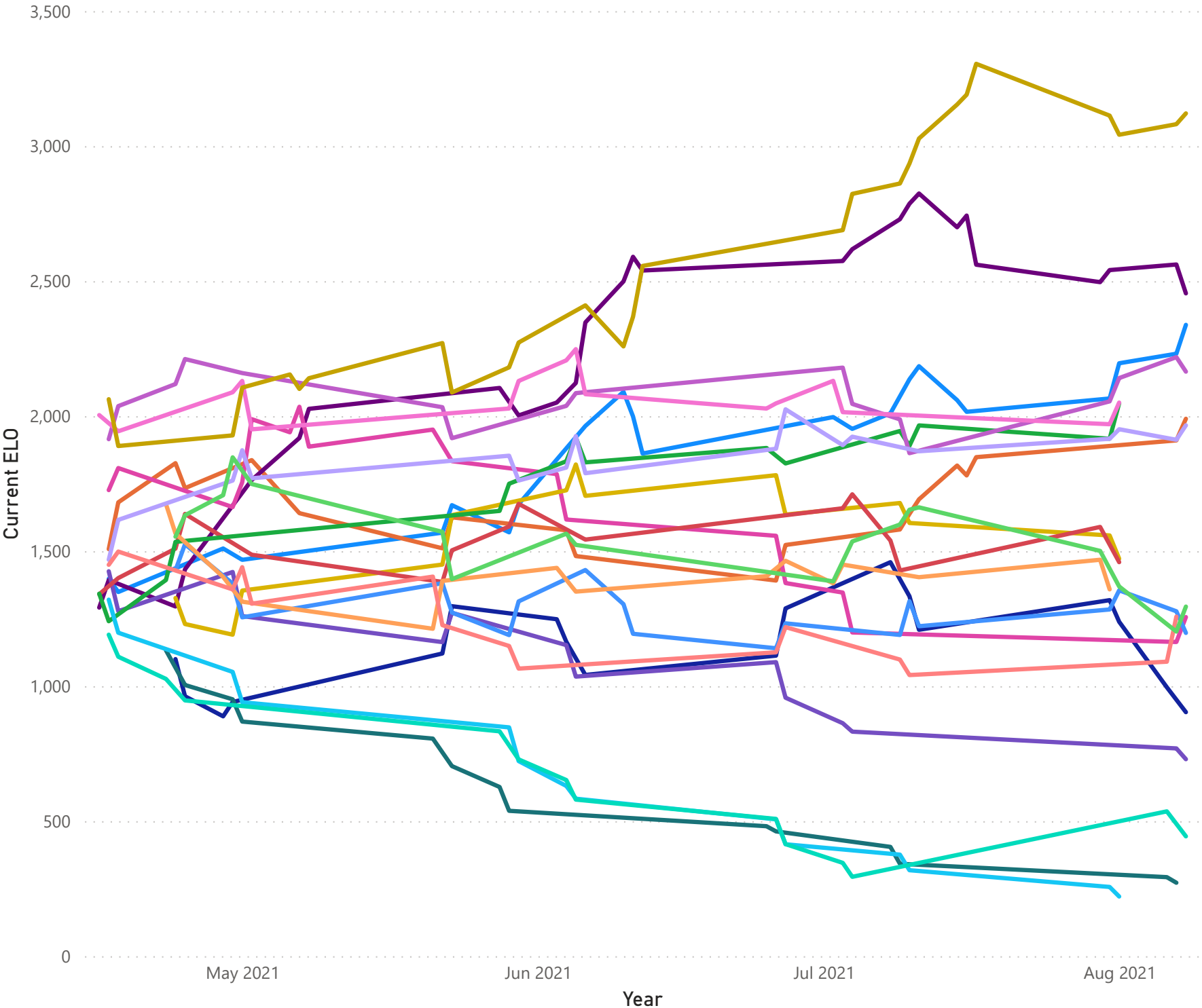


- TEAM**
- Atlanta Reign
 - Boston Uprising
 - Chengdu Hunters
 - Dallas Fuel
 - Florida Mayhem
 - Guangzhou Charge
 - Hangzhou Spark
 - Houston Outlaws
 - London Spitfire
 - Los Angeles Gladiators
 - Los Angeles Valiant
 - New York Excelsior
 - Paris Eternal
 - Philadelphia Fusion
 - San Francisco Shock
 - Seoul Dynasty
 - Shanghai Dragons
 - Toronto Defiant
 - Vancouver Titans
 - Washington Justice



TEAM	Current ELO
Shanghai Dragons	3,121.31
Dallas Fuel	2,454.78
Atlanta Reign	2,338.13
Philadelphia Fusion	2,164.85
San Francisco Shock	2,050.34
Los Angeles Gladiators	2,048.14
Chengdu Hunters	1,990.40
Seoul Dynasty	1,966.23
Hangzhou Spark	1,471.99
Houston Outlaws	1,459.29
Paris Eternal	1,358.54
Washington Justice	1,294.78
Toronto Defiant	1,257.67
Florida Mayhem	1,255.92
New York Excelsior	1,197.23
Boston Uprising	903.77
Guangzhou Charge	729.59
Vancouver Titans	443.89
London Spitfire	272.11
Los Angeles Valiant	221.04



Best Wins

STAGE	ELO DIFF	TEAM	WINNING SCORE	LOSING SCORE	LOSING TEAM
WEEK 8	166.74	Atlanta Reign	3	0	San Francisco Shock
WEEK 3	161.17	Atlanta Reign	3	0	Paris Eternal
WEEK 12	135.01	Atlanta Reign	3	0	Washington Justice
WEEK 16	130.48	Atlanta Reign	3	0	Houston Outlaws
WEEK 9	126.42	Atlanta Reign	3	0	New York Excelsior
WEEK 13	126.17	Atlanta Reign	3	0	Boston Uprising
WEEK 8	123.10	Atlanta Reign	3	0	Boston Uprising
WEEK 17	106.89	Atlanta Reign	3	1	Dallas Fuel
WEEK 7	103.99	Atlanta Reign	3	0	Vancouver Titans
WEEK 6	101.82	Atlanta Reign	3	0	London Spitfire
WEEK 6	100.64	Atlanta Reign	3	1	Houston Outlaws
WEEK 13	57.42	Atlanta Reign	3	0	London Spitfire
WEEK 16	49.37	Atlanta Reign	3	2	Los Angeles Gladiators
WEEK 13	48.53	Atlanta Reign	3	2	Los Angeles Gladiators

Worst Losses

STAGE	ELO DIFF	Team	LOSING SCORE	WINNING SCORE	WINNING TEAM
WEEK 9	-137.32	Atlanta Reign	0	3	Shanghai Dragons
WEEK 14	-125.74	Atlanta Reign	0	3	Shanghai Dragons
WEEK 7	-100.64	Atlanta Reign	1	3	Los Angeles Gladiators
WEEK 1	-95.61	Atlanta Reign	1	3	Florida Mayhem
WEEK 9	-91.09	Atlanta Reign	1	3	Dallas Fuel
WEEK 1	-49.09	Atlanta Reign	2	3	Toronto Defiant
WEEK 12	-43.68	Atlanta Reign	2	3	Dallas Fuel
WEEK 14	-43.27	Atlanta Reign	2	3	Dallas Fuel
WEEK 3	-41.96	Atlanta Reign	2	3	San Francisco Shock

SEASON, STAGE

2021

Team

BOSTON UPRISING

Current ELO

903.77

ELO Over Time



TEAM ● Boston Uprising

Best Wins

STAGE	ELO DIFF	TEAM	WINNING SCORE	LOSING SCORE	LOSING TEAM
WEEK 6	179.67	Boston Uprising	3	0	Toronto Defiant
WEEK 6	175.09	Boston Uprising	3	0	Washington Justice
WEEK 11	174.93	Boston Uprising	3	0	Florida Mayhem
WEEK 13	171.14	Boston Uprising	3	0	Houston Outlaws
WEEK 16	109.68	Boston Uprising	3	1	Paris Eternal
WEEK 11	71.53	Boston Uprising	3	1	Vancouver Titans
WEEK 3	53.06	Boston Uprising	3	2	London Spitfire

Worst Losses

STAGE	ELO DIFF	Team	LOSING SCORE	WINNING SCORE	WINNING TEAM
WEEK 17	-242.44	Boston Uprising	0	3	Vancouver Titans
WEEK 2	-141.37	Boston Uprising	0	3	Los Angeles Gladiators
WEEK 2	-137.80	Boston Uprising	0	3	Dallas Fuel
WEEK 13	-126.17	Boston Uprising	0	3	Atlanta Reign
WEEK 13	-124.07	Boston Uprising	0	3	Los Angeles Gladiators
WEEK 8	-123.10	Boston Uprising	0	3	Atlanta Reign
WEEK 17	-92.24	Boston Uprising	1	3	Florida Mayhem
WEEK 8	-83.26	Boston Uprising	1	3	Los Angeles Gladiators
WEEK 16	-80.19	Boston Uprising	1	3	San Francisco Shock
WEEK 3	-74.16	Boston Uprising	1	3	Washington Justice
WEEK 8	-48.26	Boston Uprising	2	3	Paris Eternal

SEASON, STAGE

2021

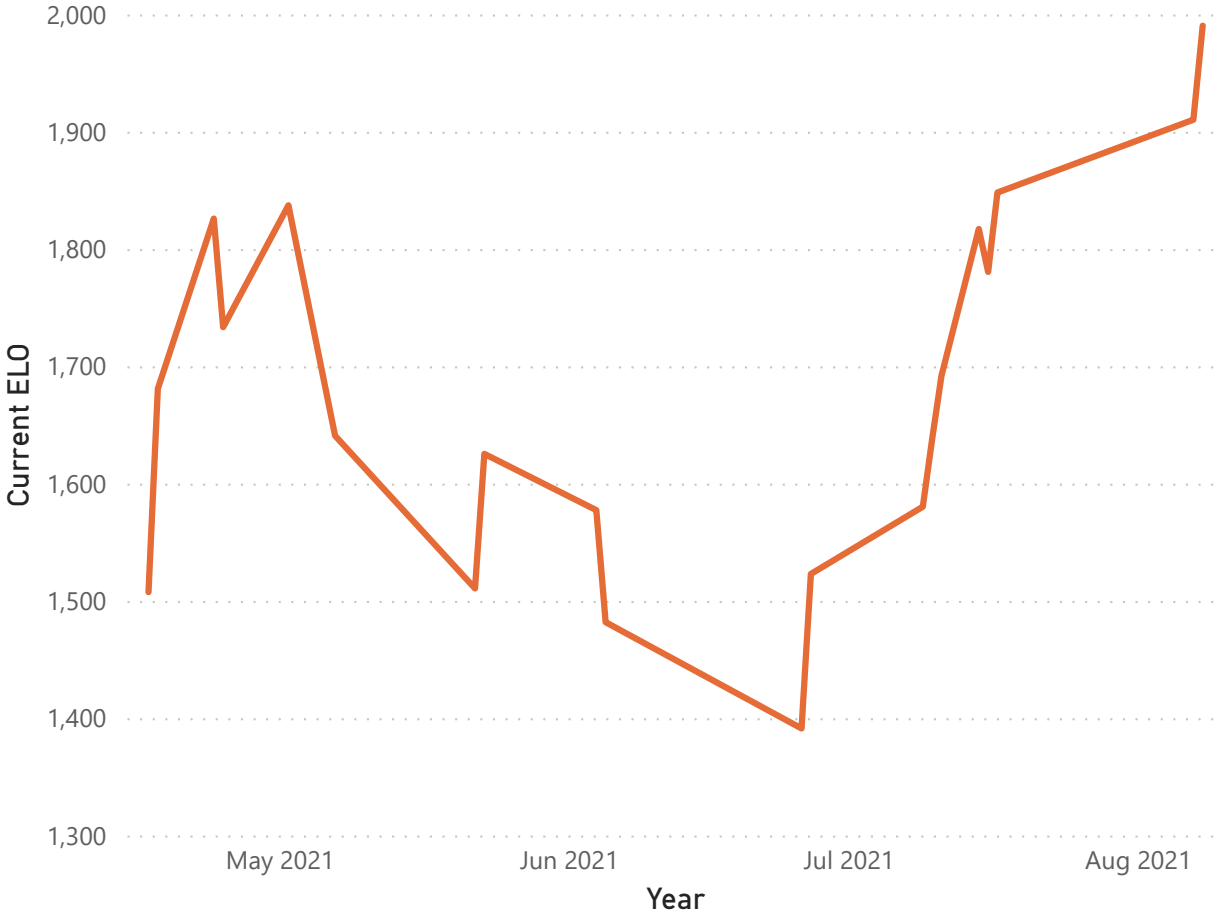
Team

CHENGDU HUNTERS

Current ELO

1,990.40

ELO Over Time



TEAM ● Chengdu Hunters

Best Wins

STAGE	ELO DIFF	TEAM	WINNING SCORE	LOSING SCORE	LOSING TEAM
WEEK 14	181.91	Chengdu Hunters	3	0	Dallas Fuel
WEEK 1	173.33	Chengdu Hunters	3	0	Shanghai Dragons
WEEK 2	145.11	Chengdu Hunters	3	0	New York Excelsior
WEEK 11	131.72	Chengdu Hunters	3	0	Guangzhou Charge
WEEK 14	125.08	Chengdu Hunters	3	1	Dallas Fuel
WEEK 6	114.75	Chengdu Hunters	3	1	Philadelphia Fusion
WEEK 3	103.89	Chengdu Hunters	3	1	Seoul Dynasty
WEEK 1	100.49	Chengdu Hunters	3	1	Los Angeles Valiant
WEEK 17	80.15	Chengdu Hunters	3	1	New York Excelsior
WEEK 17	62.07	Chengdu Hunters	3	1	Guangzhou Charge
WEEK 13	57.68	Chengdu Hunters	3	0	Los Angeles Valiant
WEEK 13	57.32	Chengdu Hunters	3	2	Philadelphia Fusion
WEEK 13	54.02	Chengdu Hunters	3	2	Seoul Dynasty

Worst Losses

STAGE	ELO DIFF	Team	LOSING SCORE	WINNING SCORE	WINNING TEAM
WEEK 6	-130.18	Chengdu Hunters	0	3	Shanghai Dragons
WEEK 14	-114.25	Chengdu Hunters	1	4	Shanghai Dragons
WEEK 4	-102.05	Chengdu Hunters	1	3	Dallas Fuel
WEEK 8	-95.51	Chengdu Hunters	1	3	Hangzhou Spark
WEEK 4	-94.42	Chengdu Hunters	1	3	Florida Mayhem
WEEK 2	-92.57	Chengdu Hunters	1	3	Philadelphia Fusion
WEEK 11	-90.62	Chengdu Hunters	1	3	Seoul Dynasty
WEEK 8	-47.99	Chengdu Hunters	2	3	Seoul Dynasty
WEEK 14	-36.55	Chengdu Hunters	2	3	Shanghai Dragons

SEASON, STAGE

2021

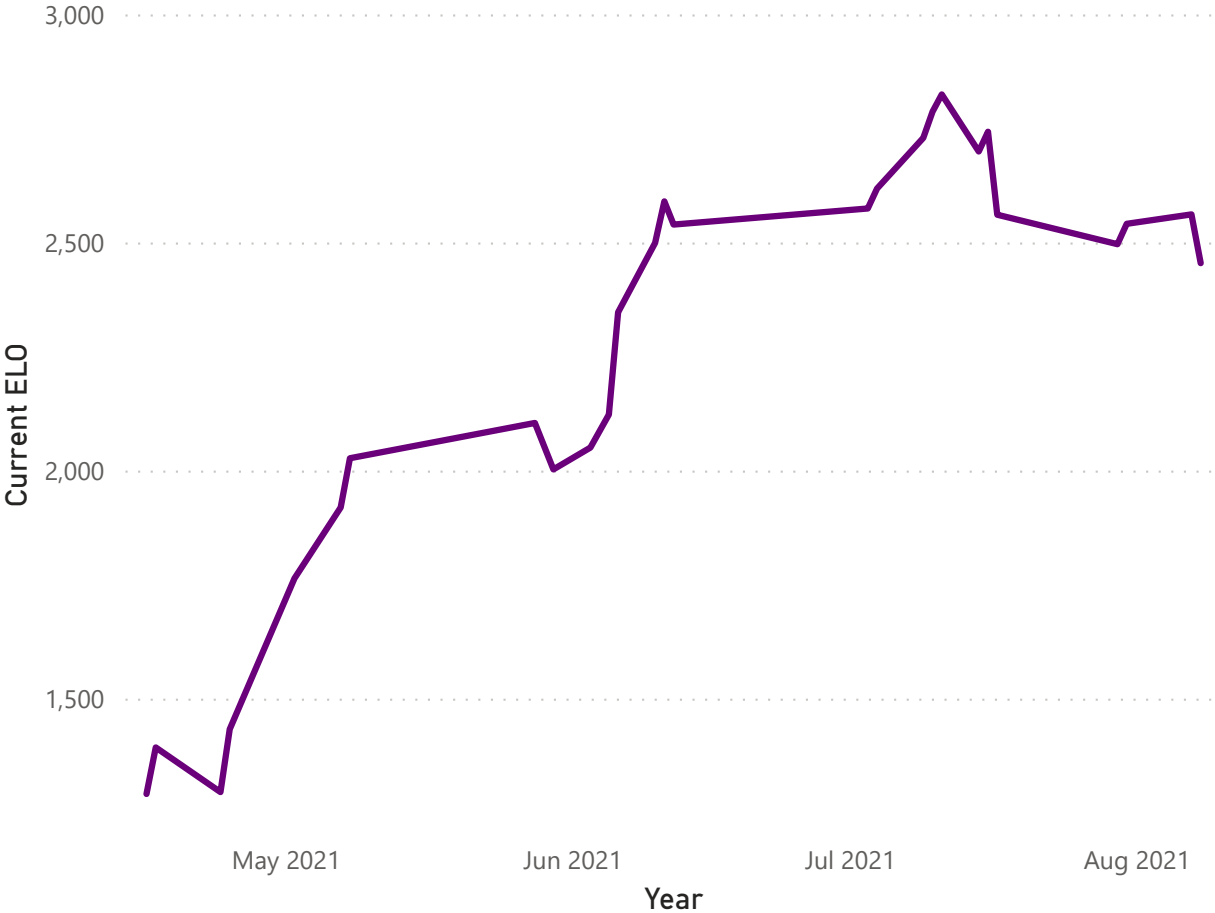
Team

DALLAS FUEL

Current ELO

2,454.78

ELO Over Time



TEAM ● Dallas Fuel

Best Wins

STAGE	ELO DIFF	TEAM	WINNING SCORE	LOSING SCORE	LOSING TEAM
WEEK 3	179.36	Dallas Fuel	3	0	San Francisco Shock
WEEK 9	151.99	Dallas Fuel	3	0	Shanghai Dragons
WEEK 3	151.18	Dallas Fuel	3	0	Houston Outlaws
WEEK 2	137.80	Dallas Fuel	3	0	Boston Uprising
WEEK 8	132.32	Dallas Fuel	3	0	Houston Outlaws
WEEK 13	111.08	Dallas Fuel	3	0	Houston Outlaws
WEEK 4	107.90	Dallas Fuel	4	2	Shanghai Dragons
WEEK 4	102.05	Dallas Fuel	3	1	Chengdu Hunters
WEEK 1	101.95	Dallas Fuel	3	1	Los Angeles Gladiators
WEEK 8	92.00	Dallas Fuel	3	1	Los Angeles Gladiators
WEEK 9	91.09	Dallas Fuel	3	1	Atlanta Reign
WEEK 7	77.34	Dallas Fuel	3	0	London Spitfire
WEEK 8	72.41	Dallas Fuel	3	0	Vancouver Titans
WEEK 13	57.40	Dallas Fuel	3	1	Toronto Defiant

Worst Losses

STAGE	ELO DIFF	Team	LOSING SCORE	WINNING SCORE	WINNING TEAM
WEEK 14	-181.91	Dallas Fuel	0	3	Chengdu Hunters
WEEK 14	-125.08	Dallas Fuel	1	3	Chengdu Hunters
WEEK 17	-106.89	Dallas Fuel	1	3	Atlanta Reign
WEEK 7	-101.84	Dallas Fuel	1	3	San Francisco Shock
WEEK 2	-97.80	Dallas Fuel	1	3	Washington Justice
WEEK 16	-64.60	Dallas Fuel	2	3	Paris Eternal
WEEK 1	-51.00	Dallas Fuel	2	3	Houston Outlaws
WEEK 9	-50.83	Dallas Fuel	3	4	Shanghai Dragons

Current ELO

SEASON, STAGE

2021

Team

FLORIDA MAYHEM

Current ELO

(Blank)

ELO Over Time

Best Wins

STAGE	ELO DIFF	TEAM	WINNING SCORE	LOSING SCORE	LOSING TEAM
-------	----------	------	---------------	--------------	-------------

Worst Losses

STAGE	ELO DIFF	Team	LOSING SCORE	WINNING SCORE	WINNING TEAM
-------	----------	------	--------------	---------------	--------------

SEASON, STAGE

2021

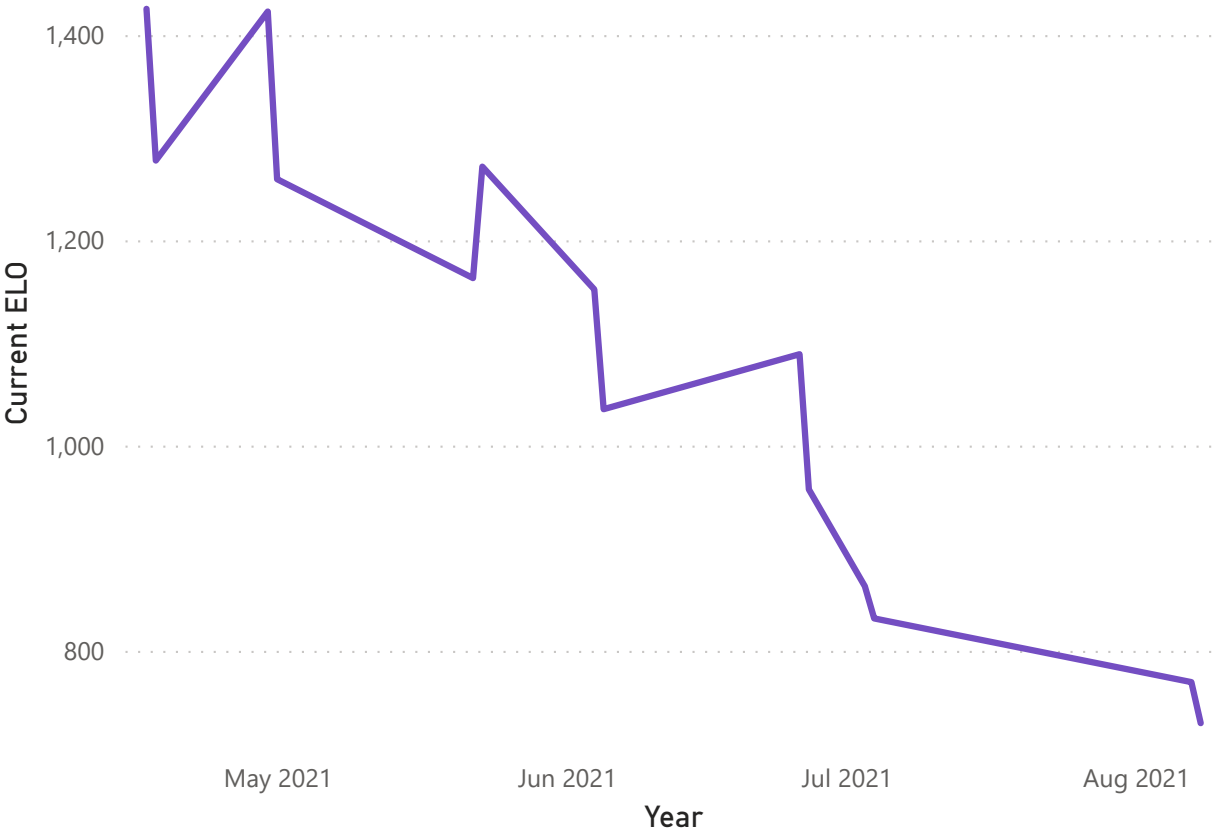
Team

GUANGZHOU CHARGE

Current ELO

729.59

ELO Over Time



TEAM ● Guangzhou Charge

Best Wins

STAGE	ELO DIFF	TEAM	WINNING SCORE	LOSING SCORE	LOSING TEAM
WEEK 3	145.17	Guangzhou Charge	3	0	Los Angeles Valiant
WEEK 6	108.58	Guangzhou Charge	3	1	New York Excelsior
WEEK 11	53.55	Guangzhou Charge	3	2	New York Excelsior

Worst Losses

STAGE	ELO DIFF	Team	LOSING SCORE	WINNING SCORE	WINNING TEAM
WEEK 3	-163.32	Guangzhou Charge	0	3	Hangzhou Spark
WEEK 1	-147.80	Guangzhou Charge	0	3	Seoul Dynasty
WEEK 1	-134.14	Guangzhou Charge	0	3	Shanghai Dragons
WEEK 11	-131.72	Guangzhou Charge	0	3	Chengdu Hunters
WEEK 8	-119.60	Guangzhou Charge	0	3	Philadelphia Fusion
WEEK 8	-116.70	Guangzhou Charge	0	3	Seoul Dynasty
WEEK 6	-96.38	Guangzhou Charge	1	3	Hangzhou Spark
WEEK 12	-94.39	Guangzhou Charge	0	3	Philadelphia Fusion
WEEK 17	-62.07	Guangzhou Charge	1	3	Chengdu Hunters
WEEK 17	-39.97	Guangzhou Charge	1	3	Shanghai Dragons
WEEK 12	-31.32	Guangzhou Charge	2	3	Seoul Dynasty

SEASON, STAGE

2021

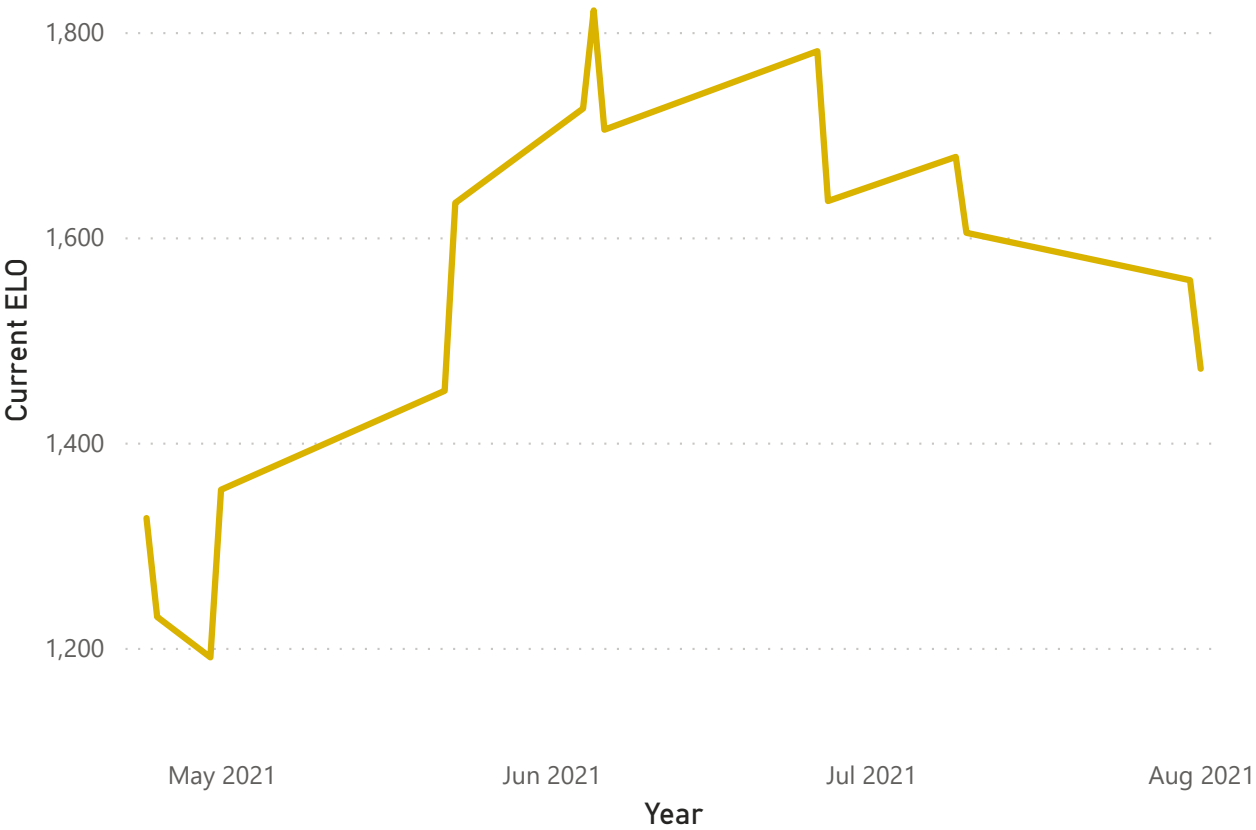
Team

HANGZHOU SPARK

Current ELO

1,471.99

ELO Over Time



TEAM ● Hangzhou Spark

Best Wins

STAGE	ELO DIFF	TEAM	WINNING SCORE	LOSING SCORE	LOSING TEAM
WEEK 6	183.06	Hangzhou Spark	3	0	Shanghai Dragons
WEEK 3	163.32	Hangzhou Spark	3	0	Guangzhou Charge
WEEK 6	96.38	Hangzhou Spark	3	1	Guangzhou Charge
WEEK 8	95.51	Hangzhou Spark	3	1	Chengdu Hunters
WEEK 8	92.01	Hangzhou Spark	3	0	Los Angeles Valiant
WEEK 11	76.48	Hangzhou Spark	3	0	Los Angeles Valiant
WEEK 13	42.98	Hangzhou Spark	3	2	New York Excelsior

Worst Losses

STAGE	ELO DIFF	Team	LOSING SCORE	WINNING SCORE	WINNING TEAM
WEEK 11	-145.99	Hangzhou Spark	0	3	Seoul Dynasty
WEEK 8	-116.17	Hangzhou Spark	1	3	New York Excelsior
WEEK 2	-96.26	Hangzhou Spark	1	3	New York Excelsior
WEEK 16	-86.26	Hangzhou Spark	1	3	Philadelphia Fusion
WEEK 2	-81.74	Hangzhou Spark	1	3	Philadelphia Fusion
WEEK 13	-73.94	Hangzhou Spark	1	3	Shanghai Dragons
WEEK 16	-46.18	Hangzhou Spark	2	3	Seoul Dynasty
WEEK 3	-39.43	Hangzhou Spark	2	3	Shanghai Dragons

SEASON, STAGE

2021

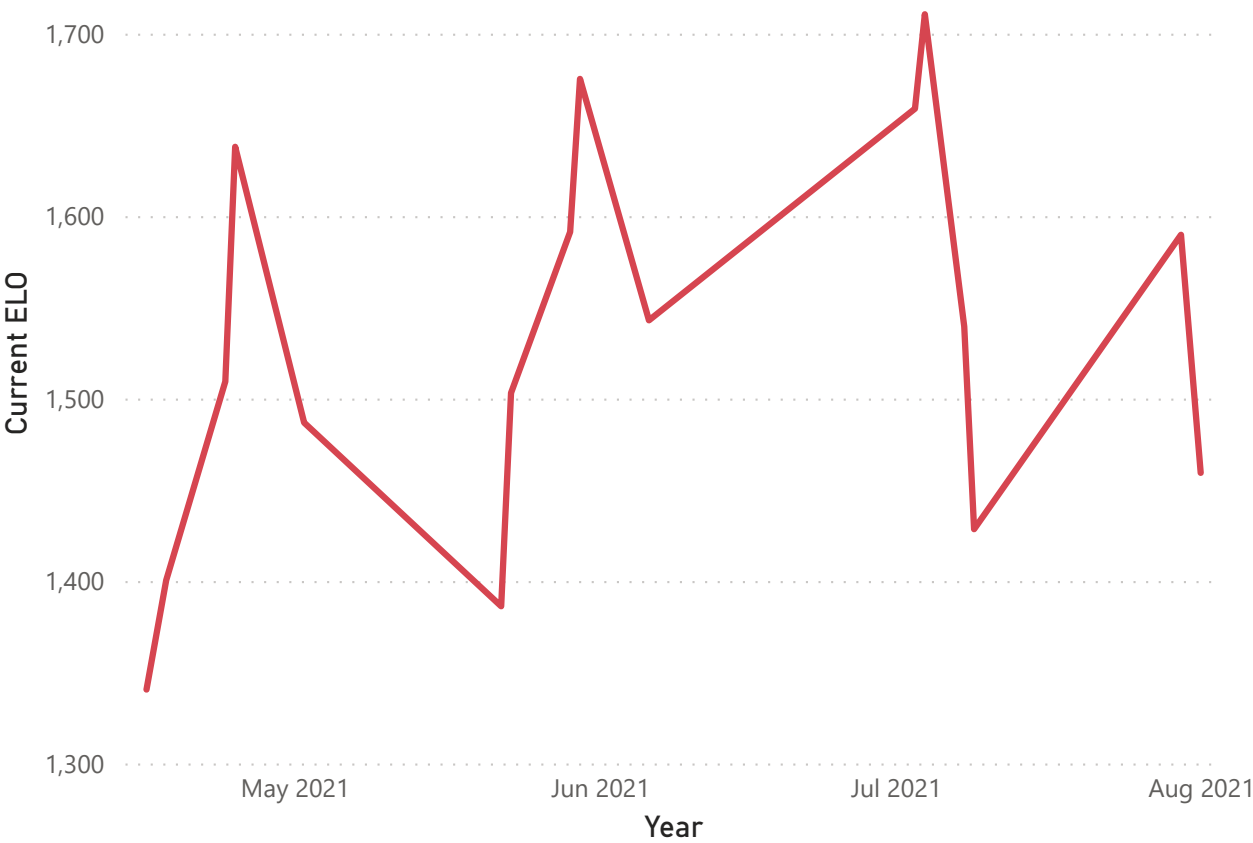
Team

HOUSTON OUTLAWS

Current ELO

1,459.29

ELO Over Time



TEAM ● Houston Outlaws

Best Wins

STAGE	ELO DIFF	TEAM	WINNING SCORE	LOSING SCORE	LOSING TEAM
WEEK 16	161.35	Houston Outlaws	3	0	Washington Justice
WEEK 2	128.64	Houston Outlaws	3	0	London Spitfire
WEEK 6	116.91	Houston Outlaws	3	1	Florida Mayhem
WEEK 12	116.00	Houston Outlaws	3	1	San Francisco Shock
WEEK 2	108.92	Houston Outlaws	3	1	Paris Eternal
WEEK 7	88.28	Houston Outlaws	3	0	London Spitfire
WEEK 7	83.85	Houston Outlaws	3	1	Toronto Defiant
WEEK 1	59.92	Houston Outlaws	3	2	San Francisco Shock
WEEK 12	51.74	Houston Outlaws	3	0	Vancouver Titans
WEEK 1	51.00	Houston Outlaws	3	2	Dallas Fuel

Worst Losses

STAGE	ELO DIFF	Team	LOSING SCORE	WINNING SCORE	WINNING TEAM
WEEK 13	-171.14	Houston Outlaws	0	3	Boston Uprising
WEEK 3	-151.18	Houston Outlaws	0	3	Dallas Fuel
WEEK 8	-132.32	Houston Outlaws	0	3	Dallas Fuel
WEEK 16	-130.48	Houston Outlaws	0	3	Atlanta Reign
WEEK 13	-111.08	Houston Outlaws	0	3	Dallas Fuel
WEEK 6	-100.64	Houston Outlaws	1	3	Atlanta Reign

SEASON, STAGE

2021

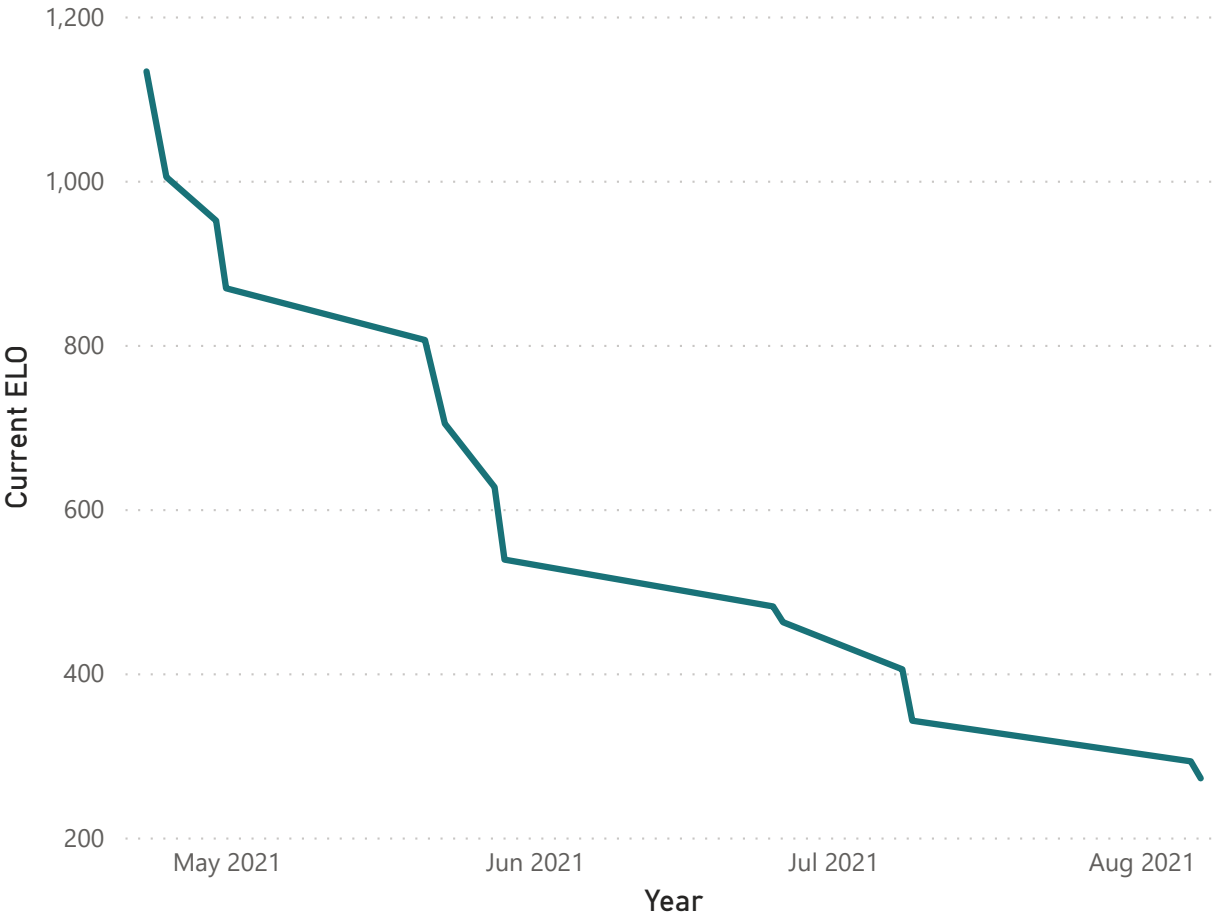
Team

LONDON SPITFIRE

Current ELO

272.11

ELO Over Time



TEAM ● London Spitfire

Best Wins

STAGE	ELO DIFF	TEAM	WINNING SCORE	LOSING SCORE	LOSING TEAM
-------	----------	------	---------------	--------------	-------------

Worst Losses

STAGE	ELO DIFF	Team	LOSING SCORE	WINNING SCORE	WINNING TEAM
WEEK 2	-152.68	London Spitfire	0	3	Los Angeles Gladiators
WEEK 2	-128.64	London Spitfire	0	3	Houston Outlaws
WEEK 6	-101.82	London Spitfire	0	3	Atlanta Reign
WEEK 7	-88.28	London Spitfire	0	3	Houston Outlaws
WEEK 3	-82.38	London Spitfire	1	3	Toronto Defiant
WEEK 7	-77.34	London Spitfire	0	3	Dallas Fuel
WEEK 6	-63.06	London Spitfire	1	3	Florida Mayhem
WEEK 13	-62.57	London Spitfire	0	3	Washington Justice
WEEK 13	-57.42	London Spitfire	0	3	Atlanta Reign
WEEK 11	-57.02	London Spitfire	1	3	Paris Eternal
WEEK 3	-53.06	London Spitfire	2	3	Boston Uprising
WEEK 17	-49.48	London Spitfire	1	3	Toronto Defiant
WEEK 17	-20.66	London Spitfire	1	3	Dallas Fuel

SEASON, STAGE

2021

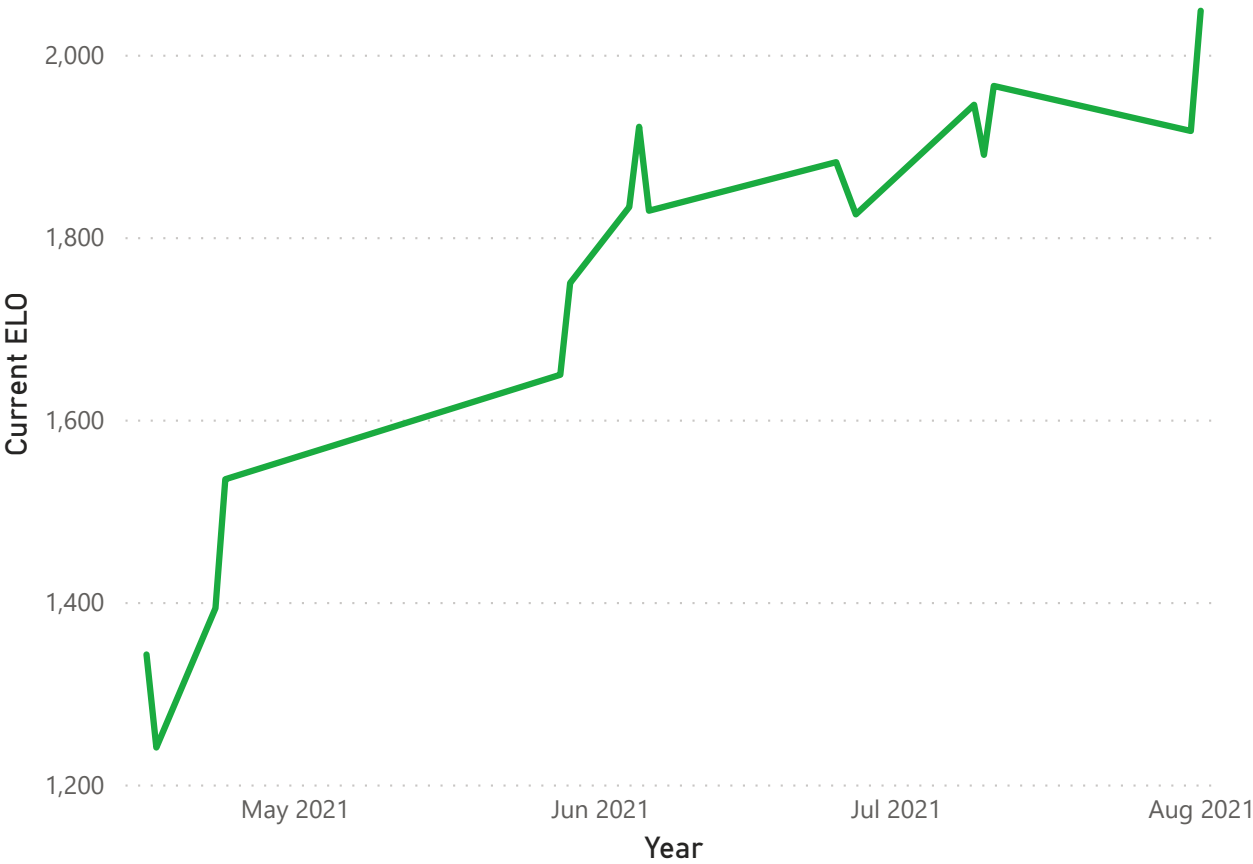
Team

LOS ANGELES GLADIATORS

Current ELO

2,048.14

ELO Over Time



TEAM ● Los Angeles Gladiators

Best Wins

STAGE	ELO DIFF	TEAM	WINNING SCORE	LOSING SCORE	LOSING TEAM
WEEK 2	152.68	Los Angeles Gladiators	3	0	London Spitfire
WEEK 2	141.37	Los Angeles Gladiators	3	0	Boston Uprising
WEEK 16	131.77	Los Angeles Gladiators	3	0	Washington Justice
WEEK 13	124.07	Los Angeles Gladiators	3	0	Boston Uprising
WEEK 13	120.12	Los Angeles Gladiators	3	0	Toronto Defiant
WEEK 7	114.51	Los Angeles Gladiators	3	0	Vancouver Titans
WEEK 7	100.64	Los Angeles Gladiators	3	1	Atlanta Reign
WEEK 8	87.93	Los Angeles Gladiators	3	1	Paris Eternal
WEEK 8	83.26	Los Angeles Gladiators	3	1	Boston Uprising
WEEK 11	53.23	Los Angeles Gladiators	3	2	San Francisco Shock

Worst Losses

STAGE	ELO DIFF	Team	LOSING SCORE	WINNING SCORE	WINNING TEAM
WEEK 1	-101.95	Los Angeles Gladiators	1	3	Dallas Fuel
WEEK 8	-92.00	Los Angeles Gladiators	1	3	Dallas Fuel
WEEK 1	-85.33	Los Angeles Gladiators	1	3	San Francisco Shock
WEEK 11	-57.22	Los Angeles Gladiators	2	3	Paris Eternal
WEEK 13	-54.89	Los Angeles Gladiators	2	3	Washington Justice
WEEK 16	-49.37	Los Angeles Gladiators	2	3	Atlanta Reign
WEEK 13	-48.53	Los Angeles Gladiators	2	3	Atlanta Reign

SEASON, STAGE

2021

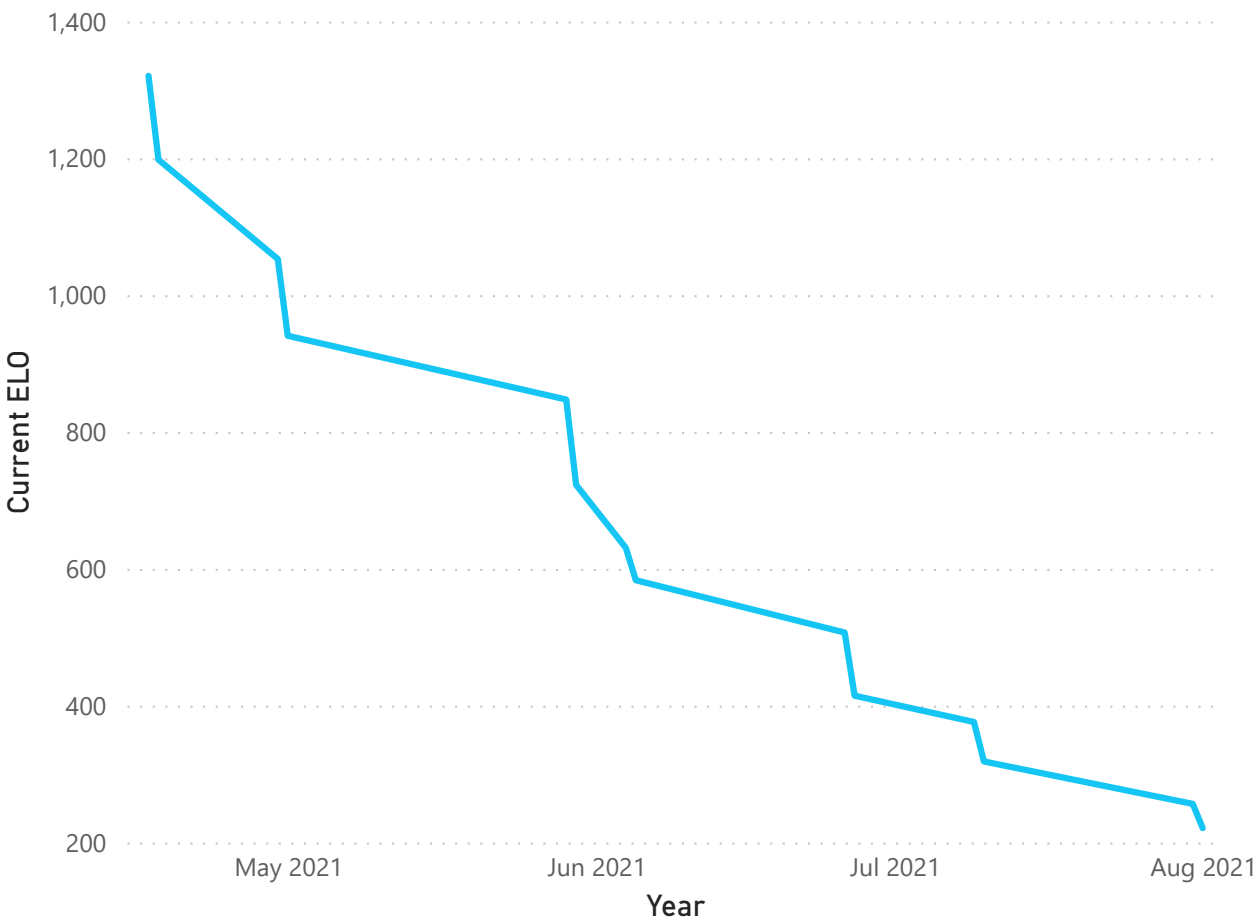
Team

LOS ANGELES VALIANT

Current ELO

221.04

ELO Over Time



TEAM ● Los Angeles Valiant

Best Wins

STAGE	ELO DIFF	TEAM	WINNING SCORE	LOSING SCORE	LOSING TEAM
-------	----------	------	---------------	--------------	-------------

Worst Losses

STAGE	ELO DIFF	Team	LOSING SCORE	WINNING SCORE	WINNING TEAM
WEEK 3	-145.17	Los Angeles Valiant	0	3	Guangzhou Charge
WEEK 7	-124.83	Los Angeles Valiant	0	3	New York Excelsior
WEEK 1	-122.45	Los Angeles Valiant	0	3	Philadelphia Fusion
WEEK 3	-112.23	Los Angeles Valiant	0	3	Seoul Dynasty
WEEK 1	-100.49	Los Angeles Valiant	1	3	Chengdu Hunters
WEEK 7	-93.18	Los Angeles Valiant	0	3	Shanghai Dragons
WEEK 11	-92.31	Los Angeles Valiant	0	3	New York Excelsior
WEEK 8	-92.01	Los Angeles Valiant	0	3	Hangzhou Spark
WEEK 11	-76.48	Los Angeles Valiant	0	3	Hangzhou Spark
WEEK 16	-62.02	Los Angeles Valiant	0	3	New York Excelsior
WEEK 13	-57.68	Los Angeles Valiant	0	3	Chengdu Hunters
WEEK 8	-47.26	Los Angeles Valiant	1	3	Philadelphia Fusion
WEEK 13	-38.41	Los Angeles Valiant	0	3	Shanghai Dragons

SEASON, STAGE

2021

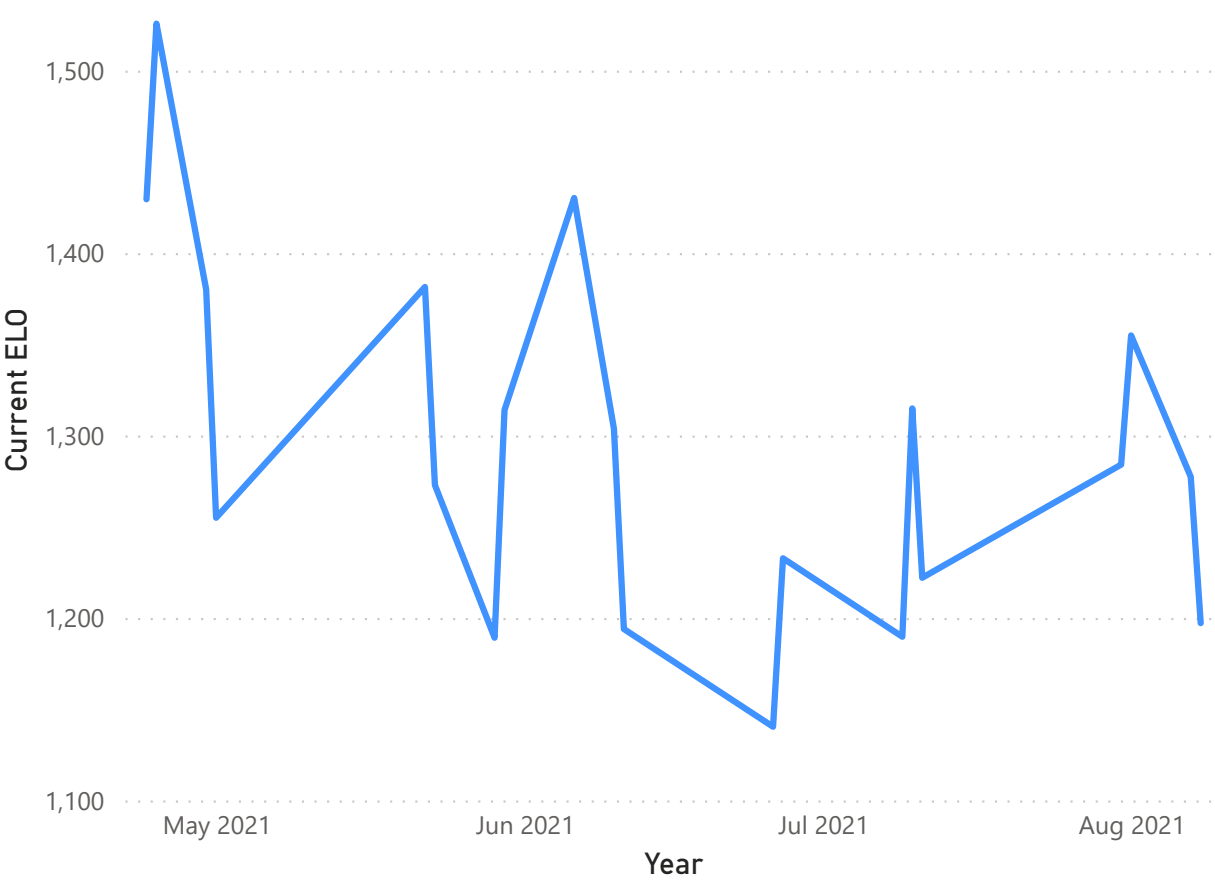
Team

NEW YORK EXCELSIOR

Current ELO

1,197.23

ELO Over Time



TEAM ● New York Excelsior

Best Wins

STAGE	ELO DIFF	TEAM	WINNING SCORE	LOSING SCORE	LOSING TEAM
WEEK 6	126.50	New York Excelsior	3	1	Philadelphia Fusion
WEEK 13	125.12	New York Excelsior	3	1	Philadelphia Fusion
WEEK 7	124.83	New York Excelsior	3	0	Los Angeles Valiant
WEEK 8	116.17	New York Excelsior	3	1	Hangzhou Spark
WEEK 2	96.26	New York Excelsior	3	1	Hangzhou Spark
WEEK 11	92.31	New York Excelsior	3	0	Los Angeles Valiant
WEEK 16	70.80	New York Excelsior	3	2	Shanghai Dragons
WEEK 16	62.02	New York Excelsior	3	0	Los Angeles Valiant

Worst Losses

STAGE	ELO DIFF	Team	LOSING SCORE	WINNING SCORE	WINNING TEAM
WEEK 3	-145.70	New York Excelsior	0	3	Seoul Dynasty
WEEK 2	-145.11	New York Excelsior	0	3	Chengdu Hunters
WEEK 9	-126.42	New York Excelsior	0	3	Atlanta Reign
WEEK 3	-125.12	New York Excelsior	0	3	Shanghai Dragons
WEEK 9	-109.80	New York Excelsior	0	3	Shanghai Dragons
WEEK 6	-108.58	New York Excelsior	1	3	Guangzhou Charge
WEEK 13	-92.81	New York Excelsior	0	3	Shanghai Dragons
WEEK 7	-83.67	New York Excelsior	1	3	Seoul Dynasty
WEEK 17	-80.15	New York Excelsior	1	3	Chengdu Hunters
WEEK 17	-77.51	New York Excelsior	1	3	Philadelphia Fusion
WEEK 11	-53.55	New York Excelsior	2	3	Guangzhou Charge
WEEK 13	-42.98	New York Excelsior	2	3	Hangzhou Spark

SEASON, STAGE

2021

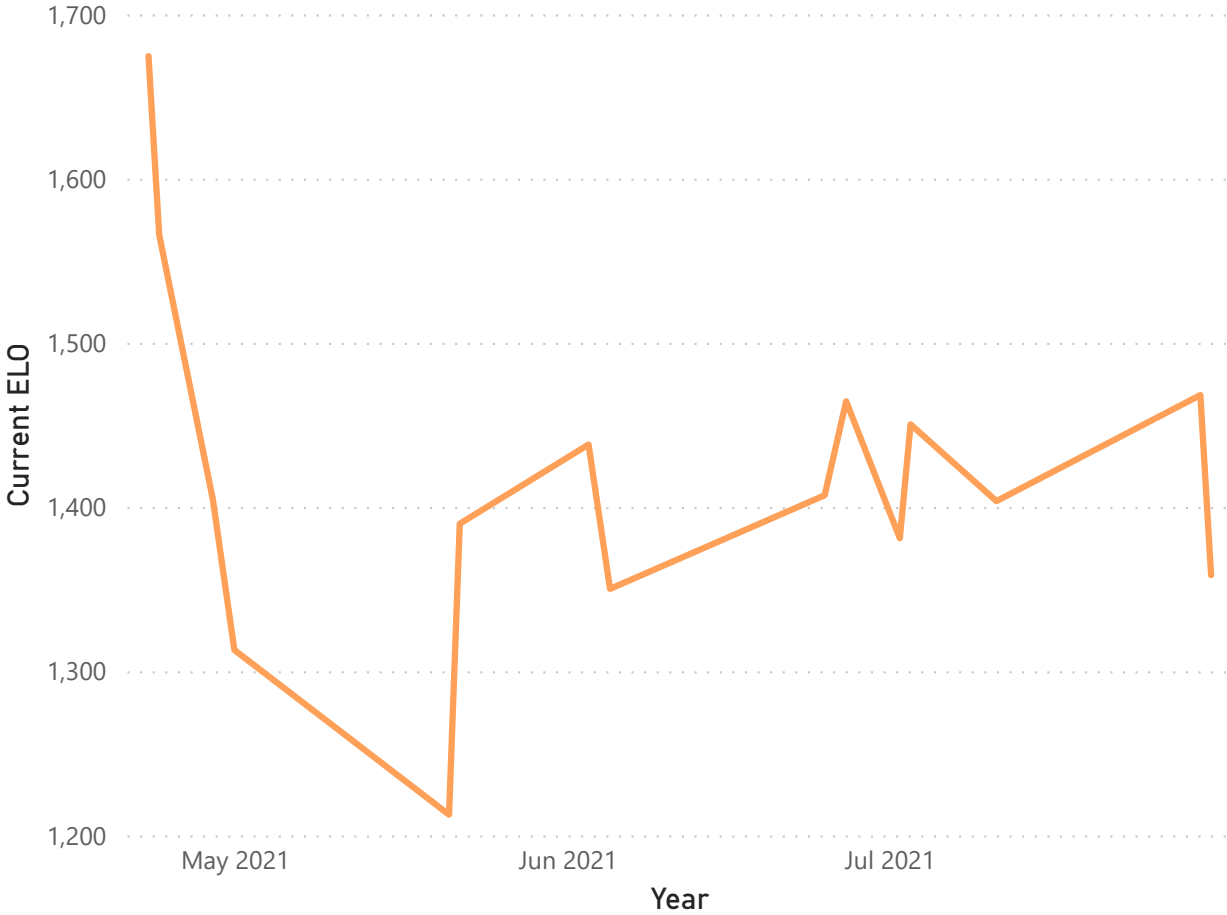
Team

PARIS ETERNAL

Current ELO

1,358.54

ELO Over Time



TEAM ● Paris Eternal

Best Wins

STAGE	ELO DIFF	TEAM	WINNING SCORE	LOSING SCORE	LOSING TEAM
WEEK 6	177.15	Paris Eternal	3	0	Washington Justice
WEEK 2	82.10	Paris Eternal	3	1	Vancouver Titans
WEEK 12	69.33	Paris Eternal	3	0	Vancouver Titans
WEEK 16	64.60	Paris Eternal	3	2	Dallas Fuel
WEEK 11	57.22	Paris Eternal	3	2	Los Angeles Gladiators
WEEK 11	57.02	Paris Eternal	3	1	London Spitfire
WEEK 8	48.26	Paris Eternal	3	2	Boston Uprising

Worst Losses

STAGE	ELO DIFF	Team	LOSING SCORE	WINNING SCORE	WINNING TEAM
WEEK 3	-161.17	Paris Eternal	0	3	Atlanta Reign
WEEK 16	-109.68	Paris Eternal	1	3	Boston Uprising
WEEK 2	-108.92	Paris Eternal	1	3	Houston Outlaws
WEEK 6	-100.29	Paris Eternal	1	3	Toronto Defiant
WEEK 3	-91.57	Paris Eternal	1	3	Florida Mayhem
WEEK 8	-87.93	Paris Eternal	1	3	Los Angeles Gladiators
WEEK 12	-83.40	Paris Eternal	1	3	San Francisco Shock
WEEK 13	-46.73	Paris Eternal	2	3	Washington Justice

SEASON, STAGE

2021

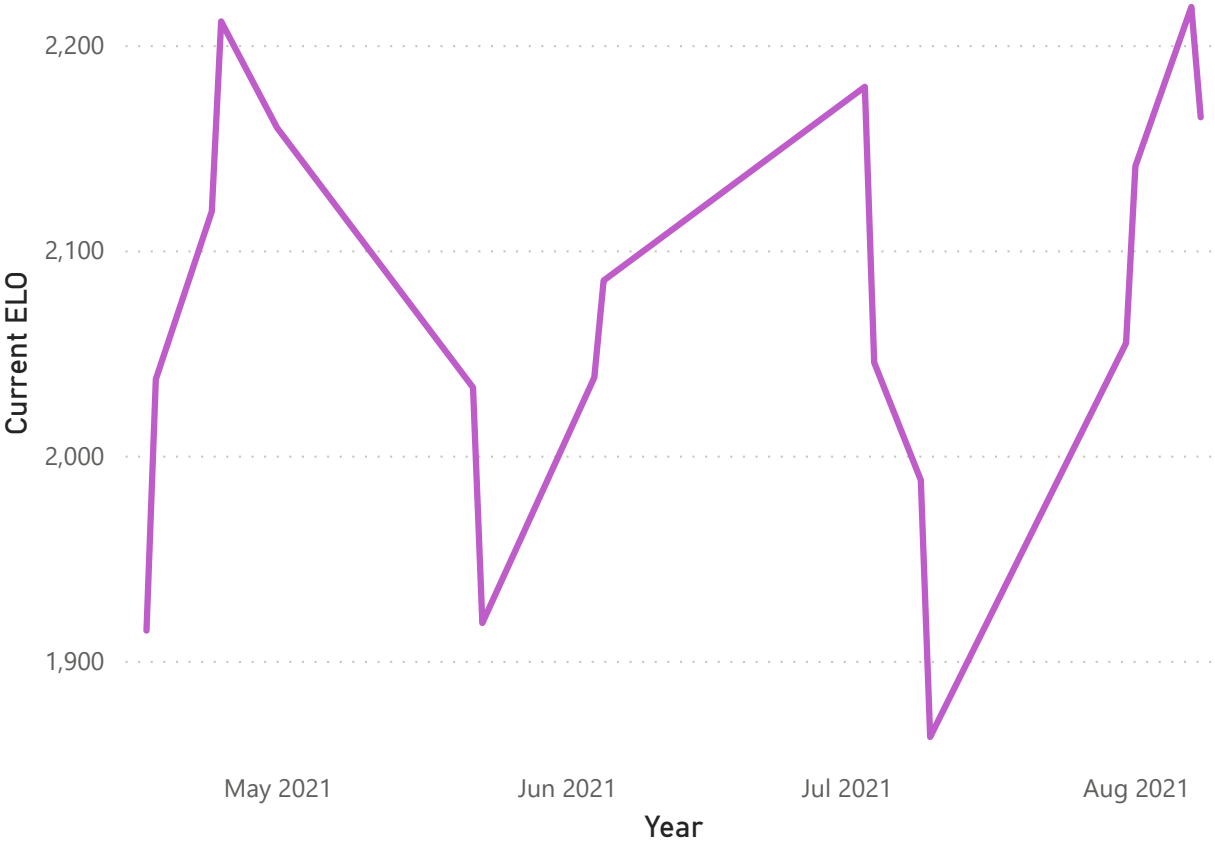
Team

PHILADELPHIA FUSION

Current ELO

2,164.85

ELO Over Time



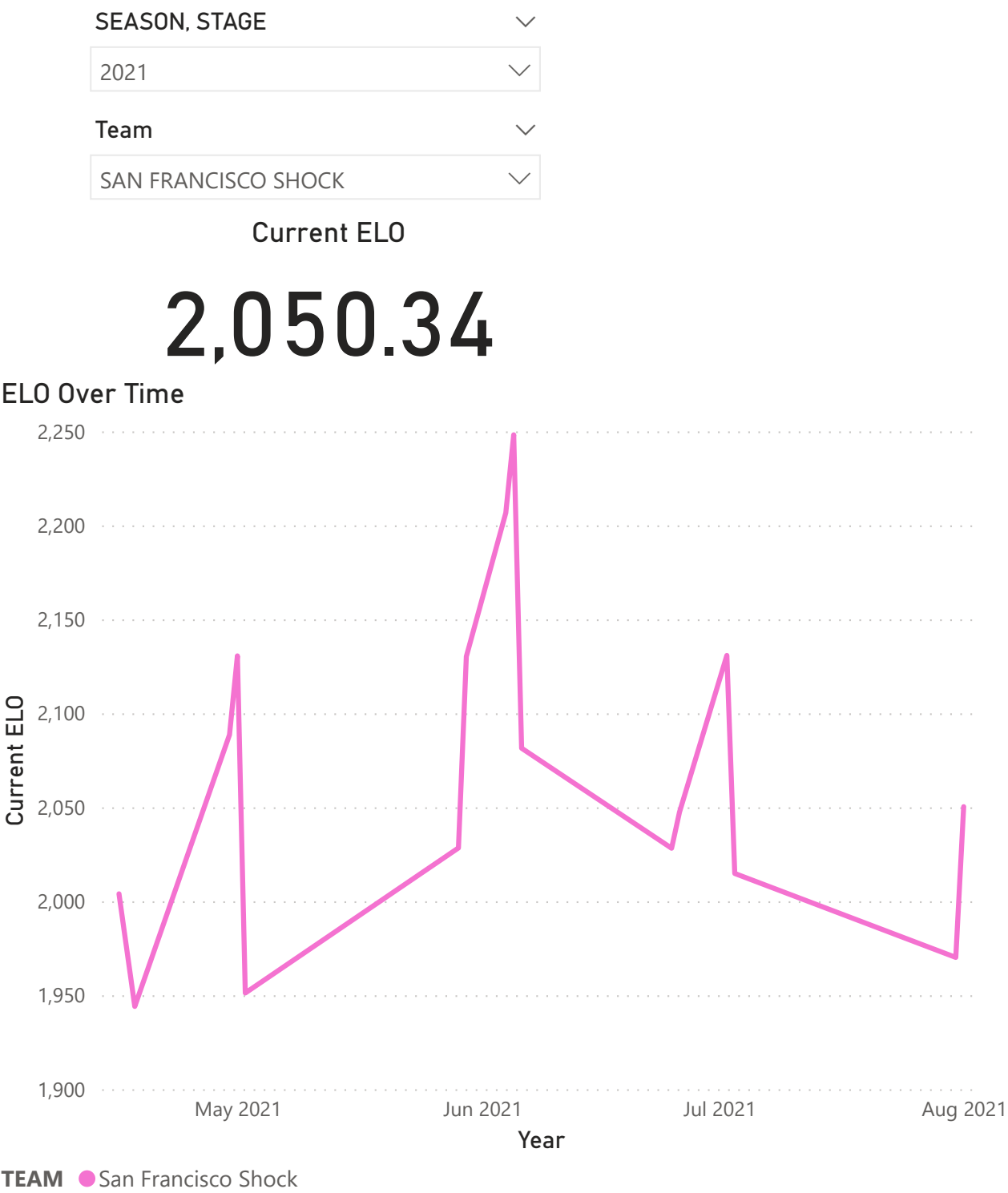
TEAM ● Philadelphia Fusion

Best Wins

STAGE	ELO DIFF	TEAM	WINNING SCORE	LOSING SCORE	LOSING TEAM
WEEK 16	191.85	Philadelphia Fusion	3	0	Shanghai Dragons
WEEK 1	122.45	Philadelphia Fusion	3	0	Los Angeles Valiant
WEEK 8	119.60	Philadelphia Fusion	3	0	Guangzhou Charge
WEEK 12	94.39	Philadelphia Fusion	3	0	Guangzhou Charge
WEEK 2	92.57	Philadelphia Fusion	3	1	Chengdu Hunters
WEEK 1	92.25	Philadelphia Fusion	3	1	Seoul Dynasty
WEEK 16	86.26	Philadelphia Fusion	3	1	Hangzhou Spark
WEEK 2	81.74	Philadelphia Fusion	3	1	Hangzhou Spark
WEEK 17	77.51	Philadelphia Fusion	3	1	New York Excelsior
WEEK 8	47.26	Philadelphia Fusion	3	1	Los Angeles Valiant

Worst Losses

STAGE	ELO DIFF	Team	LOSING SCORE	WINNING SCORE	WINNING TEAM
WEEK 12	-134.31	Philadelphia Fusion	0	3	Shanghai Dragons
WEEK 6	-126.50	Philadelphia Fusion	1	3	New York Excelsior
WEEK 13	-125.12	Philadelphia Fusion	1	3	New York Excelsior
WEEK 6	-114.75	Philadelphia Fusion	1	3	Chengdu Hunters
WEEK 13	-57.32	Philadelphia Fusion	2	3	Chengdu Hunters
WEEK 17	-53.70	Philadelphia Fusion	2	3	Seoul Dynasty
WEEK 3	-51.85	Philadelphia Fusion	2	3	Shanghai Dragons



Best Wins

STAGE	ELO DIFF	TEAM	WINNING SCORE	LOSING SCORE	LOSING TEAM
WEEK 3	144.55	San Francisco Shock	3	0	Florida Mayhem
WEEK 7	101.84	San Francisco Shock	3	1	Dallas Fuel
WEEK 1	85.33	San Francisco Shock	3	1	Los Angeles Gladiators
WEEK 12	83.40	San Francisco Shock	3	1	Paris Eternal
WEEK 16	80.19	San Francisco Shock	3	1	Boston Uprising
WEEK 7	77.18	San Francisco Shock	3	1	Toronto Defiant
WEEK 8	76.48	San Francisco Shock	3	0	Vancouver Titans
WEEK 3	41.96	San Francisco Shock	3	2	Atlanta Reign
WEEK 8	41.49	San Francisco Shock	3	2	Washington Justice
WEEK 11	19.18	San Francisco Shock	3	2	London Spitfire

Worst Losses

STAGE	ELO DIFF	Team	LOSING SCORE	WINNING SCORE	WINNING TEAM
WEEK 3	-179.36	San Francisco Shock	0	3	Dallas Fuel
WEEK 8	-166.74	San Francisco Shock	0	3	Atlanta Reign
WEEK 12	-116.00	San Francisco Shock	1	3	Houston Outlaws
WEEK 1	-59.92	San Francisco Shock	2	3	Houston Outlaws
WEEK 11	-53.23	San Francisco Shock	2	3	Los Angeles Gladiators
WEEK 16	-44.66	San Francisco Shock	2	3	Dallas Fuel

SEASON, STAGE

2021

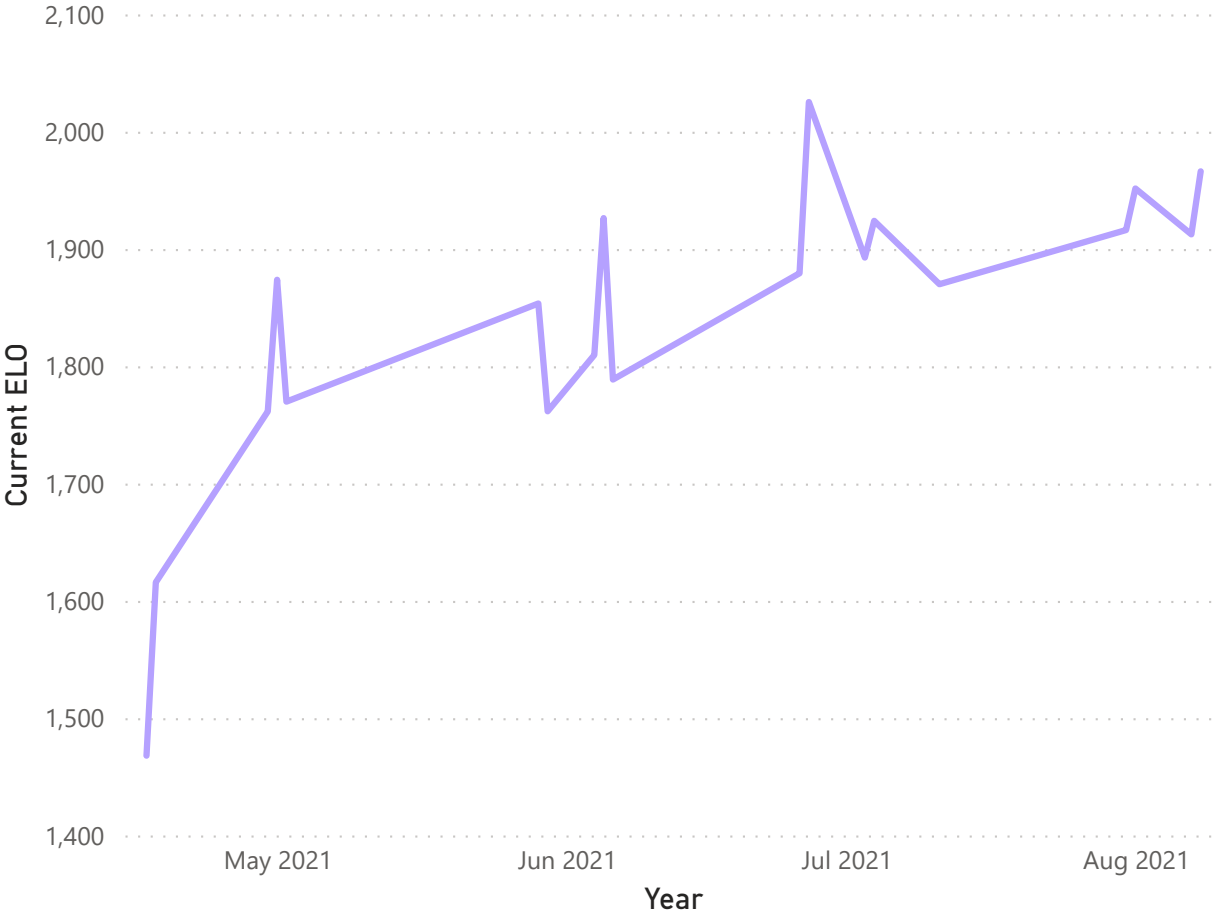
Team

SEOUL DYNASTY

Current ELO

1,966.23

ELO Over Time



TEAM ● Seoul Dynasty

Best Wins

STAGE	ELO DIFF	TEAM	WINNING SCORE	LOSING SCORE	LOSING TEAM
WEEK 1	147.80	Seoul Dynasty	3	0	Guangzhou Charge
WEEK 11	145.99	Seoul Dynasty	3	0	Hangzhou Spark
WEEK 3	145.70	Seoul Dynasty	3	0	New York Excelsior
WEEK 8	116.70	Seoul Dynasty	3	0	Guangzhou Charge
WEEK 3	112.23	Seoul Dynasty	3	0	Los Angeles Valiant
WEEK 11	90.62	Seoul Dynasty	3	1	Chengdu Hunters
WEEK 7	83.67	Seoul Dynasty	3	1	New York Excelsior
WEEK 17	53.70	Seoul Dynasty	3	2	Philadelphia Fusion
WEEK 8	47.99	Seoul Dynasty	3	2	Chengdu Hunters
WEEK 16	46.18	Seoul Dynasty	3	2	Hangzhou Spark
WEEK 16	35.41	Seoul Dynasty	3	0	Los Angeles Valiant
WEEK 12	31.32	Seoul Dynasty	3	2	Guangzhou Charge

Worst Losses

STAGE	ELO DIFF	Team	LOSING SCORE	WINNING SCORE	WINNING TEAM
WEEK 8	-137.63	Seoul Dynasty	0	3	Shanghai Dragons
WEEK 12	-132.62	Seoul Dynasty	0	3	Shanghai Dragons
WEEK 3	-103.89	Seoul Dynasty	1	3	Chengdu Hunters
WEEK 1	-92.25	Seoul Dynasty	1	3	Philadelphia Fusion
WEEK 7	-91.89	Seoul Dynasty	1	3	Shanghai Dragons
WEEK 13	-54.02	Seoul Dynasty	2	3	Chengdu Hunters
WEEK 17	-39.08	Seoul Dynasty	2	3	Shanghai Dragons

SEASON, STAGE

2021

Team

SHANGHAI DRAGONS

Current ELO

3,121.31

ELO Over Time



TEAM ● Shanghai Dragons

Best Wins

STAGE	ELO DIFF	TEAM	WINNING SCORE	LOSING SCORE	LOSING TEAM
WEEK 4	147.61	Shanghai Dragons	3	0	Florida Mayhem
WEEK 8	137.63	Shanghai Dragons	3	0	Seoul Dynasty
WEEK 9	137.32	Shanghai Dragons	3	0	Atlanta Reign
WEEK 12	134.31	Shanghai Dragons	3	0	Philadelphia Fusion
WEEK 1	134.14	Shanghai Dragons	3	0	Guangzhou Charge
WEEK 12	132.62	Shanghai Dragons	3	0	Seoul Dynasty
WEEK 6	130.18	Shanghai Dragons	3	0	Chengdu Hunters
WEEK 14	125.74	Shanghai Dragons	3	0	Atlanta Reign
WEEK 3	125.12	Shanghai Dragons	3	0	New York Excelsior
WEEK 14	114.25	Shanghai Dragons	4	1	Chengdu Hunters
WEEK 9	109.80	Shanghai Dragons	3	0	New York Excelsior
WEEK 7	93.18	Shanghai Dragons	3	0	Los Angeles Valiant
WEEK 13	92.81	Shanghai Dragons	3	0	New York Excelsior
WEEK 7	91.89	Shanghai Dragons	3	1	Seoul Dynasty

Worst Losses

STAGE	ELO DIFF	Team	LOSING SCORE	WINNING SCORE	WINNING TEAM
WEEK 16	-191.85	Shanghai Dragons	0	3	Philadelphia Fusion
WEEK 6	-183.06	Shanghai Dragons	0	3	Hangzhou Spark
WEEK 1	-173.33	Shanghai Dragons	0	3	Chengdu Hunters
WEEK 9	-151.99	Shanghai Dragons	0	3	Dallas Fuel
WEEK 4	-107.90	Shanghai Dragons	2	4	Dallas Fuel
WEEK 16	-70.80	Shanghai Dragons	2	3	New York Excelsior
WEEK 4	-53.59	Shanghai Dragons	2	3	Dallas Fuel

SEASON, STAGE

2021

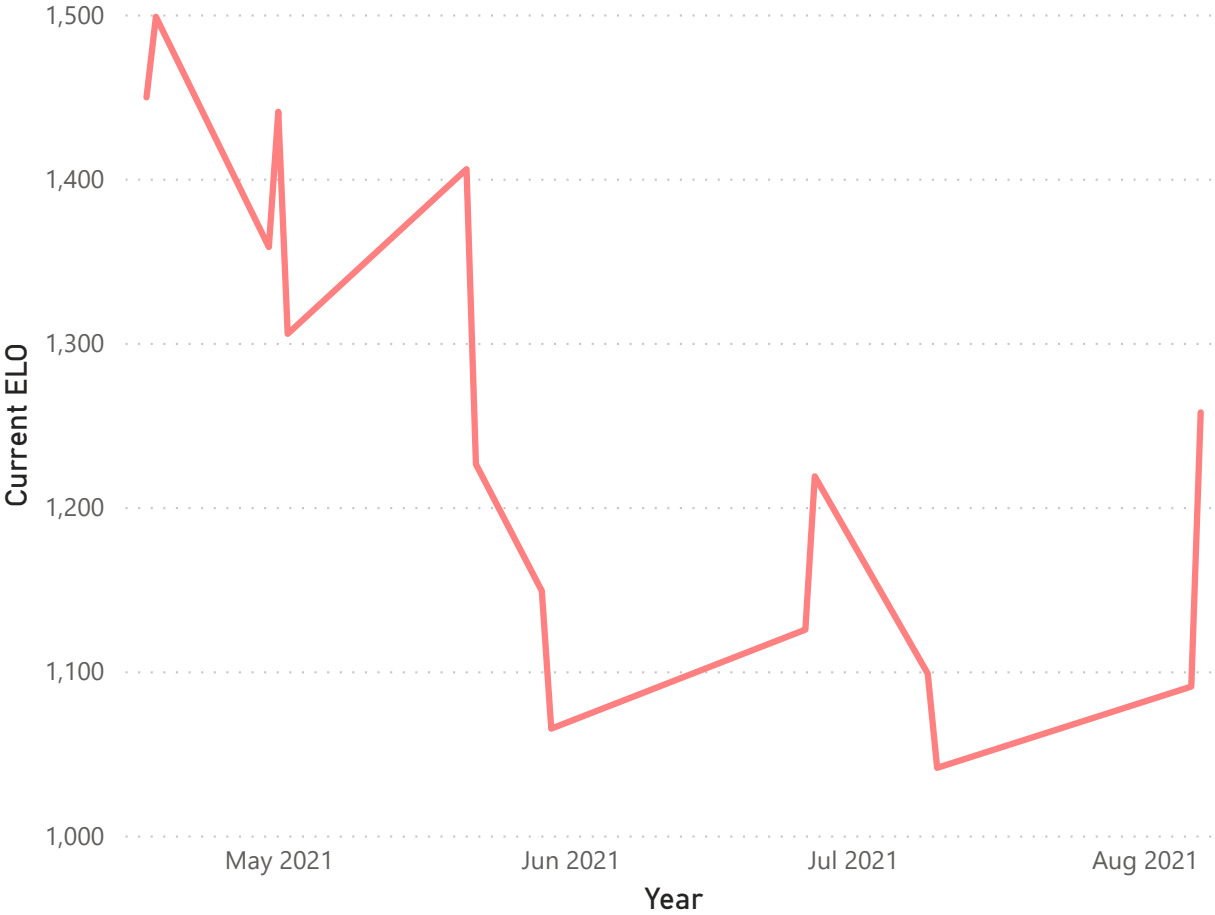
Team

TORONTO DEFIANT

Current ELO

1,257.67

ELO Over Time



TEAM ● Toronto Defiant

Best Wins

STAGE	ELO DIFF	TEAM	WINNING SCORE	LOSING SCORE	LOSING TEAM
WEEK 17	166.98	Toronto Defiant	3	0	Washington Justice
WEEK 6	100.29	Toronto Defiant	3	1	Paris Eternal
WEEK 1	97.59	Toronto Defiant	3	1	Vancouver Titans
WEEK 11	93.36	Toronto Defiant	3	0	Vancouver Titans
WEEK 3	82.38	Toronto Defiant	3	1	London Spitfire
WEEK 11	60.29	Toronto Defiant	3	2	Florida Mayhem
WEEK 17	49.48	Toronto Defiant	3	1	London Spitfire
WEEK 1	49.09	Toronto Defiant	3	2	Atlanta Reign

Worst Losses

STAGE	ELO DIFF	Team	LOSING SCORE	WINNING SCORE	WINNING TEAM
WEEK 6	-179.67	Toronto Defiant	0	3	Boston Uprising
WEEK 3	-140.23	Toronto Defiant	0	3	Washington Justice
WEEK 3	-135.26	Toronto Defiant	0	3	Florida Mayhem
WEEK 13	-120.12	Toronto Defiant	0	3	Los Angeles Gladiators
WEEK 7	-83.85	Toronto Defiant	1	3	Houston Outlaws
WEEK 7	-77.18	Toronto Defiant	1	3	San Francisco Shock
WEEK 13	-57.40	Toronto Defiant	1	3	Dallas Fuel

SEASON, STAGE

2021

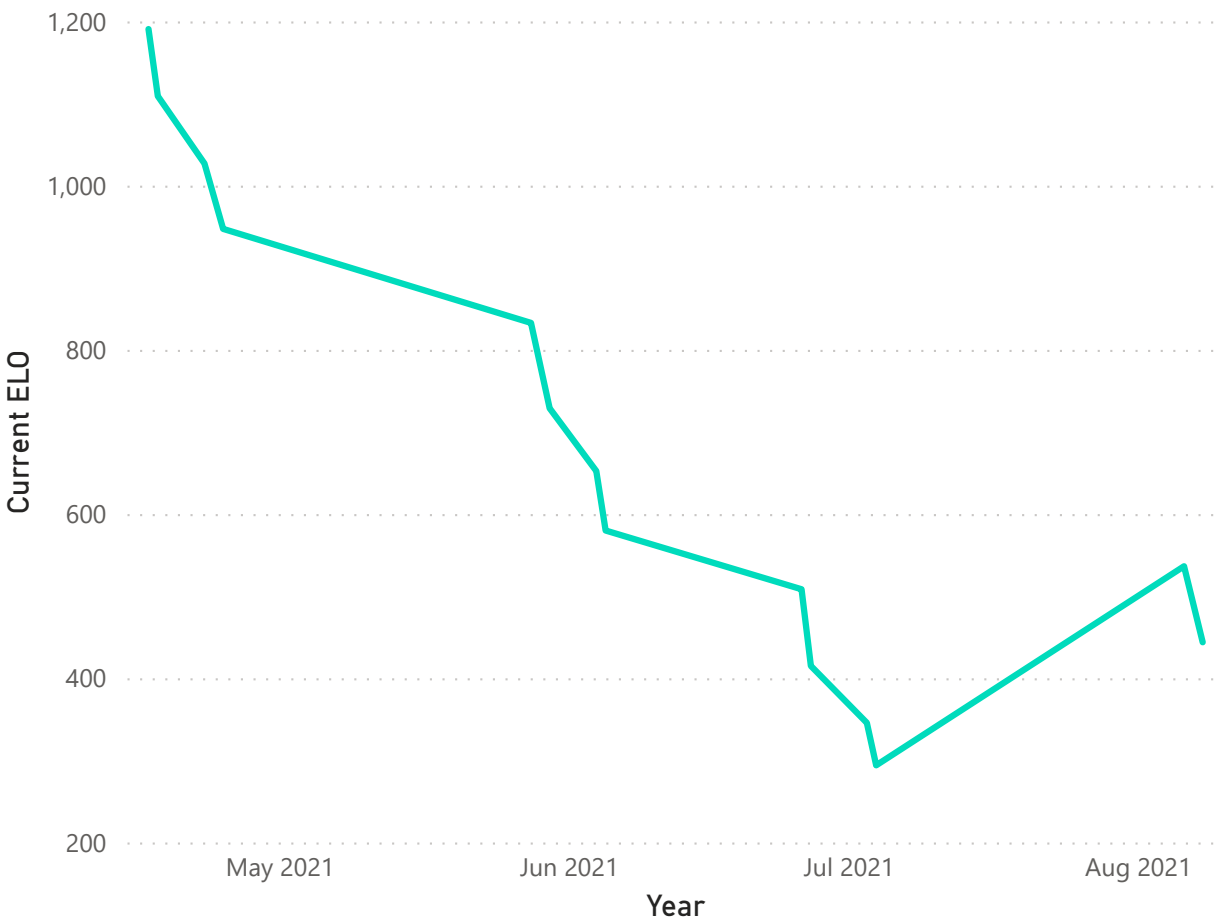
Team

VANCOUVER TITANS

Current ELO

443.89

ELO Over Time



TEAM ● Vancouver Titans

Best Wins

STAGE	ELO DIFF	TEAM	WINNING SCORE	LOSING SCORE	LOSING TEAM
WEEK 17	242.44	Vancouver Titans	3	0	Boston Uprising

Worst Losses

STAGE	ELO DIFF	Team	LOSING SCORE	WINNING SCORE	WINNING TEAM
WEEK 7	-114.51	Vancouver Titans	0	3	Los Angeles Gladiators
WEEK 7	-103.99	Vancouver Titans	0	3	Atlanta Reign
WEEK 1	-97.59	Vancouver Titans	1	3	Toronto Defiant
WEEK 11	-93.36	Vancouver Titans	0	3	Toronto Defiant
WEEK 17	-92.56	Vancouver Titans	0	3	Washington Justice
WEEK 2	-82.10	Vancouver Titans	1	3	Paris Eternal
WEEK 1	-81.64	Vancouver Titans	1	3	Florida Mayhem
WEEK 2	-79.59	Vancouver Titans	1	3	Washington Justice
WEEK 8	-76.48	Vancouver Titans	0	3	San Francisco Shock
WEEK 8	-72.41	Vancouver Titans	0	3	Dallas Fuel
WEEK 11	-71.53	Vancouver Titans	1	3	Boston Uprising
WEEK 12	-69.33	Vancouver Titans	0	3	Paris Eternal
WEEK 12	-51.74	Vancouver Titans	0	3	Houston Outlaws

SEASON, STAGE

2021

Team

WASHINGTON JUSTICE

Current ELO

1,294.78

ELO Over Time



TEAM ● Washington Justice

Best Wins

STAGE	ELO DIFF	TEAM	WINNING SCORE	LOSING SCORE	LOSING TEAM
WEEK 8	168.34	Washington Justice	3	0	Florida Mayhem
WEEK 12	147.72	Washington Justice	3	0	Florida Mayhem
WEEK 3	140.23	Washington Justice	3	0	Toronto Defiant
WEEK 2	97.80	Washington Justice	3	1	Dallas Fuel
WEEK 17	92.56	Washington Justice	3	0	Vancouver Titans
WEEK 2	79.59	Washington Justice	3	1	Vancouver Titans
WEEK 3	74.16	Washington Justice	3	1	Boston Uprising
WEEK 13	62.57	Washington Justice	3	0	London Spitfire
WEEK 13	54.89	Washington Justice	3	2	Los Angeles Gladiators
WEEK 13	46.73	Washington Justice	3	2	Paris Eternal

Worst Losses

STAGE	ELO DIFF	Team	LOSING SCORE	WINNING SCORE	WINNING TEAM
WEEK 6	-177.15	Washington Justice	0	3	Paris Eternal
WEEK 6	-175.09	Washington Justice	0	3	Boston Uprising
WEEK 17	-166.98	Washington Justice	0	3	Toronto Defiant
WEEK 16	-161.35	Washington Justice	0	3	Houston Outlaws
WEEK 12	-135.01	Washington Justice	0	3	Atlanta Reign
WEEK 16	-131.77	Washington Justice	0	3	Los Angeles Gladiators
WEEK 3	-98.86	Washington Justice	1	3	Florida Mayhem
WEEK 8	-41.49	Washington Justice	2	3	San Francisco Shock
WEEK 13	-37.89	Washington Justice	2	3	Dallas Fuel