

Credit Card Transaction Report

Q4

Q3

Q2

Q1

Week_Start_Date

All

Revenue

55M

Total Interest

7.8M

Trans Amount

44.5M

Trans Count

655.7K

Card_Category	Sum of Revenue	Sum of Total_Trans_Amt	Sum of Interest_Earned
---------------	----------------	------------------------	------------------------

Blue	46139398	36957875	6495888
------	----------	----------	---------

Silver	5586332	4586746	812081
--------	---------	---------	--------

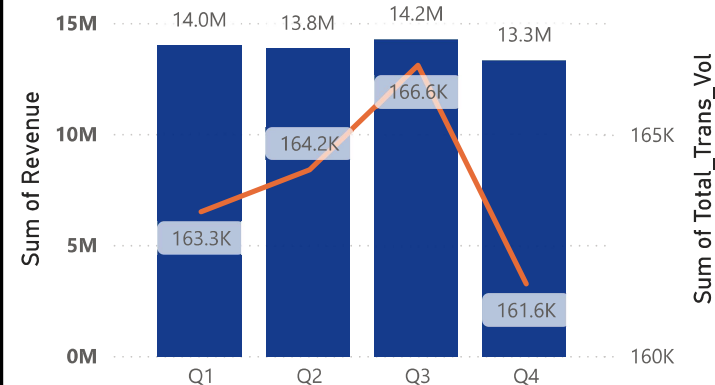
Gold	2454072	2024078	373784
------	---------	---------	--------

Platinum	1135608	953314	161629
----------	---------	--------	--------

Total	55315410	44522013	7843382
--------------	-----------------	-----------------	----------------

QTR Revenue and Total trns Count

● Sum of Revenue ● Sum of Total_Trans_Vol



F

M

Silver

Blue

Gold

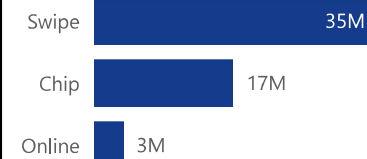
Platin...

Low

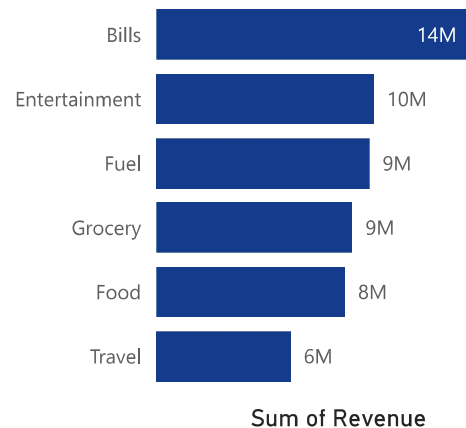
Med

High

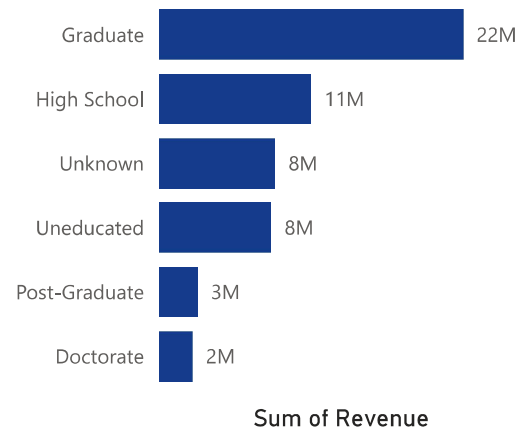
Revenue By Use Chip



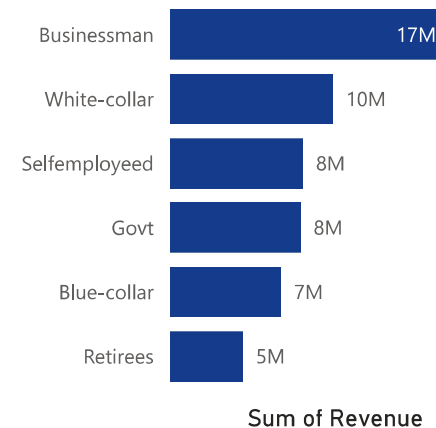
Revenue By Expenditure Type



Revenue By Education



Revenue By Customer Job



Revenue By Acq Cost

