

## Sales Dashboard From 2005 -2008

Total Sales Amount

**\$29.36M**

Total Tax Paid

**\$2.35M**

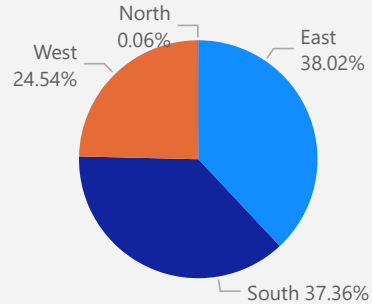
Total Freight Charges

**\$0.73M**

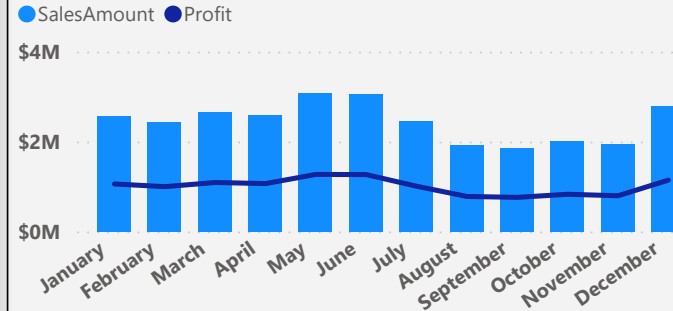
Total Profit

**\$12.07M**

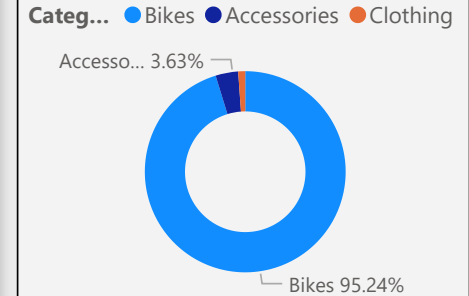
Region wise Sales amount



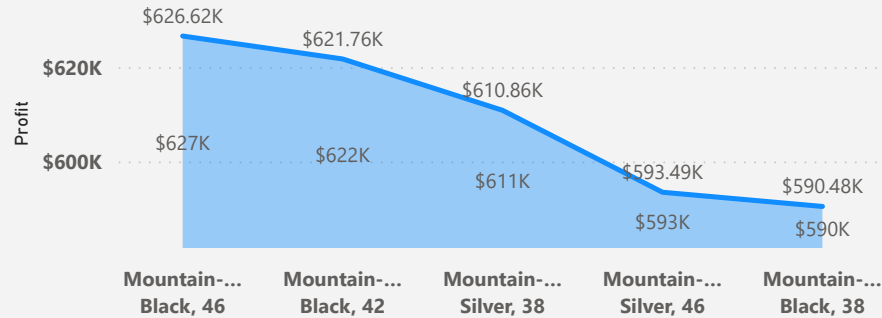
Month wise Sales amount and Profit



Bikes are most Profit making Categories



Profit by ProductName



Freight and TaxAmt by Year

