

-

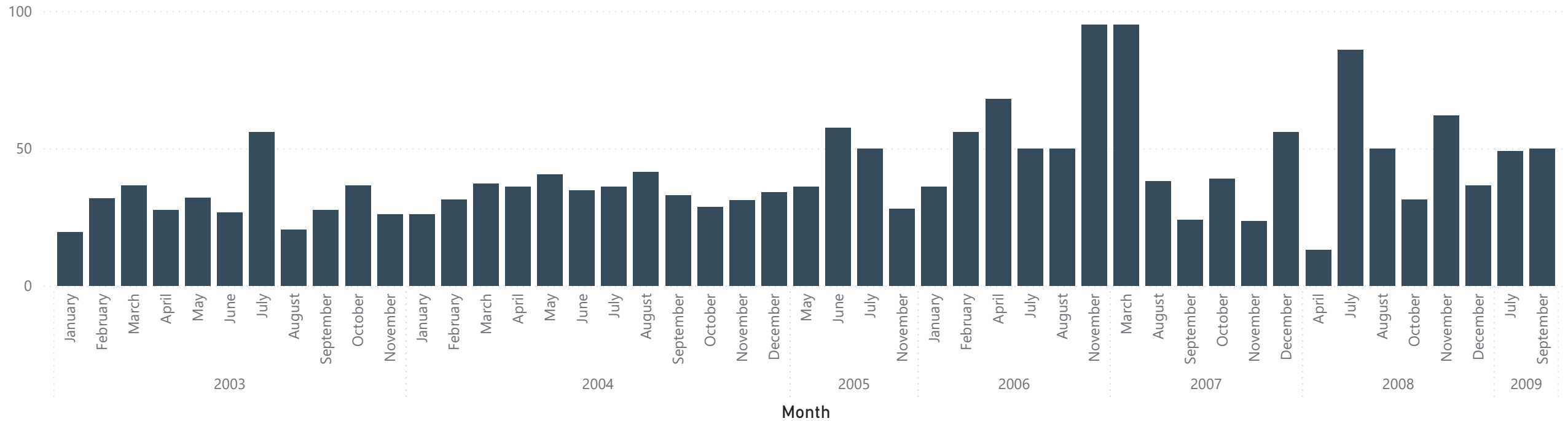
Count of Employees

Sale Amount

Average Sale per Employee

Sum of WeeksOpen

100



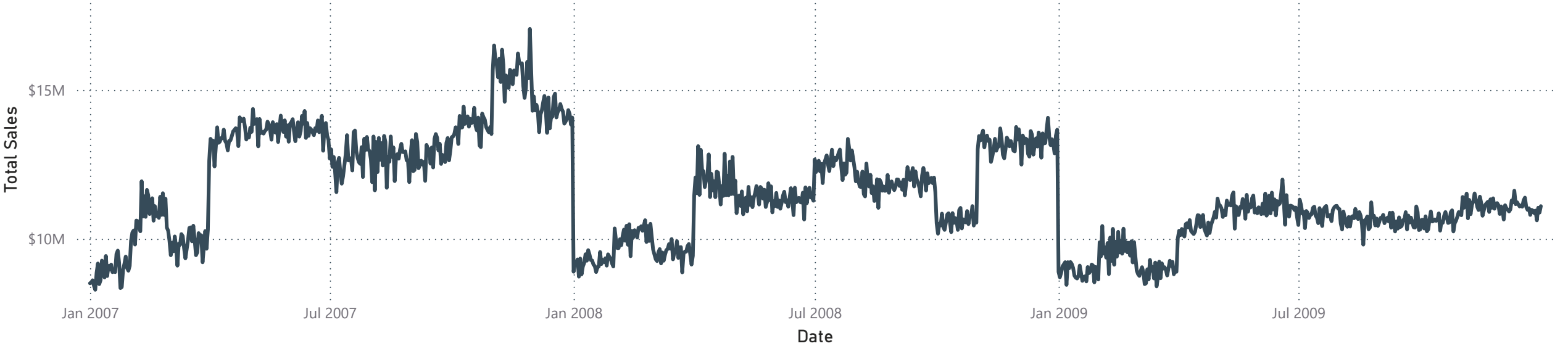
Year

- 2007
- 2008
- 2009

Year	Quarter	Total Sales	Yearly Growth	
2007	Qtr 1	\$886,019,626.85		
2008	Qtr 1	\$874,983,659.176	●	-0.01
2009	Qtr 1	\$823,319,761.772	●	-0.06
2010	Qtr 1		◆	-1.00
2007	Qtr 2	\$1,238,264,761.972		
2008	Qtr 2	\$1,051,859,140.004	●	-0.15
2009	Qtr 2	\$988,659,288.334	●	-0.06
2010	Qtr 2		◆	-1.00
2007	Qtr 3	\$1,174,754,393.208		
Total		\$12,617,814,712.972	0.00	

\$12.41bn
Sum of SalesAmount

Sales per Month/Year



\$12.41bn

Sale Amount

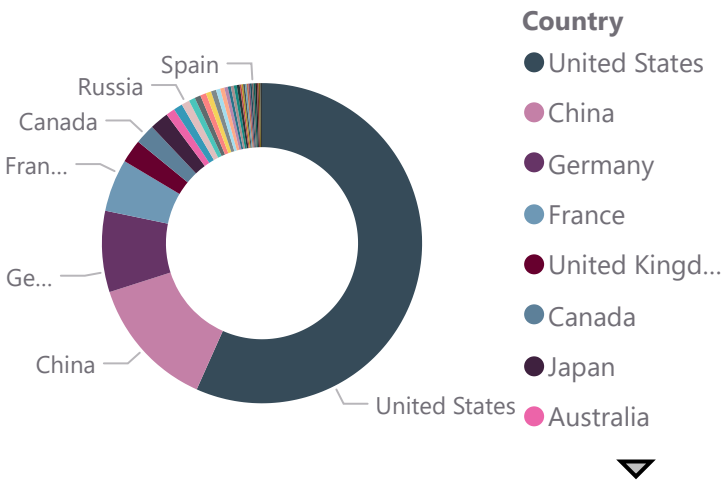
3,406,089

Products Sold

306

Store Count

Sum of SalesAmount by Country



Continents

- Asia
- Europe
- North America
- Oceania



Region

- ☐ Asia
- ☐ Europe
- ☐ North America
- ☐ Oceania

Albany Store

\$22,395,039.8005

Sum of SalesAmount

Alexandria Store

\$22,303,674.8295

Sum of SalesAmount

Amsterdam Store

\$21,398,002.4558

Sum of SalesAmount

Anchorage Store

\$22,786,936.4405

Sum of SalesAmount

Annapolis Store

\$23,220,581.8605

53M
Quantity Sold

494K
Quantity of Returns

\$12.62bn
Total Sales

Top 5 Items Sold

- Cigarette Lighter Adapter for Contoso Phones E110 Black
- Contoso In-Line Coupler E180 Black
- Contoso In-Line Coupler E180 Silver
- Contoso Rubberized Skin BlackBerry E100 Silver
- Contoso Rubberized Snap-On Cover Hard Case Cell Phone Protector E160 S...

Sales Quantity per Year

