

Dixon[®]

The brand behind brands

Stock Data Analysis

Days

All

Month

All

Year

All

Year

All

52 Week High

19.15K

Avg Open Price

12.91K

Avg Close Price

12.90K

52 Week Low

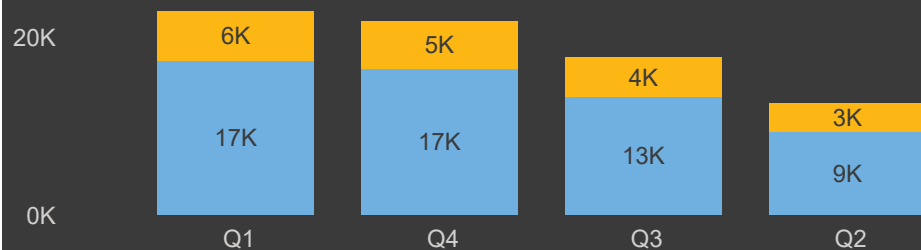
2.75K

Avg Total Volume

500.51K

Quarterly Aggregates Summing 52 Week High And 52 Week Low

● Average of 52W H ● Average of 52W L

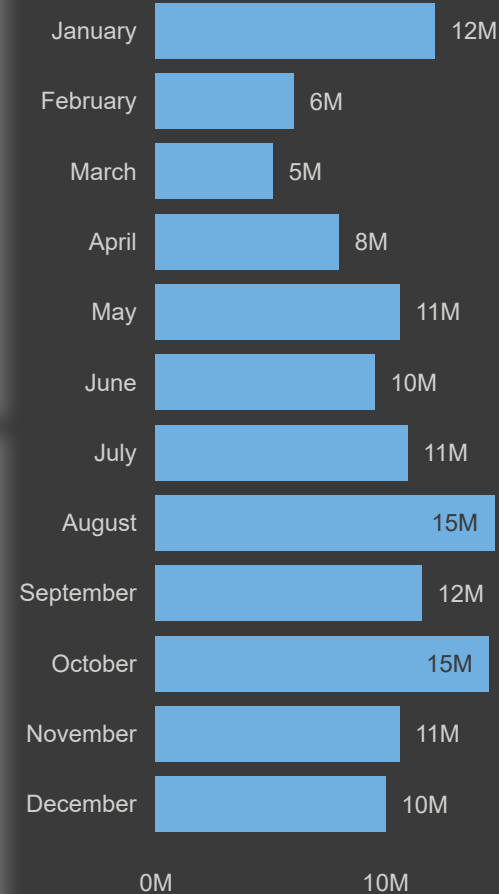


Daily Totals By Date

● Average of OPEN ● Average of close

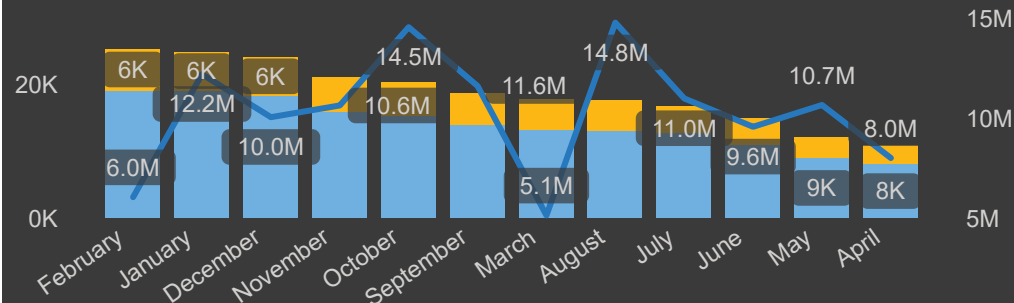


Sum of VOLUME by Month



Monthly Totals Aggregating 52 W Highs And Lows And Volume

● Average of 52W H ● Average of 52W L ● Sum of VOLUME



Average of 52W H , Average of 52W L , Average of close and Average of OPEN by days

● Average of 52W H ● Average of 52W L ● Average of close ● Average of OP...

