

Week_num2	Previous_week_Revenue	Current_week_Revenue	wow
52	1070439	933134	-12.8%
51	1026549	1070439	4.3%
50	980152	1026549	4.7%
49	1008777	980152	-2.8%
48	1047120	1008777	-3.7%

Credit Card Transaction Report

Revenue

55M

Total Interest

7.8M

Amount

44.5M

Count

655.7K

Card_Category	Sum of Revenue	Sum of Total_Trans_Amt	Sum of Interest_Earned
Blue	46139398	36957875.0	6495887.7
Silver	5586332	4586746.0	812081.3
Gold	2454072	2024078.0	373784.2
Platinum	1135608	953314.0	161629.1
Total	55315410	44522013.0	7843382.2

Q4

796.68M

Q3

734.04M

Q2

715.38M

Q1

710.63M

Week_Start_Date

All

F

739.07M

M

738.93M

Silver

740.41M

Blue

738.99M

Gold

738.42M

Platinum

729.88M

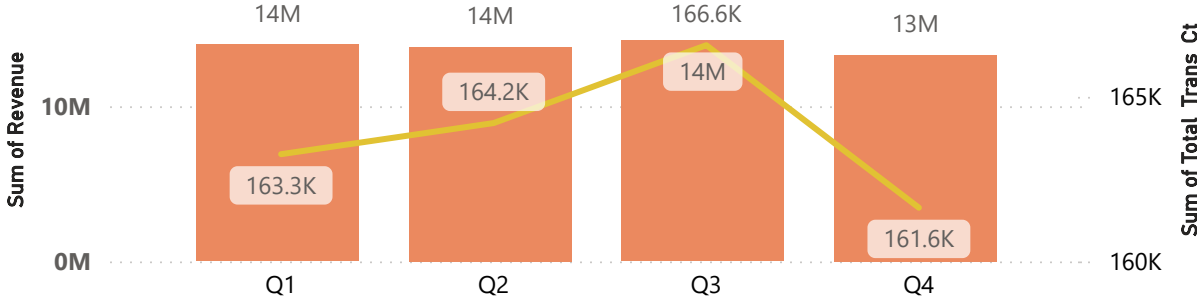
Medium

Low

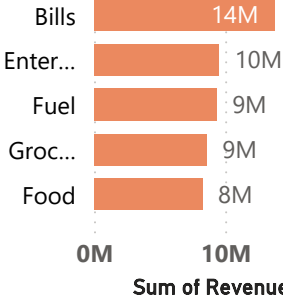
High

QTR Revenue and Sum of Total_Trans_Ct

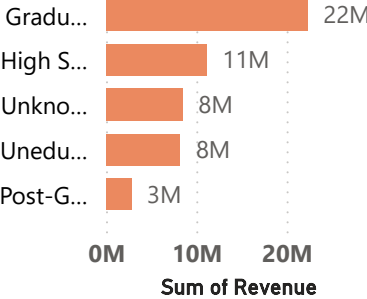
Sum of Revenue Sum of Total_Trans_Ct



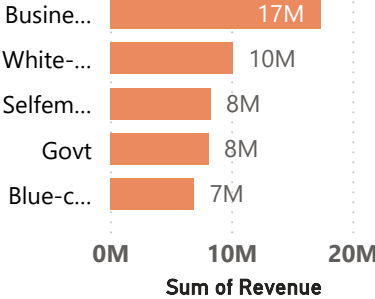
Revenue by Exp_Type



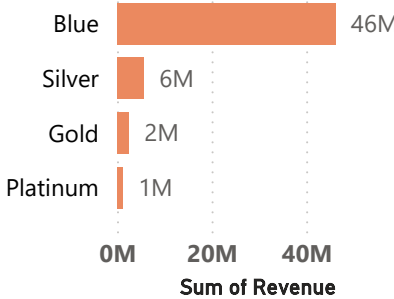
Revenue by Education



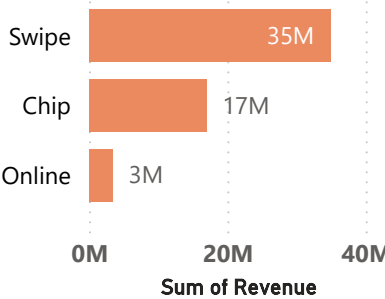
Revenue by Customer_Job



Revenue per Card



Revenue per Chip



Credit Card Transaction Report

Revenue

55M

Total Interest

7.8M

Income

576M

CSS

3.19

Q4

796.68M

Q3

734.04M

Q2

715.38M

Q1

710.63M

Week_Start_Date

All

Swipe

739.89M

Online

737.14M

Chip

736.88M

Silver

740.41M

Blue

738.99M

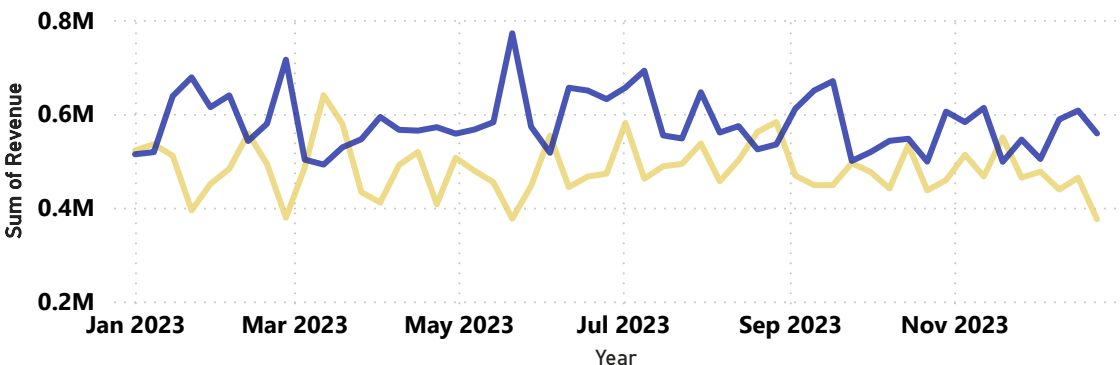
Gold

738.42M

Platinum

729.88M

Revenue by week



M

30M

F

25M

Medium

739.67M

Low

739.10M

High

738.20M

Customer_Job

Sum of Revenue

Sum of Interest_Earned

Sum of Income

Businessman

17387832

2539390.3

186959919

White-collar

10114656

1441073.9

103930055

Selfemployeed

8261758

1119741.8

75313288

Govt

8111701

1160016.4

88773989

Blue-collar

6904279

952800.6

72262158

Retirees

4535184

630359.2

48675030

Total

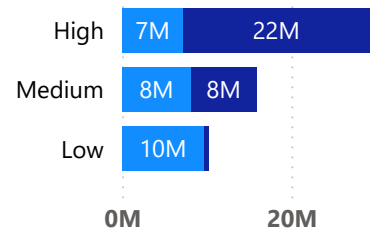
55315410

7843382.2

575914439

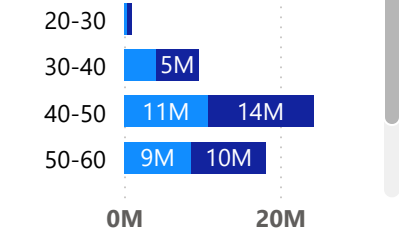
Revenue by Income

Gen... ● F ● M



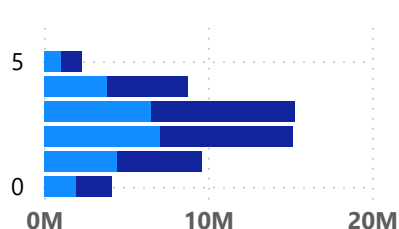
Revenue by Age Group

Gen... ● F ● M



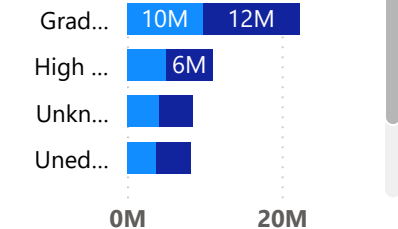
Revenue of dependent_count

Gen... ● F ● M



Revenue by Educ

Gen... ● F ● M



Revenue by State

Gender ● F ● M

